

Credit Card Transaction Report

Revenue

55M

Total Interest

8M

Total Transaction

45M

Transaction
Count

656K

Card Type	Revenue	Total Transaction	Total Interest	Delinquency Rate %
Gold	2454072	2024078	373784	6.38%
Silver	5586332	4586746	812081	6.10%
Blue	46139398	36957875	6495888	6.07%
Platinum	1135608	953314	161629	5.97%
Total	55315410	44522013	7843382	6.07%

Gender

All

Qtr

All

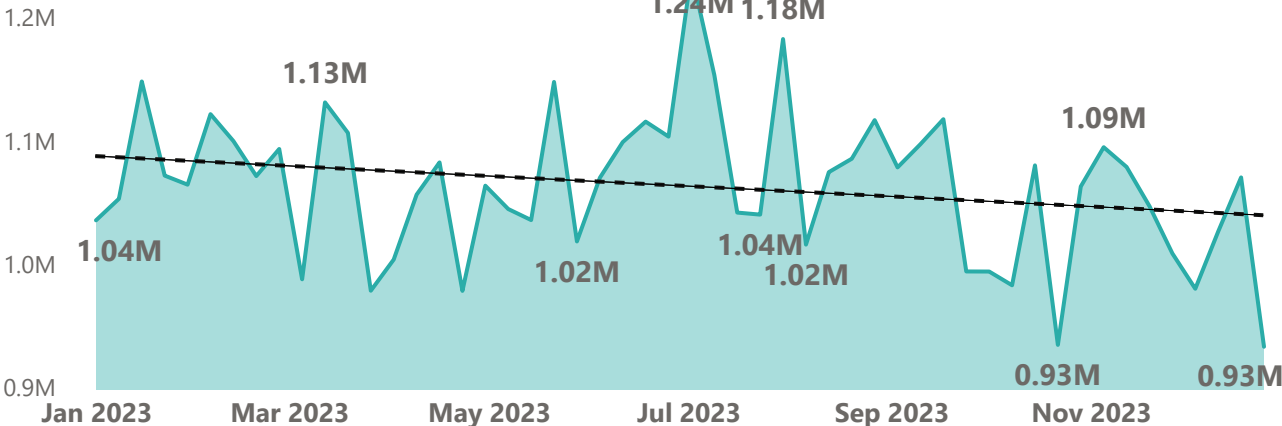
Week_Start_Date

All

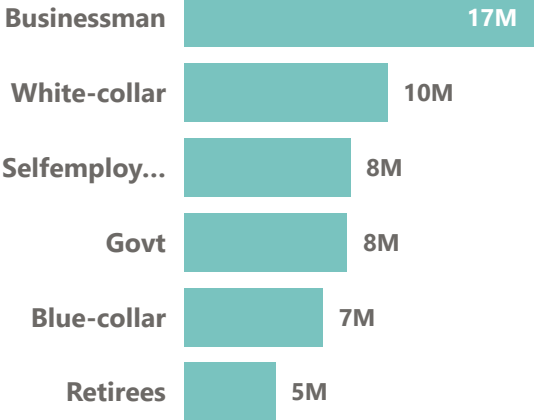
Use Chip

All

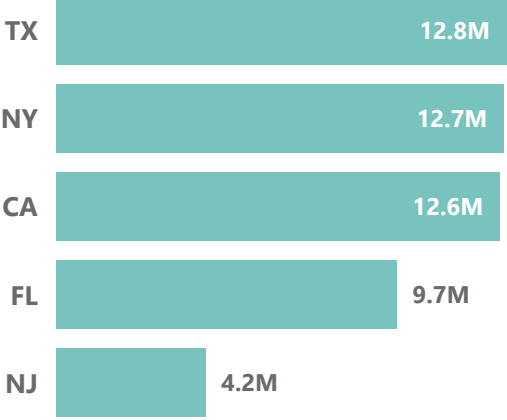
Weekly Revenue



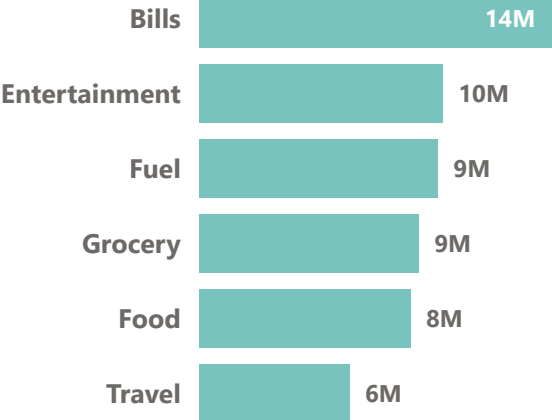
Revenue by Customer Job



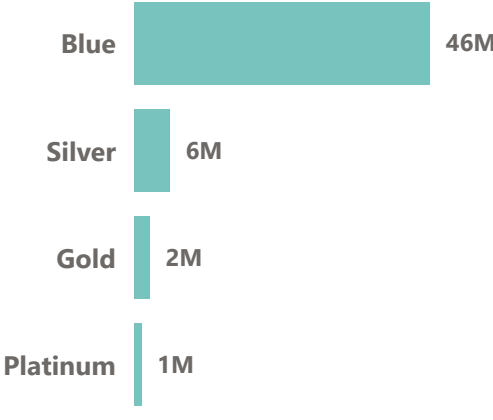
Revenue by Top State



Revenue by Expenditure Type



Revenue by Card Type



Credit Card Customer Report

Revenue

55M

Total Interest

8M

Total Transaction

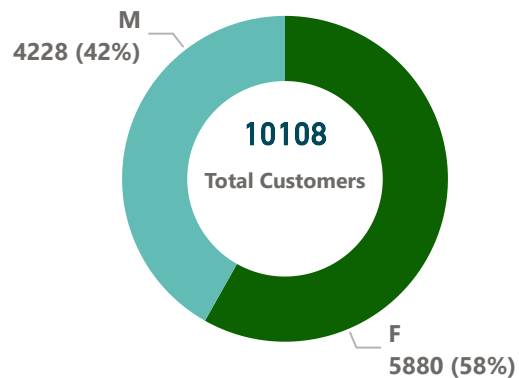
45M

CSS

3.19

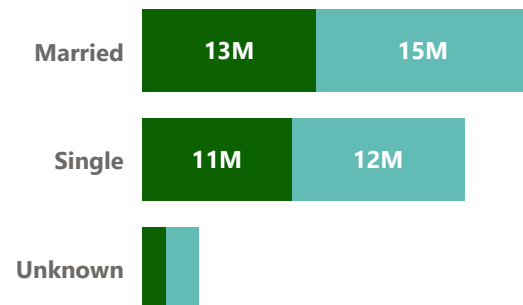
State Code	Customers	Revenue	Delinquency Rate %
TX	2394	12809301	6.02%
NY	2270	12733455	6.78%
CA	2468	12615274	5.88%
FL	1711	9690947	5.26%
NJ	716	4245442	6.28%
IL	58	364352	1.72%
Total	10108	55315410	6.07%

Customers by Gender



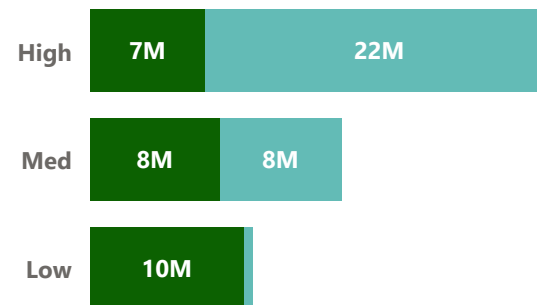
Revenue by Marital Status

Gender ● F ● M



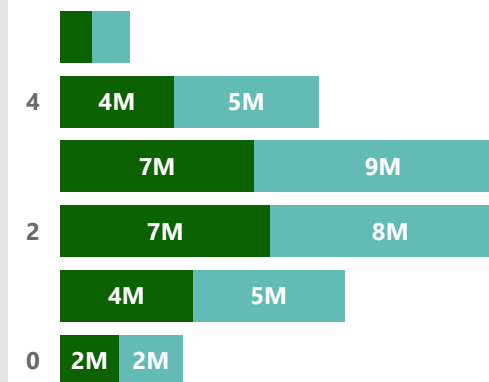
Revenue by Income Group

Gender ● F ● M



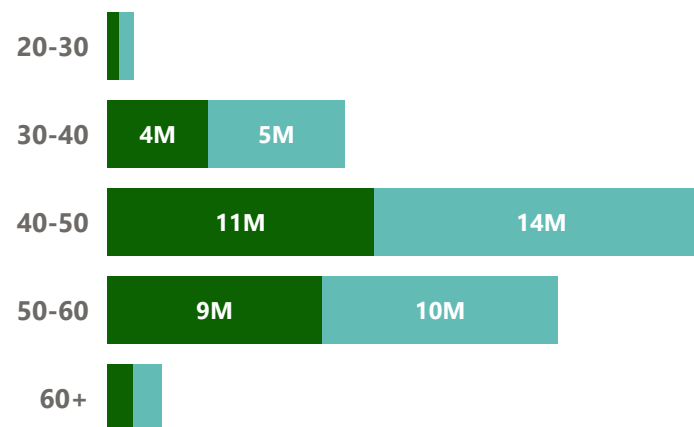
Revenue by Dependent

Gender ● F ● M



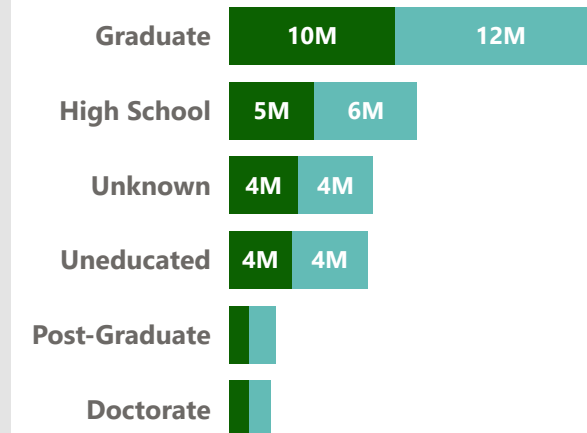
Revenue by Age Group

Gender ● F ● M



Revenue by Education

Gender ● F ● M



Week_Start_Date

All

Use Chip

All

Gender

All

Marital_Status

All