

EV Sales by Maker

Maker All

Fiscal Year All

Vehicle Category All

EV Sold

2M

LY = 775K

Revenue

392bn

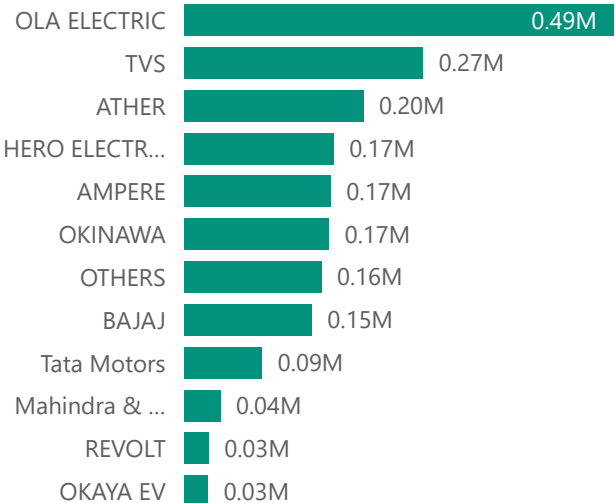
LY = 133bn

CAGR

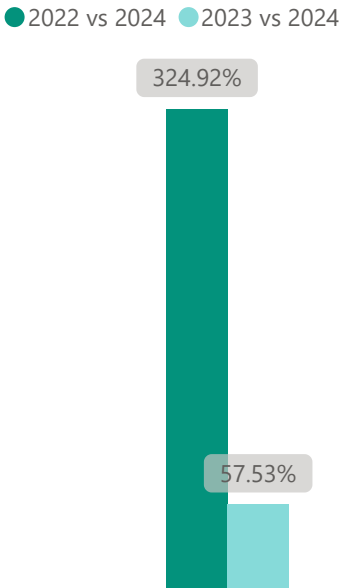
93.91%

maker	EV Sold	Revenue	CAGR
Tata Motors	88935	133.4bn	94.71%
Mahindra & Mahindra	41193	61.8bn	140.33%
OLA ELECTRIC	489473	41.6bn	373.22%
TVS	272575	23.2bn	330.80%
MG Motor	13753	20.6bn	131.53%
ATHER	204449	17.4bn	132.04%
Total	2066111	392.0bn	93.91%

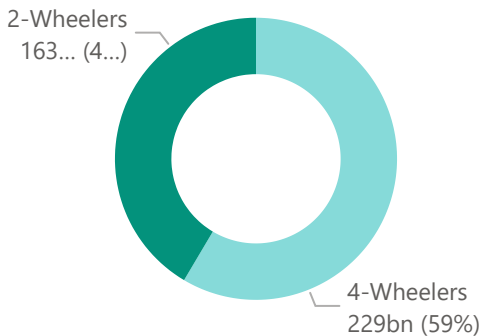
EV Sold by Maker



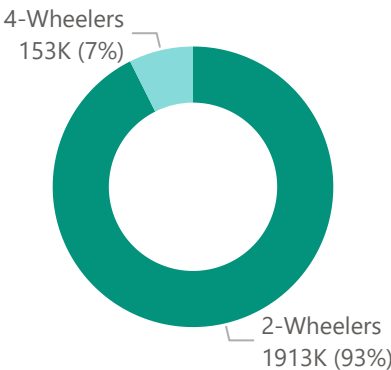
Revenue Growth %



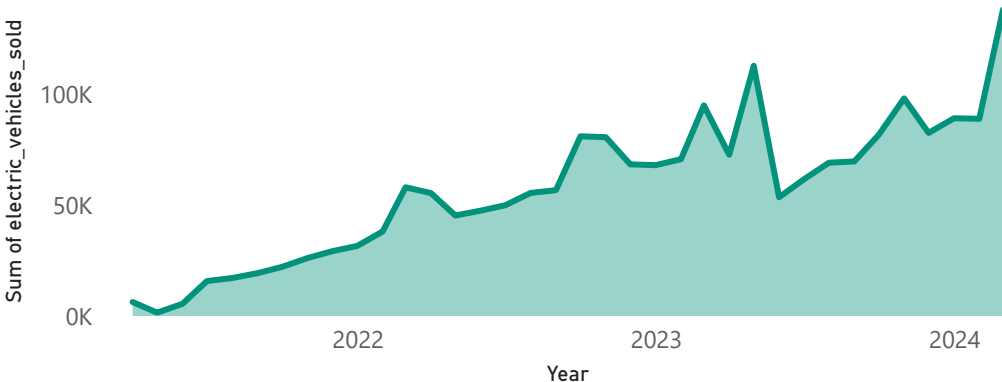
Revenue by Vehicle Category



EV Sold by Vehicle Category



EV Sold by Year and Month



EV Sales by State

State All

Fiscal Year All

Vehicle Category All

EV Sold

2M

LY = 775K

Total Vehicle Sold

57M

LY = 20M

Penetration Rate

3.61%

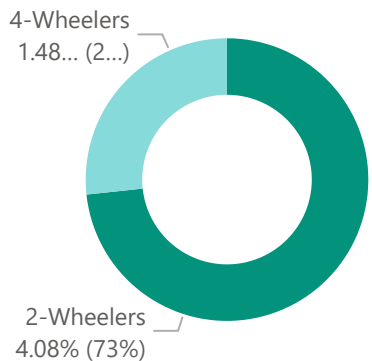
Projected Sales 2030

54.21M

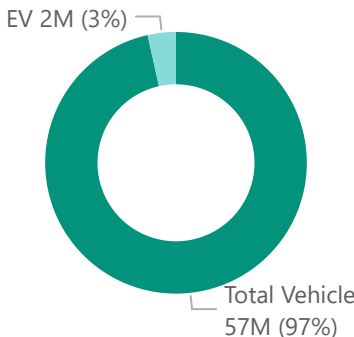
State	Penetration Rate	EV Sold	CAGR	Projected Sales 2030
Goa	9.84%	19684	146.45%	24,19,574
Karnataka	7.84%	312995	93.24%	83,83,406
Delhi	6.76%	107312	68.10%	10,54,259
Kerala	6.64%	137060	132.83%	1,17,79,401
Maharashtra	6.49%	396045	101.89%	1,33,51,146
Odisha	4.63%	78267	102.94%	27,32,814
Rajasthan	4.55%	150366	81.87%	24,04,794
Gujarat	4.40%	181389	116.33%	86,46,246
Tamil Nadu	4.30%	200062	59.95%	15,79,547
Chandigarh	4.04%	5279	164.58%	9,86,811
Chhattisgarh	4.03%	53804	150.89%	71,18,219
Puducherry	3.67%	5536	105.44%	2,32,936
Andhra Pradesh	3.39%	77422	54.35%	4,48,742
Uttarakhand	2.43%	15127	74.57%	1,79,348
Madhya Pradesh	2.26%	78979	133.67%	70,36,266
Total	3.61%	2066111	93.91%	5,42,09,894

CAGR = Compounded Annual Growth Rate

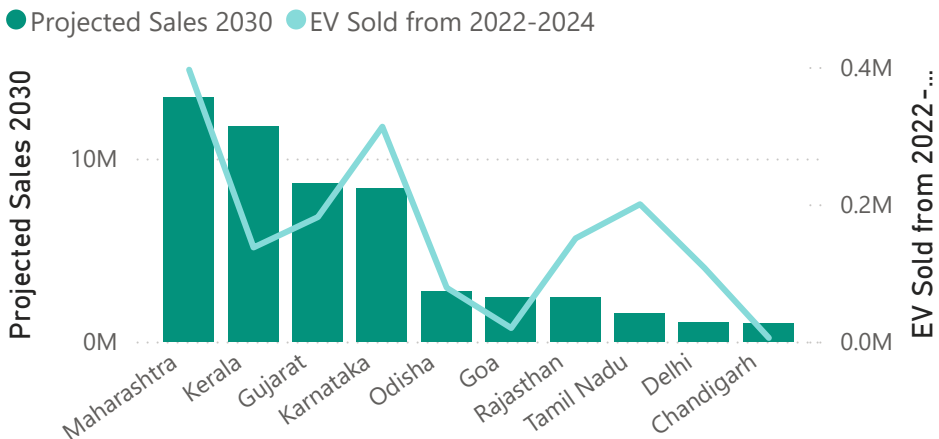
Penetration Rate by Vehicle Category



Total Vehicle Sold vs EV Sold



Projected Sales 2030 and EV Sold by Top 10 States by Penetration Rate



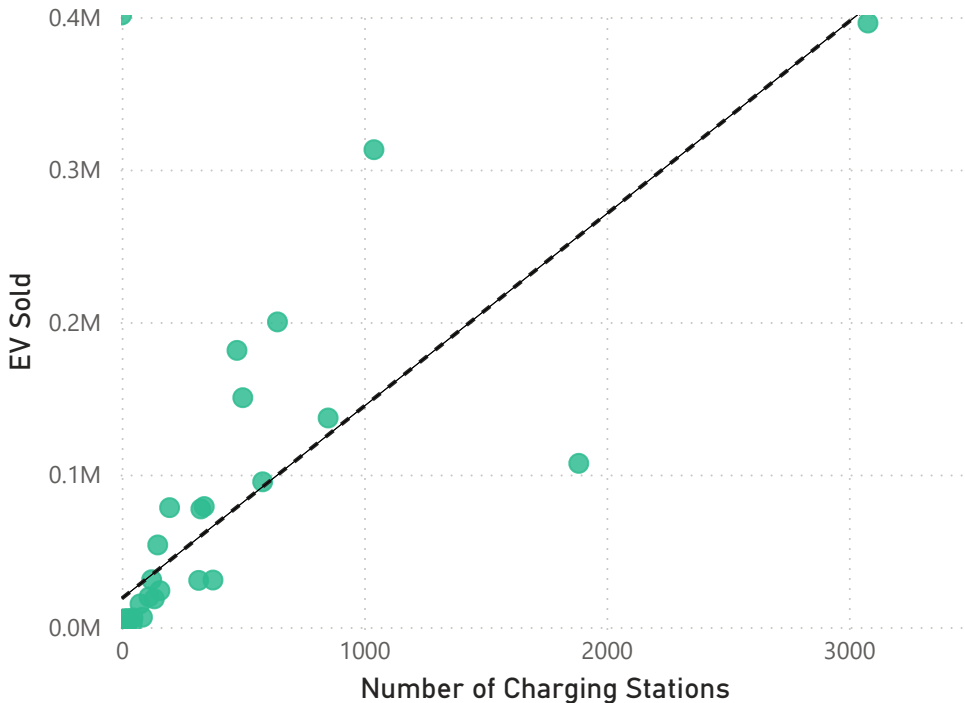
EV Sales by Maker

EV Sales by State

Charging Stations

Charging Stations

EV Sold by No. of Charging Stations



0.48
Correlation Coefficient

State	Penetration Rate	EV Sold	No. of Charging Station
Maharashtra	6.49%	396045	3079
Delhi	6.76%	107312	1886
Karnataka	7.84%	312995	1041
Kerala	6.64%	137060	852
Tamil Nadu	4.30%	200062	643
Uttar Pradesh	1.17%	95203	582
Rajasthan	4.55%	150366	500
Gujarat	4.40%	181389	476
Haryana	1.62%	30797	377
Madhya Pradesh	2.26%	78979	341
Andhra Pradesh	3.39%	77422	327
West Bengal	1.12%	30560	318
Odisha	4.63%	78267	198
Punjab	1.54%	23833	158
Chhattisgarh	4.03%	53804	149
Jharkhand	1.35%	18461	135
Bihar	1.02%	31019	124
Goa	9.84%	19684	113
Assam	0.46%	6418	86
Uttarakhand	2.43%	15127	76
Jammu and Kashmir	1.44%	5971	47