

Consolidated Test Report

Project: 1 • Run: 2 • Generated: 2025-10-24T14:12:23.161Z
Date Range: N/A — N/A

Quality Index: 0.33

Total Executions
3


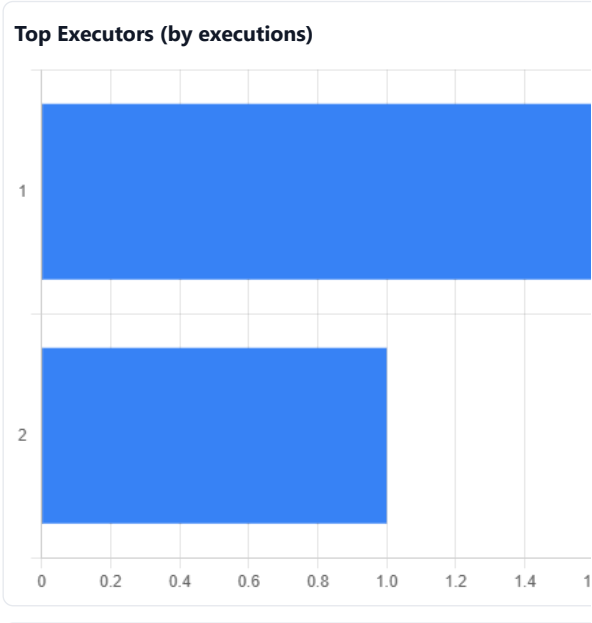
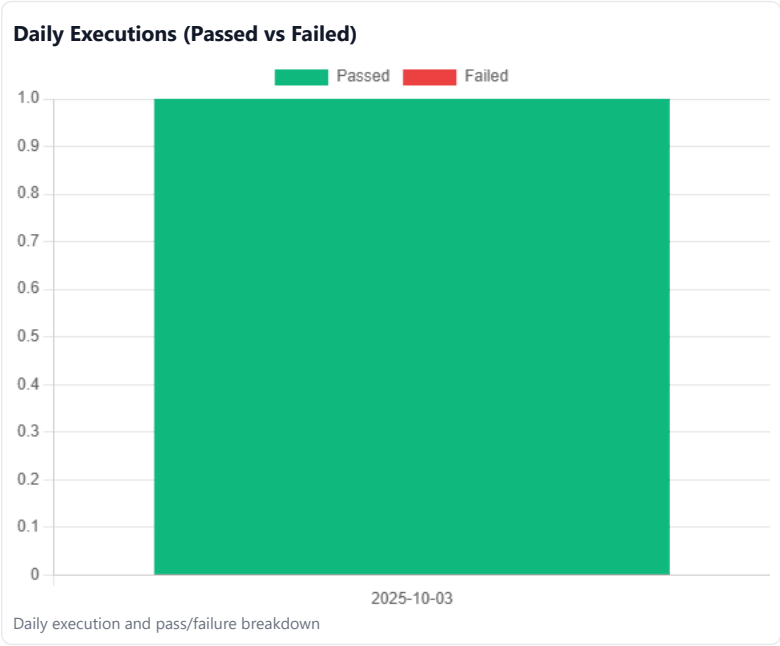
Distinct Testcases
1

Passed
1 (33.33%)

Failed
0 (0.00%)

Flaky Tests
1

Requirements Covered
1



Top Flaky Testcases

Testcase ID	Distinct Statuses
5	3

Top Failing Testcases (by fail rate)

Testcase ID	Executions	Failed	Fail %
5	3	0	0.00%

Aggregated Bugs (top 5)

Comma-separated bug ids aggregated from executions

1, 4, 5, 200, 500

Per-User Summary (top 50)

Executor	Total	Passed	Failed	Pass %
1	2	1	0	50.00%
2	1	0	0	0.00%

Environment Matrix (summary)

Env OS	Browser	Total	Passed	Failed	Pass %
chrome	UNKNOWN	3	1	0	33.33%