

Dear all trainees

Kindly use below share path to access training materials

\\pctr42\tatva\Training

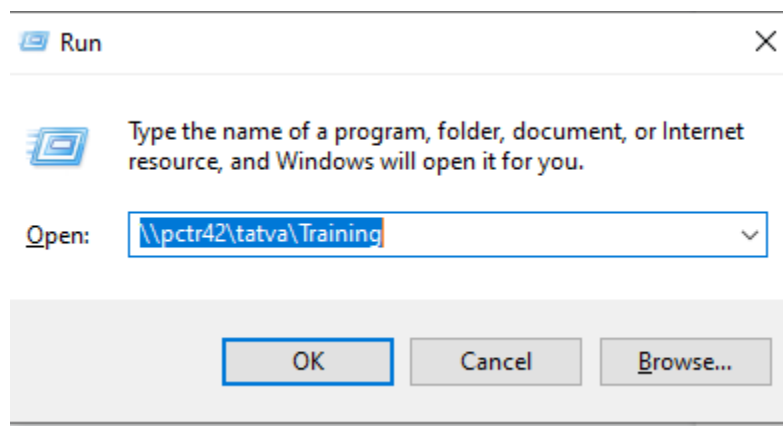
username : everyone

Password: blank

To open a shared path follow the below procedure.

Windows + R,

In Run type **\\pctr42\tatva\Training**

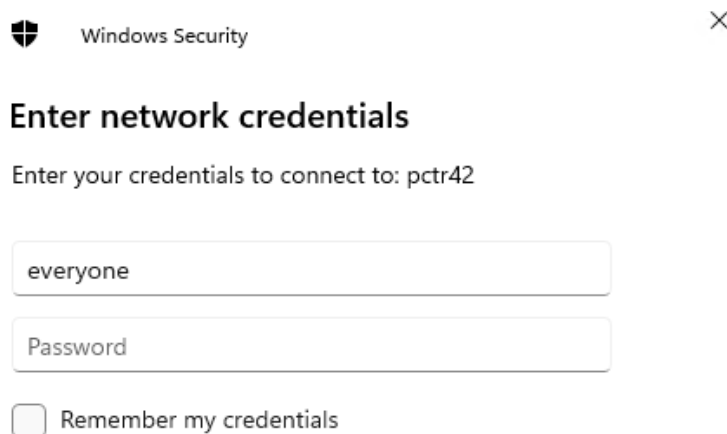


Credential window popup,

Username : everyone

Password : blank

Hit enter



Now you can access training material from here










> Network > pctr42 > tatva > Training >

▼

↺

🔍

S

Name	Date modified	Type	Size
 Ci-Platform-Design-jpg	24-01-2023 09:55	File folder	
 Ci-Platform-Design-PSD	24-01-2023 09:55	File folder	
 Web Fundamentals	24-01-2023 09:55	File folder	
 CI Platform Assets	24-01-2023 09:54	Compressed (zipp...	9,901 KB
 CI-SRS-Final-23	24-01-2023 09:34	Microsoft Word D...	7,383 KB
 HTML-Assignemnt-Assets	24-01-2023 09:54	Compressed (zipp...	419 KB
 HTML-Assignment	24-01-2023 09:54	Microsoft Edge P...	49 KB
 SQL Assignments-23	24-01-2023 09:54	Microsoft Edge P...	59 KB
 SRS-CI_Platform-SRS-Meeting	24-01-2023 09:39	MP4 File	2,60,715 KB

Now you can copy required files to your local computer and close the window.

Note: Do not open files or videos directly from a shared folder.