

PIZZA SALES REPORT

(Jan/2015 - Dec/2015)

Pizza Category

All

1/1/2015

12/31/2015

Home

Best/Worst

BUSIEST DAY AND TIMES

DAYS

Orders are **highest** on weekends, Friday/Saturday evenings.

MONTHS

There are **maximum** orders from the month of July and January.

SALES PERFORMANCE

CATEGORY

Classic Category contributes to the **maximum** sales and total orders.

SIZE

Large Size pizza contributes to the **maximum** sales.



817.86K

Total Revenue



38.31

Avg Order Value



49574

Total Pizzas Sold



21350

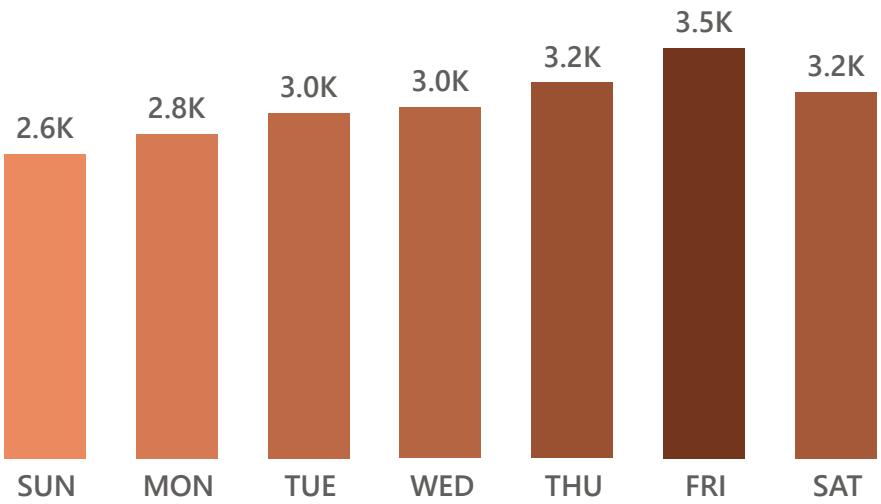
Total Orders



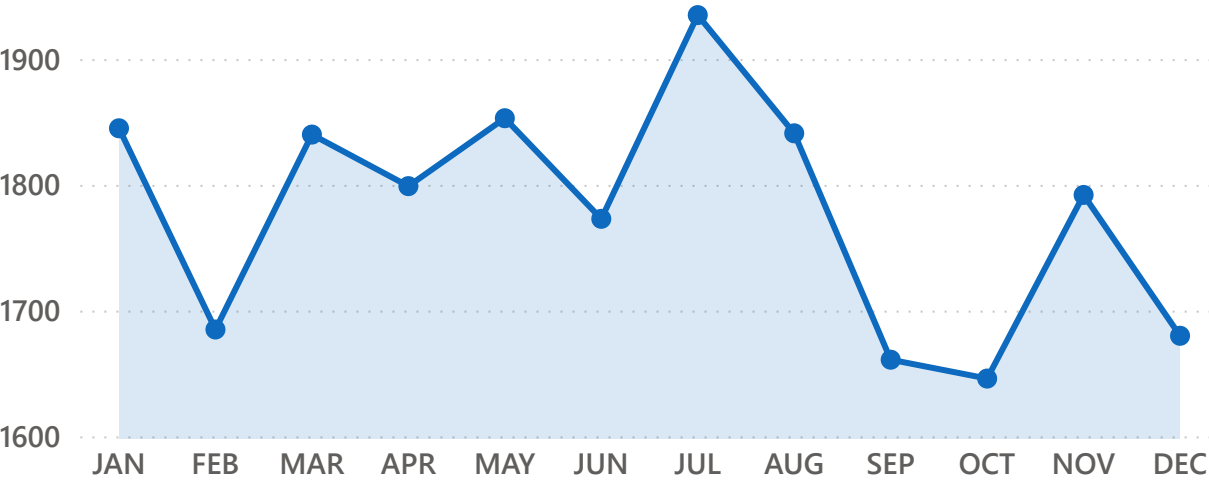
2.32

Avg Pizzas Per Order

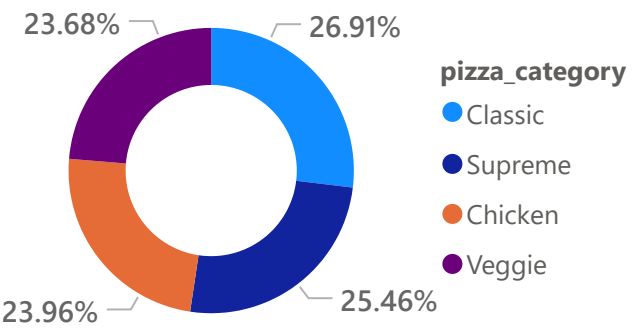
Daily Trend for Total Orders



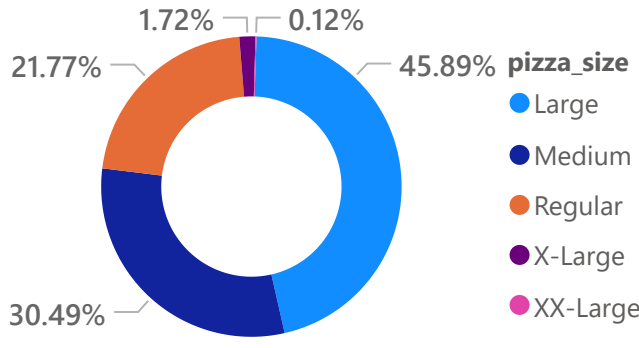
Monthly Trend for Total Orders



% of Sales by Pizza Category



% of Sales by Pizza Size



Total Pizzas Sold by Pizza Category

