

SALES ANALYSIS OF MEGA MERCHANDISE

Mega Merchandise DashBoard
by Usume Turker

SALES

Total

2.17M

Furniture

0.62M

Office Supplies

0.67M

Technology

0.87M

Central

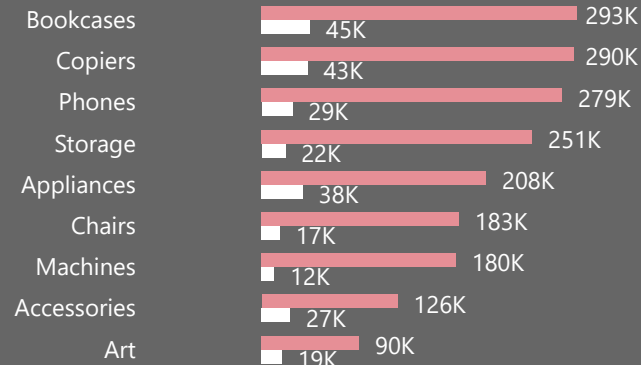
East

South

West

Sales and Profit by Category

● Sum of Sales ● Sum of Profit



0.0M 0.2M

Most Profitable Product

Nokia Smart
Phone, Full Size

Least Profitable Product

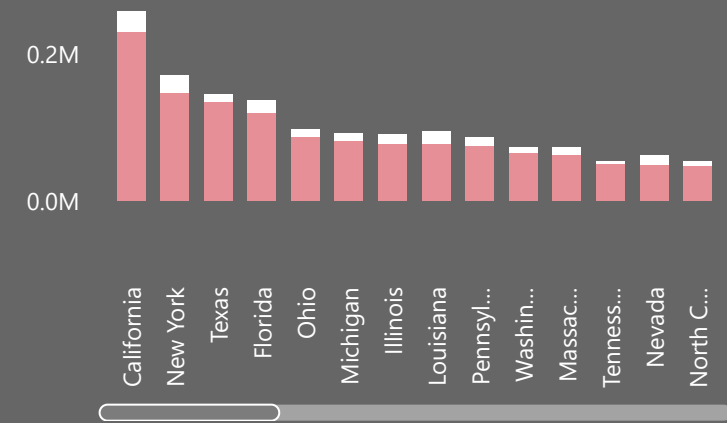
Hoover Stove,
White

1/1/2011

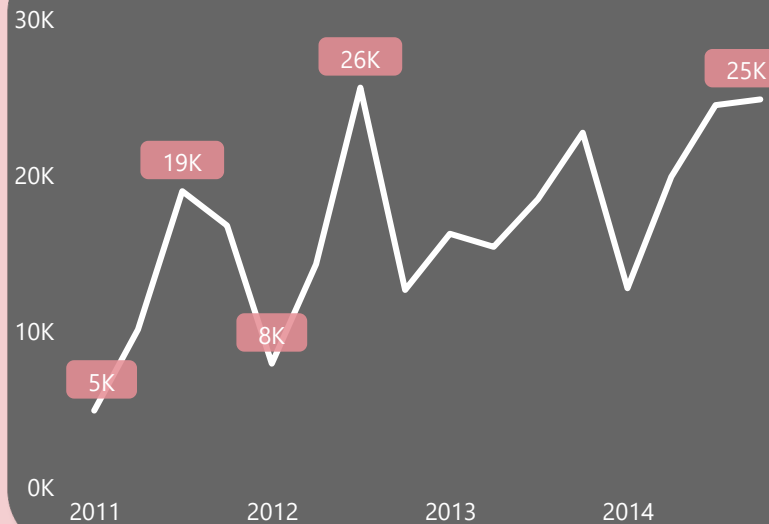
12/31/2014

Sales and Profit by State

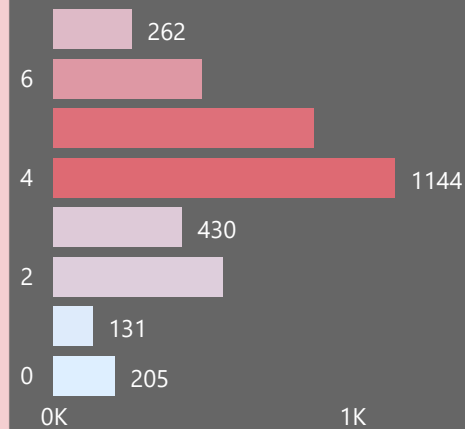
● Sum of Sales ● Sum of Profit



Profit by Year



Count of Order by ShippingTime(Day)



Sum of Sales by Region

