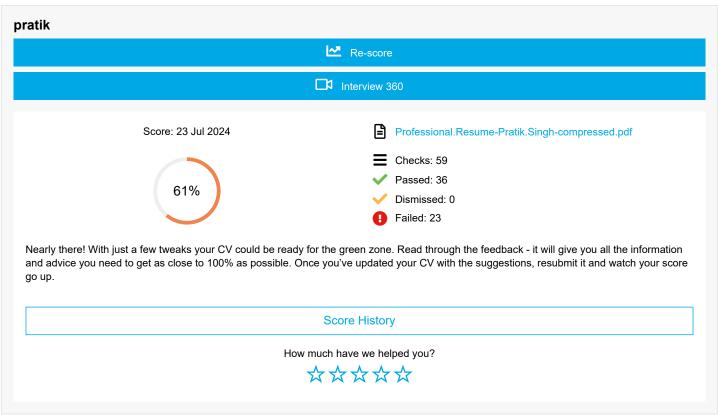
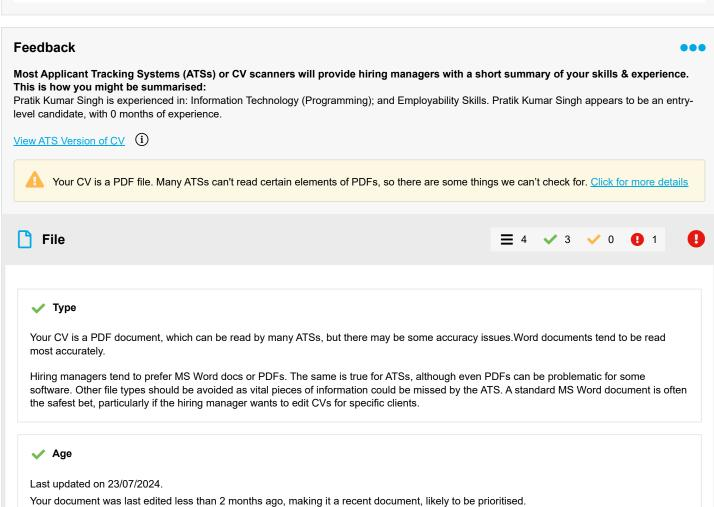

23/07/2024, 12:13 MyMQ Career Zone





The more recently your CV was modified the more likely it is to be considered. Older documents are often deprioritised. So, make a small edit to your document or simply save it with a new file name before you submit it. Hiring managers like to see a more recent CV too, so it's a good

thing to do for humans and machines.



We found your name, Pratik Kumar Singh, in your file name: Professional.Resume-Pratik.Singh-compressed. Good job! However, your file name exceeds the recommended limit of 24 characters.

Something not right?

Don't make your file name too long. Some ATSs only show the first 24 letters of a file name. For the humans: do include your full name in the file name and possibly the role title, but don't include version numbers or dates. The hiring manager will assume they are receiving your most up to date version.



File size is 99KB.

Your file size is less than 1MB. All good.


An acceptable CV file size is 20KB-1MB. If you include graphics or photos (which you shouldn't because an ATS can't read them) this may mean the document exceeds the file size limit of the ATS. Even if you're not going via an ATS, no human wants to be downloading a massive file, particularly if they are reviewing it on their mobile. So check it and keep it small.

Advice







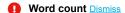


We can't read your CV accurately for this check because it's a PDF document. Please dismiss this check if you don't think there's a problem.

file?

Something not right?

Best practice is to keep your CV to a maximum of two A4 pages. However, some recruiters and employers now prefer a one-page CV and if you don't have much experience, that may be a more appropriate choice. Three pages is really only appropriate for academic or medical CVs and should generally be avoided.



There are 232 words in your CV.

The wordcount of your CV is lower than the best practice minimum of 350 words.

Something not right?

The word count of your CV will depend to some extent on your experience, but around 400 words per page is a good guide, with a minimum of 350 for one page to ensure you're providing enough information. Be aware of repetition and including things not relevant to the potential employer, and say what you need to say whilst keeping your phrasing concise.



Number of font sizes found throughout your CV: 7

You've used more than 4 different font sizes. That's too much.

Something not right?

Lots of different font types and sizes can make your document look messy and unprofessional. Use one font type and only use a bigger font size for headings.

Font colour Dismiss

We can't read your CV accurately for this check because it's a PDF document. Please dismiss this check if you don't think there's a problem.

Something not right?

Too much variation in font colour on a CV can make it look messy and unprofessional and even difficult to read, depending on the colours chosen. Generally, the advice is to keep font colour conservative and consistent.

Whitespace Dismiss

We can't read your CV accurately for this check because it's a PDF document. Please dismiss this check if you don't think there's a problem.

Something not right?

The right balance between text and whitespace on a document is crucial. It makes content more legible, can draw attention to what's important and can increase comprehension by almost 20%. Not enough space can make your document feel cluttered and confusing; however, too much space can look like you don't have enough to say.

Manual formatting Dismiss

We can't read your CV accurately for this check because it's a PDF document. Please dismiss this check if you don't think there's a problem.

Something not right?

Using the spacebar or multiple tabs to create the layout you're after can cause lots of problems when it comes to a machine reading and rendering your CV. So don't hit the space bar or tab key multiple times to create an indent or a new line; hit the tab key once, use the return key or type 'tab' into MS Word's search and use the 'Insert alignment tab' function.

Advice













Sections

You should have at least 3 identifiable sections. We've found 4 sections in your CV. That's great.



Skills

Project

Achievements

Make your document easy for humans and machines to process by structuring your CV into sections. Use standard section headings and include them in a standard order. Standard headings include 'Personal Profile', 'Education', 'Work Experience', 'Key Skills', 'Interests' and 'References'.

Key sections Dismiss

It looks like the work experience section is missing. If we've missed it other ATSs may miss it too. Try using a more standard term, such as 'Work Experience' or 'Work History'.

Something not right?

Education and work experience and are the two sections hiring managers will expect to see on your CV. Not including either one of them may mean your CV is rejected at the first stage. Make sure both sections have standard headings, such as 'Education' and 'Work Experience' or 'Work History', so CV scanners can find them easily.

Contact details

Good news! We found contact information and it was at the top of your CV.

Always include a contact details section at the top of your CV. Otherwise, how will the hiring manager or recruiter invite you to the next stage of the process? Don't include contact information elsewhere in your CV, it may confuse the ATS and potentially be missed by the person viewing your CV.

Section content

All your sections appear to have content.

All section headers should have related content beneath them i.e. there shouldn't be just headers in your document. If the detail does exist beneath your section header, but an ATS can't find it, it may be due to the layout or formatting in your CV. Save your CV as a text document and see if you can spot the problem.

Section layout

Your sections all seem to have the header on a separate line above the content.

Put your section headers above the content for that section and not on the same line as the content. It's visually clearer and more appealing and also ensures the machines will find your sections with ease too.

Repeated sections

We didn't find any duplicate sections in your CV.

Generally you should only have one version of each section as multiple versions can confuse both humans and machines. However, it may make things clearer for some applications to have more than one section when it comes to skills and work experience, for example.



Section dominance <u>Dismiss</u>

Section dominance is calculated by comparing the quantity of content in the work experience and education sections to the content in other sections. We couldn't find a work experience section, so we couldn't calculate this check. Are you using a standard heading for this section?

Something not right?

The quantity of content in each of your sections will help a machine and a hiring manager identify what type of CV you are presenting: i.e. work experience, education or skills-focussed. However, if you haven't set your sections out clearly with easily recognisable headers, such as 'Education', 'Work Experience' and 'Key Skills', the ATS may group sections together and wrongly assume you've placed more importance on some sections than you meant to.

Advice









GG Content











Contact Information



Name

It looks like your full name on your CV is Pratik Kumar Singh.

By the way, this name is different from the name we have in your MyMQ Career Zone account, which is Sanjay Kanakkot Viswanathan.

Always include a first name and last name on your CV, unless you're a very famous popstar!

Phone & email

It looks like your email address is pratikkumars623@gmail.com. It looks like your phone number is +91 7596986346.

There's no point in sending out an amazing CV if the person reading it can't easily contact you as soon as they decide they want you for an interview. So make sure you include your phone number and a professional email address.



Postal address

We couldn't find a postal address for you in your CV. That's fine. You don't need to include one if you don't want to.

Including your address can be helpful if you're uploading your CV to a job board as the site may suggest job openings near where you live. It can also be useful to hiring managers, who can judge how easy your commute would be. However, if the commute looks too onerous that may affect your chances. So, only include your address information if it works for you.



LinkedIn Dismiss

We couldn't find a URL for your LinkedIn profile



Having a LinkedIn profile is almost a prerequisite today for professionals or aspiring professionals. Linking to it on your CV turns your CV into an interactive document and shows that you're comfortable with digital/online/tech and that you understand the importance of personal branding. But make sure your profile is complete and presents a strong, favourable picture of you.

Other social media links

We couldn't find links to the other most common social media platforms.

Social media links besides LinkedIn can bring depth and colour to your CV whilst also showing that you're good with tech and (hopefully) personal branding. But some profiles are more beneficial to your job application than others, so check your profiles carefully and make sure they're appropriate, and portraying the image you want a hiring manager to see.

Multiple occurrences

It looks like there are no multiple occurrences of your contact information. Good job!

If a hiring manager likes your CV, you don't want there to be any confusion about how they contact you. So make sure you've only included one address, one phone number and one email address at the top of your CV.

Exclusions

We couldn't find any personal information that should be excluded. That's good.

There are certain personal details you should leave out of your CV because you may be opening yourself up to discrimination or potential identity theft. So exclude, for example, your age, proof of ID reference numbers, marital status and date of birth.

Education

Section

We found your education section!

If you are early on in your career, potential employers will be interested in your education, particularly your most recent educational achievement. It gives them a sense of what you've learned and the skills you've acquired that could be useful when you start working for them. Even if you're experienced, your latest qualification should be included, so always make sure you create a section specifically about your education.

Education dates

All your education records have dates. Very good!

Including dates on your education means humans and ATSs alike can easily pick out your most recent qualification, which will usually be the most important to a potential employer.

Record order

Your education history appears to be presented in reverse chronological order based on the dates we found. That's great! We think this is your latest education record:

Institution: Heritage Institute of Technology Course: Bachelors of Technology in CSE - CSE(Data Science **Dates:** From 2022 to 2026

If we've got this wrong, please check your dates, layout and formatting.

Always list your education in reverse chronological order to make it easy for the hiring manager to see your most recent (and relevant) qualification.

Record details

Your most recent educational record seems to contain all the required information. Nice work!

Institution: Heritage Institute of Technology

Course: Bachelors of Technology in CSE - CSE(Data Science

Dates: From 2022 to 2026

Grade: 7.91

For the most recent record in your education history, potential employers will expect to see relevant dates, the name of the institution, the name(s) of the course(s) and level(s) taken and, if relevant, the grade(s) you achieved. For the rest of your education, although dates, institution and level will usually be expected, grades can be summarised.

Skills in education records Dismiss

We couldn't find any common technical or workplace skills in your most recent education record.

Institution: Heritage Institute of Technology

Course: Bachelors of Technology in CSE - CSE(Data Science

Something not right?

If you picked up skills, completed modules or undertook certain projects during your time in education, particularly in your most recent qualification, that are relevant to the job, it's worth including them in your education section.

Work Experience

Section <u>Dismiss</u>

We couldn't find a work experience section in your CV! If you did include one, check you are using a standard heading, such as 'Work Experience' or 'Work History'.

Something not right?

Along with your education section, your work experience is the most important section on your CV, so you should always include it. It's important to create a separate section so the hiring manager and the ATS can find it easily.

Number of jobs

No work experience section found.

Quality and relevance of work experience is more important than quantity, but having a critical mass of experience generally means more skills and that can boost your chances of getting to interview. Include part time jobs and volunteering experience and even roles you've taken on in your hobbies. List each job with its own dates, company and your job title.

Job titles Dismiss

No work experience section found.

Something not right?


Job titles convey the responsibilities and the level of the job you were/are doing and they help hiring managers to see how you've progressed in your career. Accurate job titles are essential; so include them and don't make them up yourself.

Company name <u>Dismiss</u>

No work experience section found.

Something not right?

Employer names in your work experience are important to hiring managers: they need to know who to go to for a reference for a start, but it also gives them crucial insight into the type and potential complexity of work you've been doing as well as the workplace cultures you've experienced.



No work experience section found.



Just like your education, hiring managers are always more interested in your most recent experience. So, make it easy for them to find it by listing your experience in reverse chronological order.

Multiple current jobs <u>Dismiss</u>

No work experience section found.

Something not right?

You shouldn't have more than one current job with the same employer. If that's what we've found, you may have made a mistake with your dates or perhaps your formatting has meant we've misread your CV. But if we've misread it, so will other online application systems and ATSs.

Skills in work experience Dismiss

No work experience section found.

Something not right?

Think about the skills you've developed in the work experience you've had and match them to the transferable and/or technical skills required in job descriptions for the types of roles you're applying for. To provide evidence of your abilities, your achievements in this section should include any actions you took, using those skills, that produced a measurable benefit.

Personal Profile

Section <u>Dismiss</u>

It looks like you haven't included a personal profile. We may have missed it, though, for the following reasons:

- no section header or header is on the same line as the content
- unrecognised section title: try changing it to "Personal Profile", "Personal Statement" or "Summary"
- statement is less than 150 characters

Dismiss this check if we've got this wrong or you don't want to include a personal profile.

Something not right?

A personal profile is not a compulsory element of your CV, but it can be a very useful one. It's a way of grabbing the attention of busy hiring managers, giving them a short summary of the most important things you want them to know about you and encouraging them to read the rest of your CV. Include a header to ensure it's always found by the ATS.



No personal profile section found.

Something not right?

Personal profiles are usually 4-6 lines or 50-80 words. They need to be long enough to convey useful information but not so long that a hiring manager can't absorb most of the information with a quick scan.

23/07/2024, 12:13 MyMQ Career Zone

Hobbies & Interests



Interests

We couldn't find any information about your hobbies or interests. If we've missed it, try including the words 'Hobbies' or 'Interests' in the section

The interests and hobbies section isn't compulsory, but your CV is as much about your personality as it is about your skills and experience, and this section is a great opportunity to give the hiring manager a glimpse into the person behind the CV. However, you should only include interests that are actually interesting!

References



Section

It looks like you haven't included a references section.

This section is optional in a CV. A potential employer will check your references when they're close to making you an offer. If you haven't included a references section, they'll assume you'll make your references available when they request them.



Personal details

It looks like you haven't included personal/contact details for your references.

No references section found.

Including the names and contact details of a few of your references along with their role can be helpful, but it's not necessary. If you do include details, make sure you check it's ok to do so with the reference first. 'References available on request' is ok, but it can sometimes be considered a waste of valuable CV space.

Advice





Writing effective achievements



Social media links to include in your CV or resume



Work experience on your CV



References on your CV













Section

We found a separate skills section in your CV.

A separate skills section is a great way of highlighting the most relevant skills to someone who may only spend a few seconds on your CV the first time they look at it. But it's also important to include your skills in your work experience as the machines will use that section to calculate how much experience you have with a particular skill.



We have found skills in the following sections:

Achievements (1) Skills (15)

Projects (6)

If you have included skills in sections in addition to the above, please check you are using standard headings for those sections.

It's a good idea to weave your skills repeatedly throughout your CV, as they're frequently the keywords hiring managers will use to filter CVs. However, do make sure you include skills in your work experience section so that the ATS can figure out how much experience you've got with a skill and the hiring manager can see where you developed it.

Range of skills

We found 39 unique skills in your CV. Here's a list of them and how they might be categorised:

Information Technology: API, C/C++, Front-end, GIT, Html, Javascript, Python, Database Modeling, Sqlite, CSS, WEB Based, User Interface, Authentication, Bootstrap, Data Science

Employability Skills: Leadership, Management, Offering Support, Participation, Teamworking, Communicating, Networking, Presenting, Adaptability, Responsiveness, Design Skills, Being Conscientious

Knowledge Areas: Personnel And Human Resources, Engineering And Technology, Building And Construction, Communications And Media

Healthcare Non-physician Non-nurse: Healthcare, Public Health

User Experience: Integrator, Front END, Front END Design

Show All

Hiring managers and ATSs will scan your CV for the skills they consider a priority, so peppering them throughout your document is crucial. However, it's important to use standard language or match job description language to describe your skills, so that the humans and the machines recognise them. And don't display your skills in tables or images - they won't be found.

Skill dominance

Based on the skills we've found, here's how your skills and the dominance of your skills might be interpreted by a hiring manager:



Q Enlarge

The more times you mention a particular skill, the more experience and strength in it a hiring manager will presume you have. Likewise, an ATS will look at the dominance of particular skills in your CV and include those in the summary back to the hiring manager as your strongest skills. So think carefully about the skills you want to draw attention to.

23/07/2024, 12:13 MyMQ Career Zone



We've extrapolated 6 of the most commonly required employability skills from your CV. You might find the following helpful in highlighting and evidencing these core skills in your CV and at interview:

Leadership & Management: Leadership, Management Teamworking & Collaboration: Offering Support, Participation, Teamworking

Communication & Interpersonal Skills: Communicating, Networking, Presenting

Adaptability & Flexibility: Adaptability, Responsiveness

Creativity & Innovation: Design Skills

Show All

There are certain skills that are almost universally requested in a job description, such as communication, teamwork, leadership, organisation, and problem-solving skills etc. These are key transferable skills and should feature throughout your document. Click here to find out more about the 10 core employability skills employers look for.

Knowledge areas

We've extrapolated 4 of the most commonly required knowledge areas from your CV. You might find the following helpful in highlighting and evidencing these core skills in your CV and at interview:

Personnel And Human Resources

Engineering And Technology

Building And Construction

Communications And Media

Knowledge areas are the organised sets of principles or facts applying to general domains, such as Biology or Mathematics. Including these keywords in your CV communicates your level of experience to a potential employer, and strengthens the recognition factor for the skills you have learned in those subjects.

Advice



Adding key skills to your CV



Workplace skills explained



Showcasing your transferable skills on your CV



The best ways to determine your strengths



= 10 **\(\sqrt{}** 6 **\(\sqrt{} \)** 0





18 spelling mistakes found:

bevaluable

CodeClub

FastAPI

Github

HackForge

Show all on my CV

Something not right?

Spelling mistakes are not good for two very good reasons: 1) for hiring managers they indicate poor attention to detail and a lack of care and respect with regard to the application and, 2) the machines may miss keywords that are misspelled, meaning you won't show up in searches. So spellcheck your document very carefully several times before you send it.



11 grammar issues found:



Show all on my CV

Something not right?

Like spelling, poor grammar or punctuation can indicate poor attention to detail and a lack of pride in your work, even laziness. Unfortunately, poor grammar may also imply to some people that you're lacking in other areas too. Machines may also misunderstand what you're trying to say and summarise and prioritise you negatively because of that. So check it.

Personal descriptors <u>Dismiss</u>

It looks like you haven't used many adjectives that match those in our 'Personal Descriptors List'. If the way you describe yourself in your CV could be more powerful, use the list for inspiration.

Something not right?

When you're writing your personal profile or about your achievements, you want to make it personal, vibrant and attention-grabbing. Varying the adjectives you use about yourself and the work you've done can transform your CV and the hiring manager's view of you. Use our Personal Descriptors List for inspiration.

Action words

It looks like you've used a good number of verbs from our 'Power Verbs' list to describe what you've done. Excellent! If there's much repetition in the list below, use our 'Power Verbs' for inspiration on synonyms.

Designed Developed (3) Handled (2) Helped Worked

It's easy to get repetitive in a CV, which makes it boring and uninspiring to read and may mean you miss out on some keywords a hiring manager is searching for. Also, a potential employer may subconsciously assume you have a lack of varied experience. So make good use of a thesaurus or our <u>Power Verbs List</u> and sprinkle interesting synonyms throughout your CV.

Most used words

The 5 words you've used most in your CV are:

'health' (2) 'portions' (2) 'Winner' (2) 'Rebase<01' (2) 'hackathon' (2)

Show all on my CV

Most of us have a tendency to fall back on the same vocabulary. Knowing what your favourite words are can you help you rethink your sentences to make them less repetitive.

Repeated phrases

We couldn't find any long, repeated phrases. That's good!

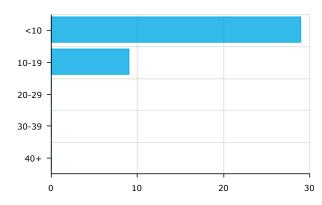
Repeated phrases in any document catch the reader's eye for the wrong reasons. In a CV, it can feel not only dull and robotic; but also like a 'cut and paste' job. Look out for longer repetitive phrases especially, as these are more obvious to the reader, and rework them.



Your average sentence length should be between 11 and 18 words. Yours is 6 words.

That suggests you've got a lot of short sentences. Try linking some together to help them flow.

Average Sentence Length



Varying your sentence length keeps the reader engaged. Too many long sentences can be complicated to follow; too many short sentences can feel jarring, impersonal and choppy. So try to keep your average sentence length between 11 and 18 words. Check your score and then rework your text if you need to.

Readability

0% glue words.

That's below the recommended limit of 40%. And no sticky sentences found either. Good job!

If it takes a reader a while to get to the point of your sentences, the chances are they're sticky! Sticky sentences are full of glue words such as "on, the, in, of, what, said, if, a, by, with, from, to, there". If your sentences contain more than 40% glue (or filler) words, try re-writing them to improve clarity and readability.

Consistency <u>Dismiss</u>

3 capitalisation inconsistencies found:

others (1) and Others (1)

management (1) and Management (1)

public (1) and Public (1)

Show all on my CV

If inconsistencies are only found due to sentence starts or titles, then please dismiss this check.

Something not right?

However you choose to capitalise the words in your CV, do it consistently. If you don't, your document can look unprofessional.

Time to read

The estimated time to read your CV is 57 sec.

You want your CV to have a varied vocabulary and be interesting to read but simple to digest. It should be possible to read your CV in around 2-3 minutes. If it's much longer than that, consider what you could strip out.

Advice



How to transform your CV with the language you use



Personal Descriptors
Generator



Power Verbs Generator