Software requirement specification (SRS) document template

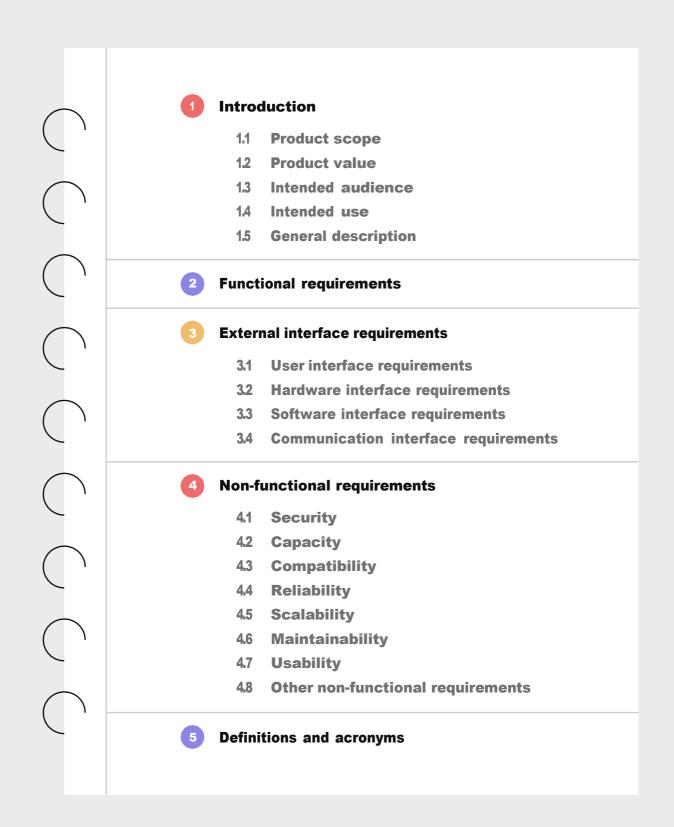
Projec	ct name: Group Project Milestone 2	
Date:	Date: 9/20/24	
Version: 1		
By:	Samuel Griffey, Chris Aldous, Elijah Rutherford, Sam Christmas	

Revision history			
Version	Author	Version description	Date completed
1.0	All	Console Prototype	9/20/24

Review history			
Approving party	Version approved	Signature	Date

Approval history	Approval history		
Reviewer	Version reviewed	Signature	Date









Introduction

Describe the purpose of the document.

The purpose of this document is to describe the high-level functionality and features of the UVSim application.

1.1 **Product scope** List the benefits, objectives, and goals of the product.

UVSim is a software simulator designed to help computer science students learn machine language and computer architecture through practical experience. It allows students to write, load, and execute BasicML programs in a controlled virtual environment. This simulator is aimed to help instructors provide an additional tool to aid in their students learning.

1.2 Product value Describe how the audience will find value in the product.

UVSim is a useful tool that allows educators to provide their students an opportunity to gain valuable experience developing with BasicML in a low-risk environment where they can experiment and gain a better understanding of computer architecture.

1.3 Intended audience	Write who the product is intended to serve
-----------------------	--

The intended audience for UVSim includes computer science students, educators and instructors, educational institutions, and self-learners.

1.4 Intended use Describe how will the intended audience	e use this product.
--	---------------------

UVSim is intended to serve as a supplemental resource for instructors, allowing their students to gain experience writing, loading, and executing BasicML programs in order to gain a better understanding of computer architecture.

1.5	General description	Give a summary of the functions the software would perform
		and the features to be included.

UVSim will be able to load existing files containing BasicML instructions. It will be able to execute BasicML instructions, perform operations such as Add, Subtract, Divide, and Multiply. It will provide branching controls that allow users to allow controlling the flow of executions based on the value in the accumulator. It will also include methods to manage memory.

UVSim will have features such as a user-friendly interface and error handling.





2 Functional requirements

List the design requirements, graphics requirements, operating system requirements, and constraints of the product.

The design requirements for the console version of UVSim are the ability to load and execute BasicML programs through operations such as Read, Load, and Store, which will allow users to input their programs and store them in memory. It will allow the use of arithmetic operators such as Add, Subtract, Divide, and Multiply. The program will also support the use of output control through the Write operator. It will support the use of control operators such as Branch, branchNeg, branchZero, and Halt to dictate the flow of execution.

The program displays an output to the screen that shows where words are stored in memory and which memory locations are open. In terms of graphics requirements, this console version of UVSim doesn't have an external interface so all inputs and outputs are handled in the terminal.

This version of UVSim is compatible with both macOS and windows operating systems.

The constraints of this version of UVSim is the simulated memory limit of 100 words. This was done to force users to carefully manage memory in order to gain valuable memory management experience.



External interface requirements

3.1	User interface	Describe the logic behind the interactions between
	requirements	the users and the software (screen layouts, style guides, etc).

3.2	Hardware interface	List the supported devices the software is intended
	requirements	to run on, the network requirements, and the communication
		protocols to be used.

3.3	Software interface requirements	Include the connections between your product and other software components, including frontend/backend
		framework, libraries, etc.

3.4	Communication	List any requirements for the communication programs
	interface requirements	your product will use, like emails or embedded forms.



O Non-functional requirements

4.1	Security	Include any privacy and data protection regulations that should be adhered to.
4.2	Capacity	Describe the current and future storage needs of your software.
4.3	Compatibility	List the minimum hardware requirements for your software.
4.4	Reliability	Calculate what the critical failure time of your product would be under normal usage.
4.5	Scalability	Calculate the highest workloads under which your software will still perform as expected.
4.6	Maintainability	Describe how continuous integration should be used to deploy features and bug fixes quickly.
4.7	Usability	Describe how easy it should be for end-users to use your software.
Our	goal is to provide a user-f	riendly experience for students learning BasicML using UVSim
4.8	Other	List any additional non-functional requirements.





5 Definitions and acronyms



Appendix

User Stories:

As a student, I want to write and execute BasicML programs so that I can become familiar with machine language and gain a better understanding of computer architecture. By using the BasicML simulator, I will develop my coding skills as well as be more prepared for exams.

As an educator, I want to analyze the BasicML programs submitted by my students so that I can assess their understanding of key concepts in computer architecture and provide useful and constructive feedback. This will help to make the understanding of this abstract subject easier to grasp and establish a good foundation of computer architecture knowledge.

Use Cases

The system is UVSim for all use cases

Use Case 1: Read Input from Keyboard

Primary Actor: Student

Scenario: During program execution, the program requests user input. The user enters the required data using the keyboard, and the system stores this data in the specified memory location.

Use Case 2: Write Output to Screen

Primary Actor: Student

Scenario: Upon completing the program execution, the user can request output to be displayed using the Write command. The system retrieves the specified memory content and presents it on the screen.

Use Case 3: Load a word into accumulator

Actor: Student

Scenario: The student will be able to successfully load a word from memory into the accumulator.

Use Case 4: Store a word from the accumulator into memory

Actor: Student

Scenario: The student will be able to store the contents of the accumulator into a memory location.



Use Case 5: Add

Primary Actor: Student

Scenario: The user writes a BasicML program that includes the add operator. This operator correctly adds the word in the accumulator to a word from memory and the results are stored in the accumulator.

Use Case 6: Subtract

Primary Actor: Student

Scenario: The user writes a BasicML program that includes the subtract operator. This operator correctly subtracts the word in the accumulator from a word in memory and the results are stored in the accumulator.

Use Case 7: Divide

Primary Actor: Student

Scenario: The user writes a BasicML program that includes the divide operator. This operator correctly divides the word in the accumulator by a word from memory and the results are stored in the accumulator.

Use Case 8: Multiply

Primary Actor: Student

Scenario: The user writes a BasicML program that includes the subtract operator. This operator correctly subtracts the value in the accumulator from a value stored in memory and the results are stored in the accumulator.

Use Case 9: Halt Program Execution

Primary Actor: Student

Scenario: While the program is running, the user chooses to halt execution. The system stops processing the program.

Use Case 10: Handle Invalid Instructions

Primary Actor: System

Scenario: The user runs a program that contains invalid BasicML instructions. The system detects the error, displays an appropriate error message, and halts execution.



Use Case 11: Load Instructions from Text File

Actor: Student

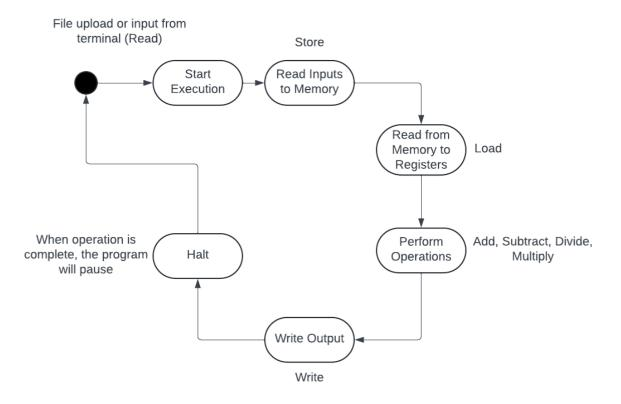
Scenario: The student selects a valid text file. The instructions from the file are successfully loaded into the memory registers, starting at the specified memory location.

Use Case 12: Execute Program

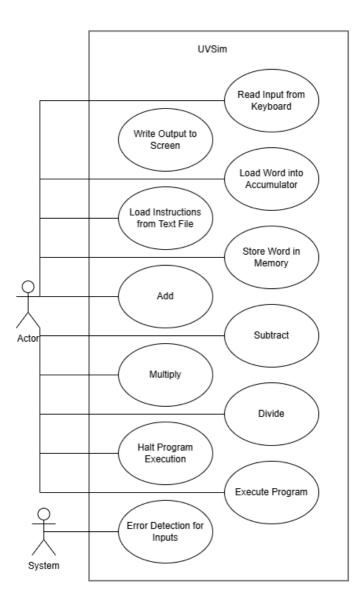
Primary Actor: Student

Scenario: The student executes the program they have loaded into UVSim using the user interface.

State Transition Diagram







Test Case Spreadsheet



Test cases:	Description:	Input:	Expected Out:	Pass or Fail
TestWritePos	Testing the write function with a Positive Number.	10		Pass
TestWriteNeg	Testing the write function with a Negative Number.	-10		Pass
TestAddPos	Testing the Add function with 2 positive numbers.	10 and 10	20	Pass
TestAddNegToPos	Testing the Add function with a positive number and a negative number.	10 and -10	0	Pass
TestSubPos	Testing the Subtract function with 2 positive numbers.	10 and 5	5	Pass
TestSubNegFromPos	Testing the Subtract function with a positive number and a negative number.	10 and -5	15	Pass
TestDividePos	Testing the Divide function with 2 positive numbers	10 and 5	2	Pass
TestDivideNegFromPos	Testing the Divide function with a positive number and a negative number.	10 and -5	-2	Pass
TestMultPos	Testing the Multiply function with 2 positive numbers	10 and 5	50	Pass
TestMultNeg	Testing the Multiply function with 2 Negative numbers	-5 and -4	20	Pass
TestBranch	Testing the Branch function to jump to another location in memory	Initial location = 3 Branch location = 25	location = 25	Pass
TestBranchNeg	Testing the BranchNeg function to jump to another location in memory if conditions are met	Initial location = 0 Branch location = 34 accumulator = -20	location = 34	Pass
TestBranchNeg2	Testing the BranchNeg function to not jump to another location in memory if conditions are not met.	Initial location = 0 Branch location = 34 accumulator = 17	location = 0	Pass
TestBranchZero	Testing the BranchZero function to jump to another location in memory if conditions are met	Initial location = 0 Branch location = 21 accumulator = 0	location = 21	Pass
TestHalt	Testing the Halt function to stop executing code and jump out of memory			Pass

