

Argentina Fuel Market Analysis

Exploring Fuel Price Fluctuations (2016-2023) in Argentine Peso (\$)

Company

All

Product Type

All

01-06-2016

29-10-2023



\$11.2M

Gross Price

\$327.1

Overall AVG Price

5

Product Type

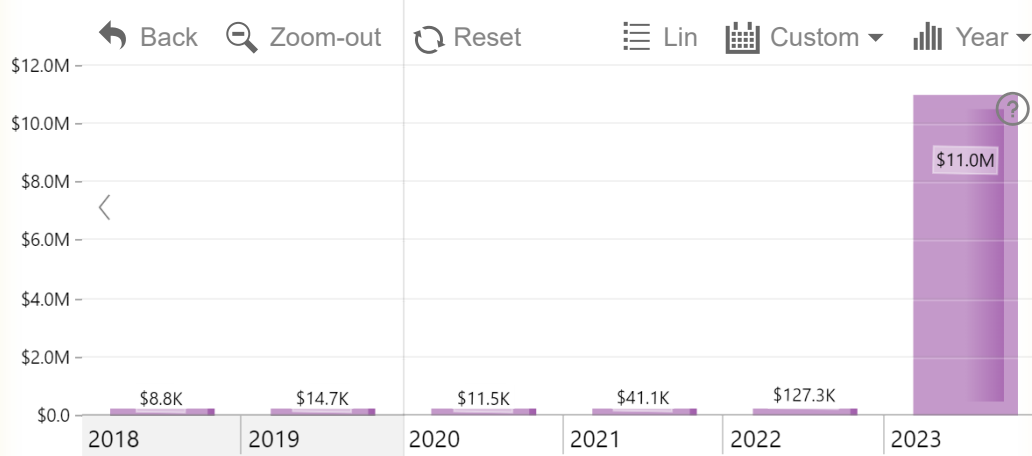
10

Total Companies

4309

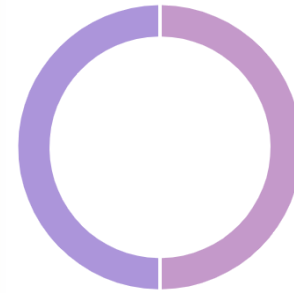
Total Sellers

Gross Price by Year & Month



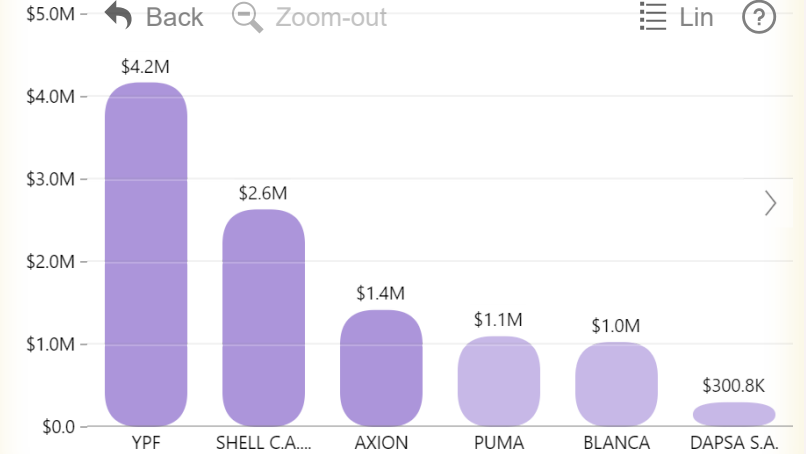
Is Shift Affect Gross Price & AVG?

Daytime 50.01%



Gross Price by Fuel Company

#Drill Down Through Product Type



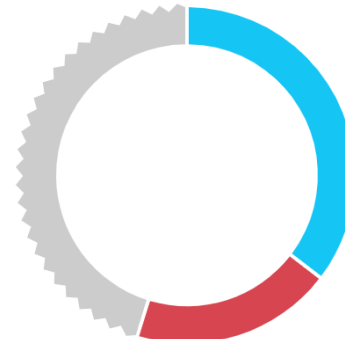
Top 10 City by gross Price

City	Avg Price	Gross Price
CORDOBA	\$339.1	\$474.1K
CAPITAL FEDERAL	\$285.4	\$417.8K
ROSARIO	\$325.3	\$237.5K
MAR DEL PLATA	\$351.5	\$175.8K
LA PLATA	\$300.2	\$141.7K
SALTA	\$323.1	\$102.8K
SAN MIGUEL DE TUCUMAN	\$292.2	\$95.9K
POSADAS	\$406.4	\$87.0K
CORRIENTES	\$350.9	\$85.6K
BAHIA BLANCA	\$326.1	\$85.4K
Total	\$321.0	\$1,903.5K

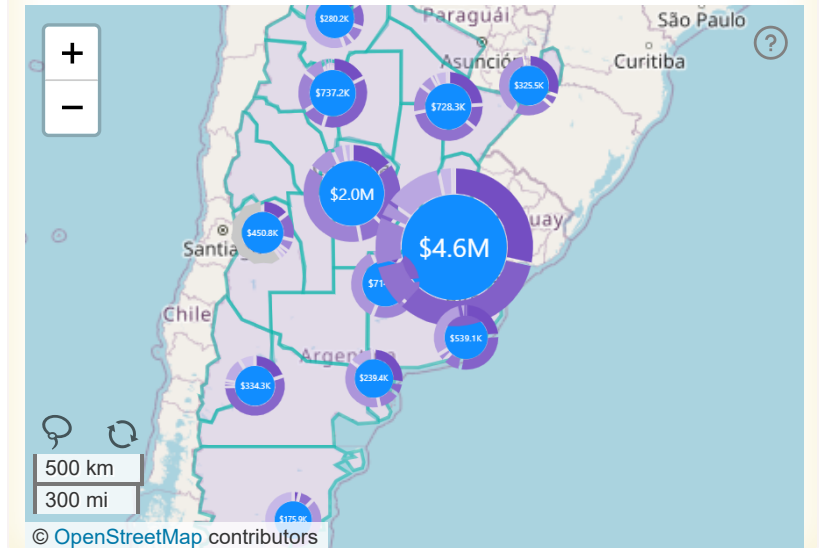
Fuel Company by Market Share

YPF 35.41% SHELL C.A.P.S.A. 19.35%

Back



Gross Price by Province(Location)





Exploring Fuel Price Trends in Argentina (2016-2023)

This project is part of the **FP20Analytics** challenge, focusing on analyzing fuel price trends in Argentina over recent years

This page is designed for stakeholder requests.

Request 1-5

Request 6-10

Request 11-14

Sponsored by-



FP20 Analytics March 2024 Challenge



\$11.18M

Gross Sales(Total Price)

Represents the sum total of prices across the entire dataset.



\$321.8

Overall AVG Price

This indicates the average price of fuel across all types and sellers throughout the entire dataset period.



5

Product Type

This metric reflects the number of distinct fuel types included in the dataset.



11

Total Company

This metric displays the number of companies providing fuel services.



4414

Total Sellers

"Total Sellers" refers to the number of fuel pump dealers or outlets selling