



CAR SALES DASHBOARD | HOME



All



02-01-2020

31-12-2021

Total Sales Amount

\$671.5M

Total Cars Sold

23.91K



Home

Details Analysis

Filters

Deale_Name

All

Body Style

All

Engine

All

Transmission

All

YTD Total Sales

\$371.2M

+\$70.8M

23.59%



MTD Total Sales : \$54.28M

YTD AvG Price

\$28.0K

-\$0.22K

-0.79%



MTD Total Sales : \$28.26K

YTD Cars Sold

#13.3K

+\$2.6K

24.57%



MTD Total Sales : 1.92K

Car Sales Weekly Trend

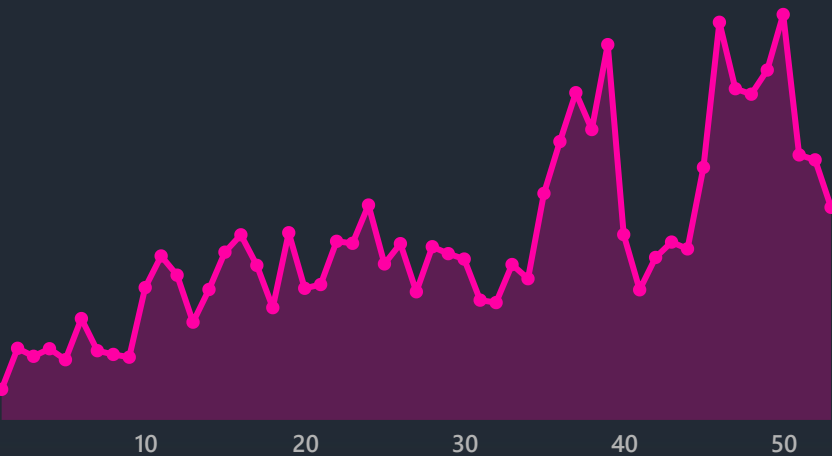
\$30M

\$20M

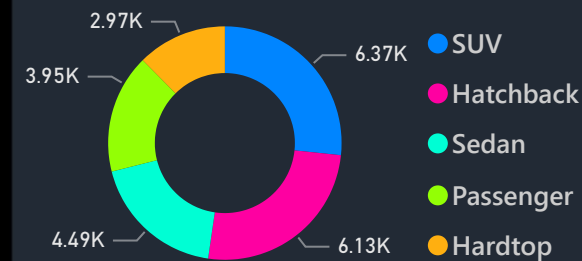
\$10M

\$0M

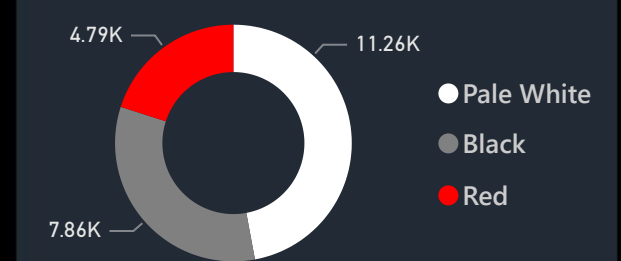
10



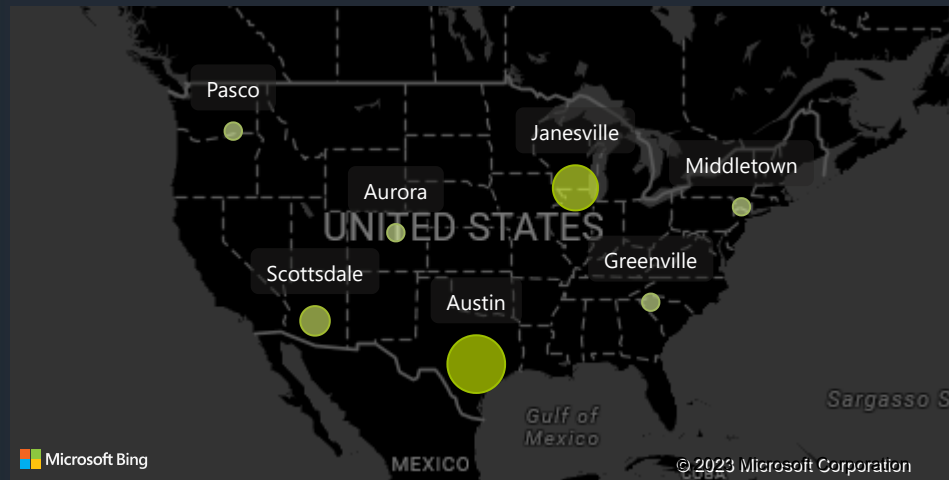
Total Cars Sales by Body Style



Total Cars Sales by Body Style



Total Car Sales by Dealer_Region



Company	YTD avg price	YTD Cars Sold	YTD Total Sales	%GT YTD Total Sales
Volvo	\$27.9K	458	\$12.8M	3.44%
Volkswagen	\$25.4K	718	\$18.2M	4.91%
Toyota	\$29.5K	593	\$17.5M	4.72%
Subaru	\$27.7K	230	\$6.4M	1.72%
Saturn	\$30.4K	326	\$9.9M	2.67%
Saab	\$37.4K	111	\$4.2M	1.12%
Porsche	\$22.6K	203	\$4.6M	1.23%
Pontiac	\$29.5K	448	\$13.2M	3.57%
Plymouth	\$28.6K	327	\$9.3M	2.52%
Oldsmobile	\$31.6K	622	\$19.6M	5.29%

YTD - Year to Date || MTD: Months to Date

Created by- Saddam Ansari



CAR SALES DASHBOARD | DETAILS ANALYSIS



All



02-01-2020

31-12-2021

Total Sales Amount

\$671.5M

Total Cars Sold

23.91K



Home

Details Analysis

Filters

Deale_Name

All

Body Style

All

Engine

All

Transmission

All

YTD Total Sales

\$371.2M

+\$70.8M

23.59%



MTD Total Sales : \$54.28M

YTD AvG Price

\$28.0K

-\$0.22K

-0.79%



MTD Total Sales : \$28.26K

YTD Cars Sold

#13.3K

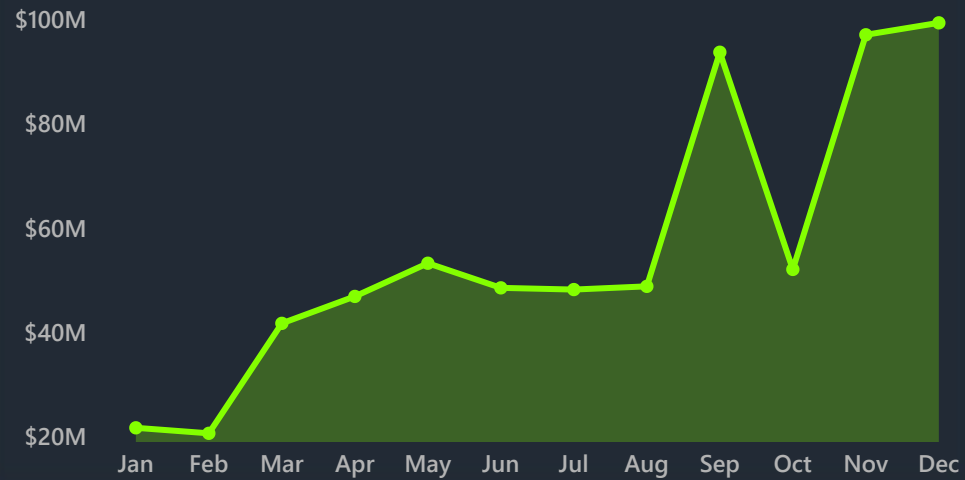
+\$2.6K

24.57%

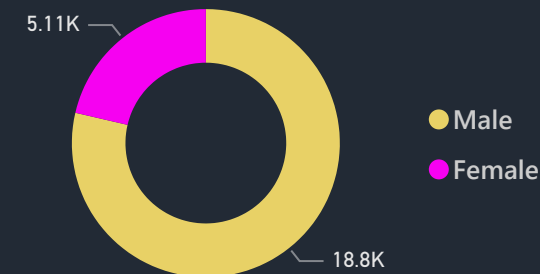


MTD Total Sales : 1.92K

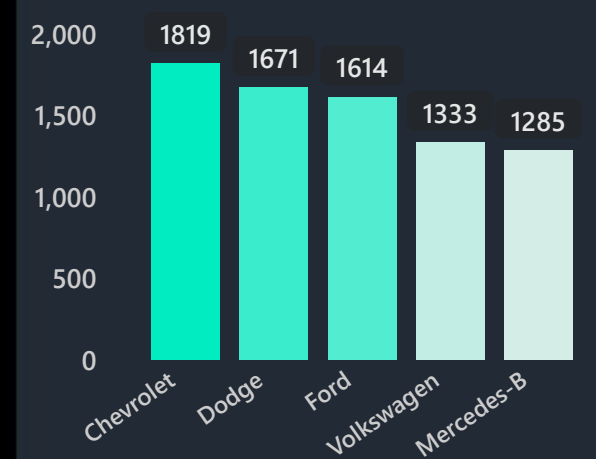
Car Sales by Monthly Trend



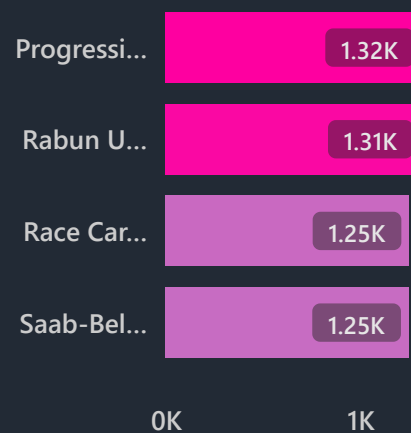
Total Cars Sales by Gender



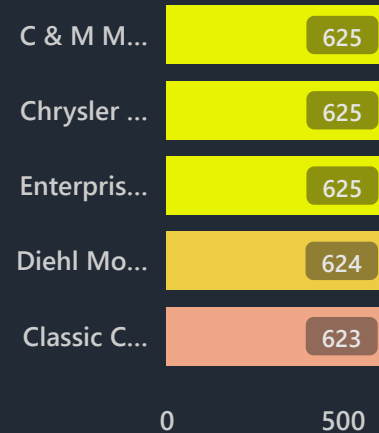
Top 5 Company by Total Car Sales



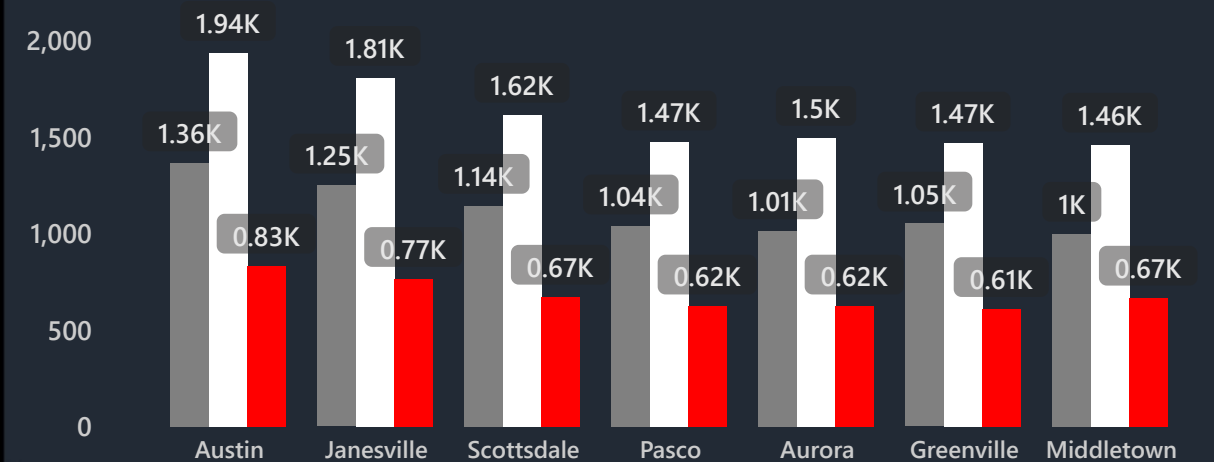
Top 4 Dealers by Car Sales



Bottom 4 Dealers by Car Sales



Total Car Sales by Region & Color



YTD - Year to Date || MTD: Months to Date

Created by - Saddam