



Sales Dashboard

2019

2020

2021

2022



\$2.33M

Total Sales



10.19K

Total Orders



745.57K

CY Sales



613.93K

PY Sales



21.44%

YoY % Growth



292.30K

Profit



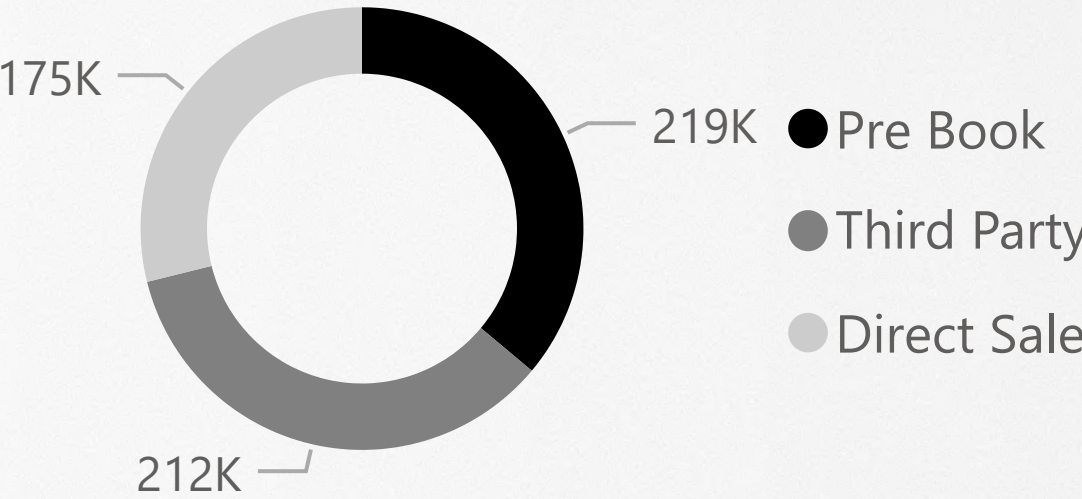
Replacement



Servicing



Other



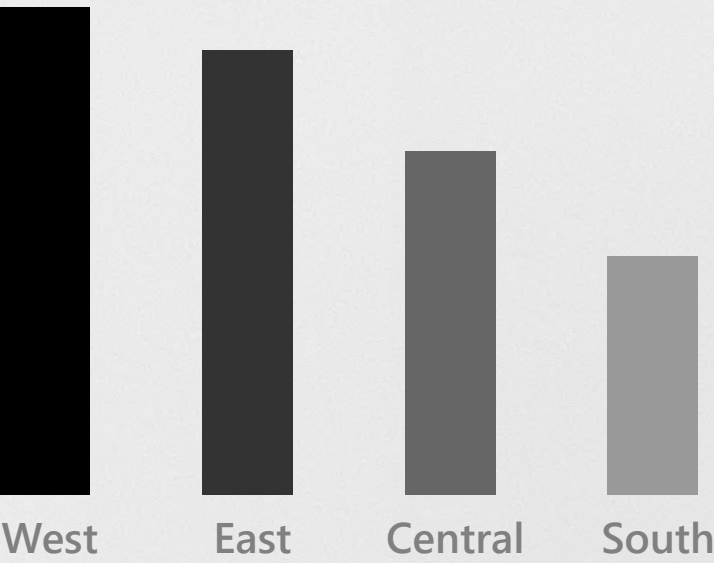
Pale White



Black



Red





Sales Dashboard

2019

2020

2021

2022



\$2.33M

Total Sales



10.19K

Total Orders



745.57K

CY Sales



613.93K

PY Sales



21.44%


YoY % Growth



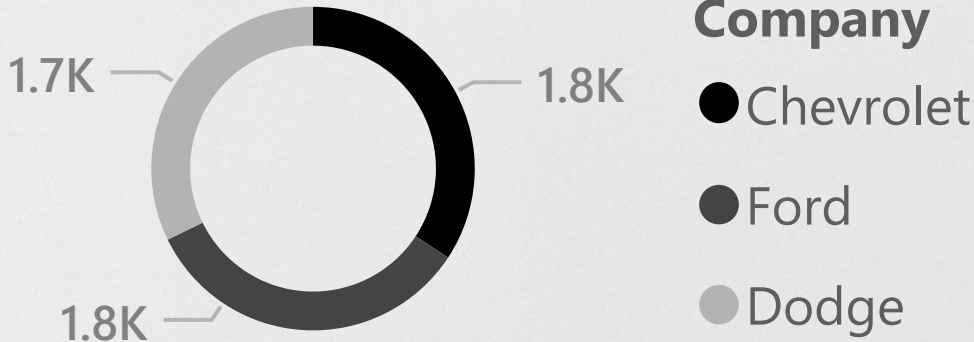
292.30K

Profit

Top 3 Company by Profit



Top 3 Company





Sales Dashboard

2019

2020

2021

2022



\$2.33M

Total Sales



10.19K

Total Orders



745.57K

CY Sales



613.93K

PY Sales



21.44%

YoY % Growth



292.30K

Profit

Top 3 Model Orders

Silhouette



Passat



Prizm



Top 3 Model by Profit

Prizm



Sunfire



Diamante



Sales



Jan Feb Mar Apr May Jun Jul Aug Sep Oct Nov Dec

Profit



Jan Feb Mar Apr May Jun Jul Aug Sep Oct Nov Dec



United Sta...

Canada