



Total Customers

10108

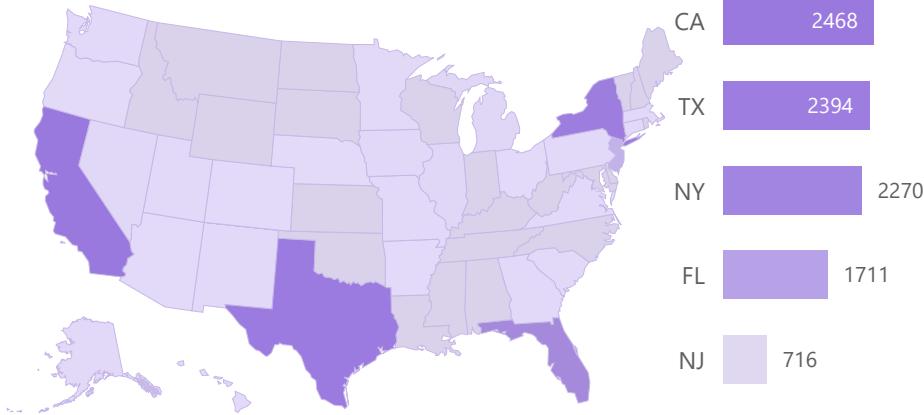
Count of Total Customers

AVG CSS

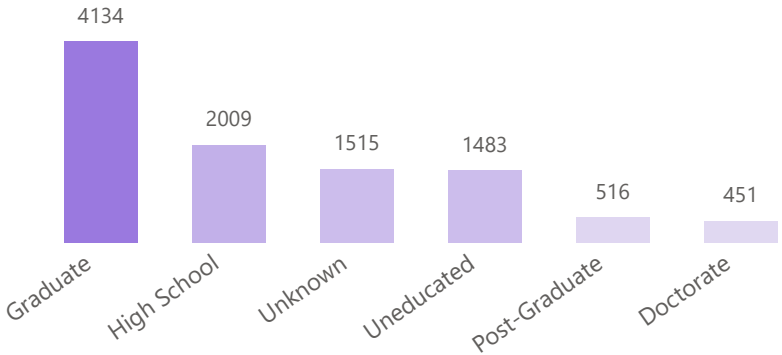
3.19

AVG Satisfaction Score

Customers by State



Customers by Education Level



Male Customers

4228

% of Total 41.83%

Female Customers

5880

% of Total 58.17%

Customers by Job Type

Customer Job	Customer	% of Total
Selfemployed	2575	↑ 25.47%
Businessman	1901	➡ 18.81%
Blue-collar	1579	↘ 15.62%
White-collar	1542	↘ 15.26%
Govt	1525	↘ 15.09%
Retirees	986	↓ 9.75%

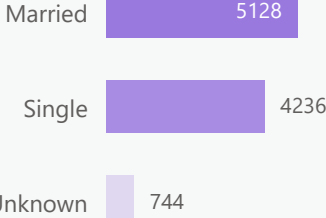
Customers by Age Group

Age group	Customer	% of Total
40-50	4529	↑ 44.81%
50-60	2993	↗ 29.61%
30-40	1839	↘ 18.19%
60+	532	↓ 5.26%
20-30	215	↓ 2.13%

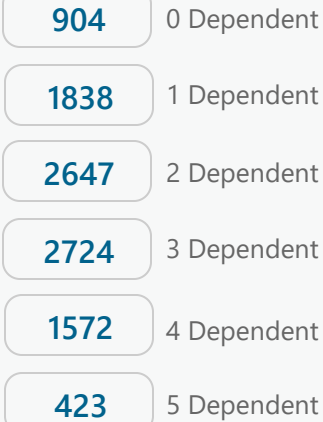
Customers by Income Group

Income group	Gender	Customer	%of Total
Low	F	3776	↑ 37.36%
High	M	2564	↗ 25.37%
Med	F	1698	➡ 16.80%
Med	M	1452	↘ 14.36%
High	F	406	↓ 4.02%
Low	M	212	↓ 2.10%

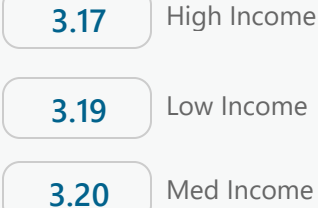
Customers by Marital Status



Customers by Num of Dependent



CSS Score by Income Group





Credit Card Transaction Report

Last Dashboard Reference | Monday, 29 April, 2024 02:24 PM

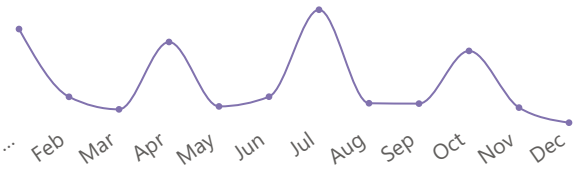
Customers

Transaction

Revenue

55M

Sum of Revenue



Transaction

656K

Sum of Total Trans Vol

Transaction Amount

45M

Sum of Total Trans Amt

Interest Amount

8M

Sum of Interest Earned

Revenue by Gender

M 54.64%

F 45.36%

Revenue by Car Owner

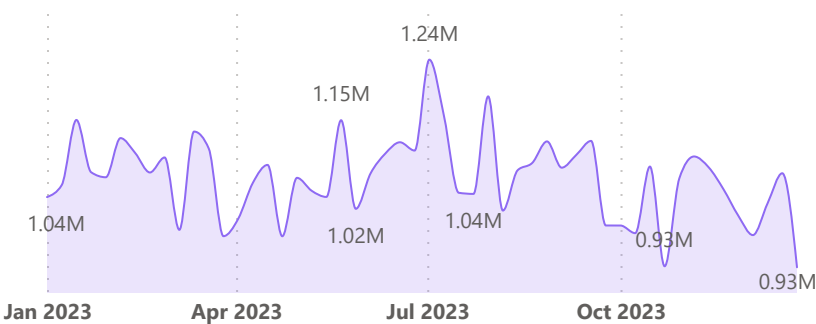
Yes 40.46%

No 59.54%

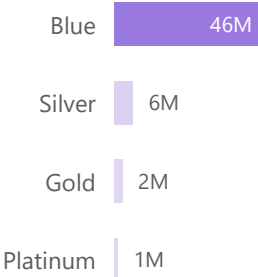
Revenue by Job Type

Customer Job	Revenue	Transaction
Businessman	17.4M	154K
White-collar	10.1M	112K
Selfemployeed	8.3M	125K
Govt	8.1M	105K
Blue-collar	6.9M	96K
Retirees	4.5M	64K

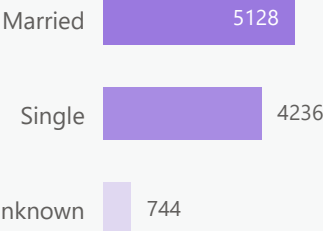
Revenue trend



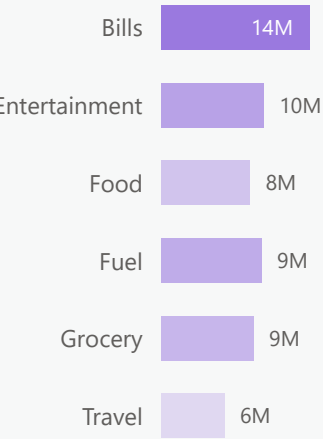
Revenue by Card Category



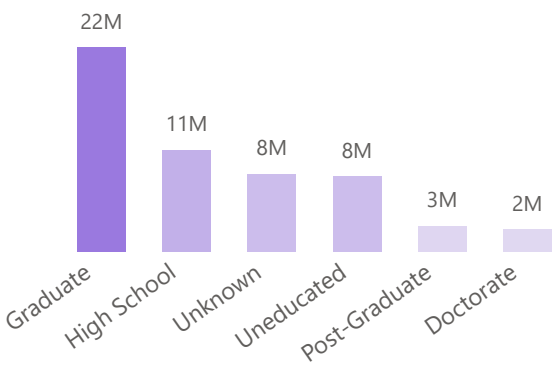
Customers by Marital Status



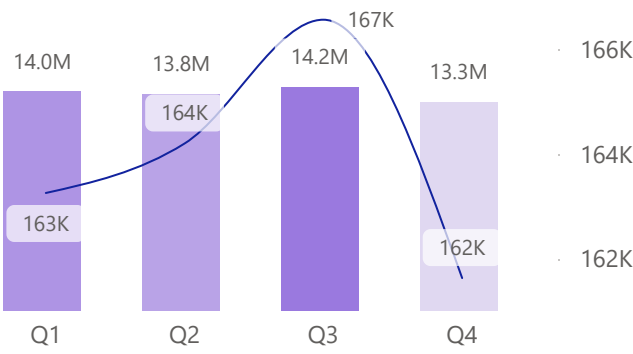
Revenue by Expenditure Type



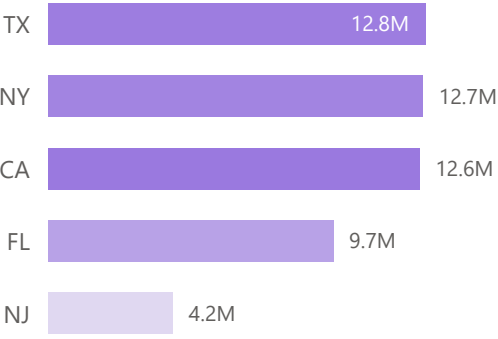
Revenue by Education Level



Qtr Revenue | Transaction Count



Top Five State by Revenue



Revenue by Chip Type

