



Medicine Sales Report

Welcome, Guest | Today: Wednesday, 29 May, 2024 07:30 PM



Quantity Sold

245K

YoY: 1951%



COGS

\$11.7M

YoY: 2015%



Revenue

\$65M

YoY: 1961%




Profit

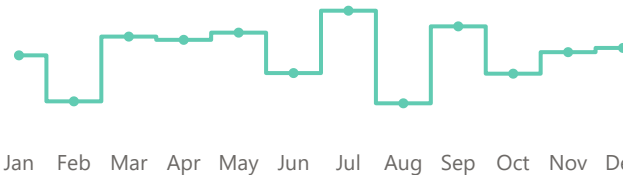
\$53M

YoY: 1949%

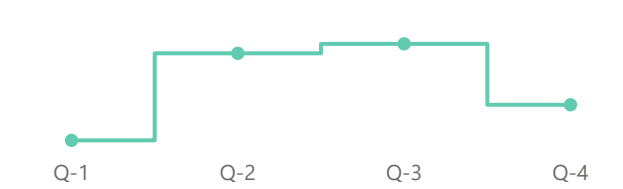
Revenue by Year



Revenue by Month



Revenue by Qtr



200 323.37K 15.44K 4.19K

Customers AVG.Revenue Transaction AVG revenue per t...


Revenue

COGS

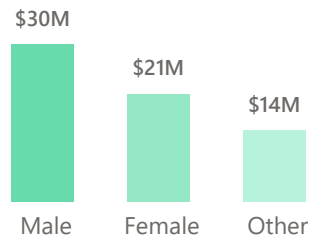
Quantity Sold

Profit

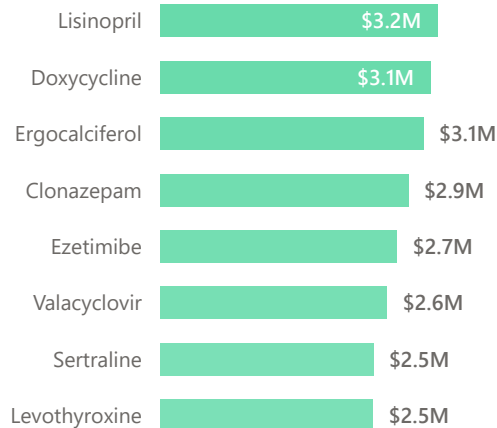
Revenue by BuyerType



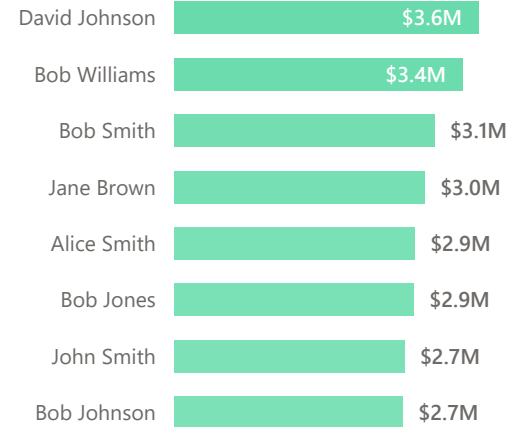
Revenue by Gender



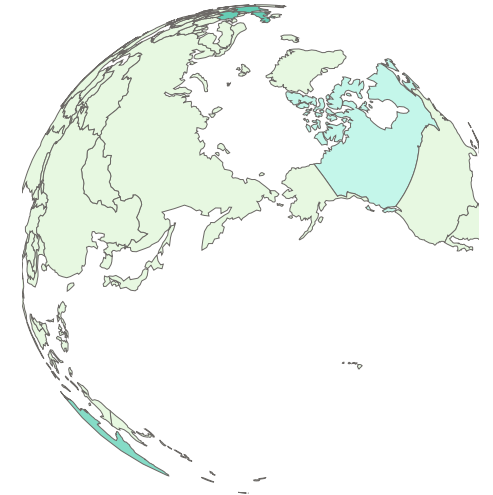
Revenue by DrugName



Revenue by Customer



Revenue by Country



Revenue by Age-Group

