



Medicines Sales Report

Welcome, Guest | Today: Wednesday, 29 May, 2024 08:15 PM

Search



01-01-2022



31-12-2023



Analyzed by
Saddam Ansari



Home



Insights



Filters

Clear Filters



Connect with me on



Quantity Sold **245K**

Key Performance Indicators



\$64.7M

Total Revenue



\$53.0M

Profit



\$11.7M

Total COGS

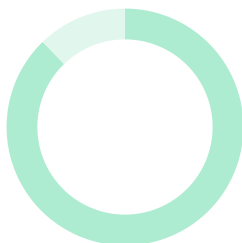
Total Revenue

Total COGS

Quantity Sold

Profit

Total Revenue by BuyerType



BuyerType

● Seller

● User


Total Revenue by Top 5 Customer



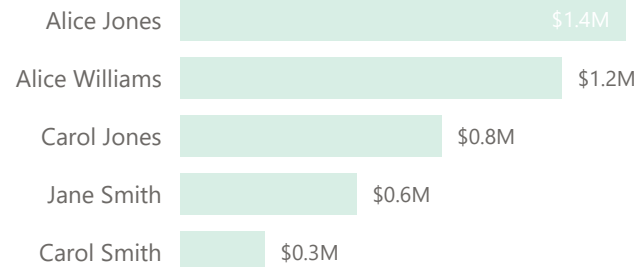
Total Revenue by Top 5 DrugName



Total Revenue by Bottom 5 DrugName



Total Revenue by Bottom 5 Customer



Total Revenue by Gender



Gender

● Male

● Female

● Other



Medicines Sales Report

Welcome, Guest | Today: Wednesday, 29 May, 2024 08:17 PM

Search



01-01-2022



31-12-2023



Analyzed by
Saddam Ansari



Home



Insights



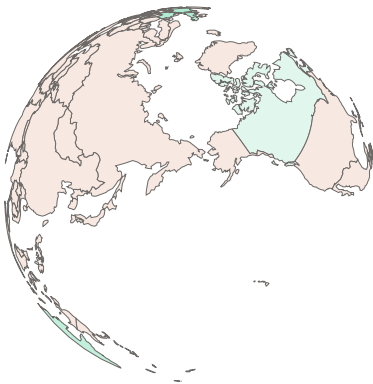
Filters

Clear Filters



Total Customers **200**

Revenue by Country



Canada	\$29M
Australia	\$14M
Germany	\$6M
United Kingdom	\$6M
United States	\$5M
France	\$5M

Key Performance Indicators



323.4K

AVG.Revenue



15.4K

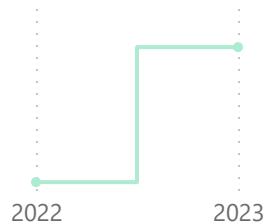
Transaction



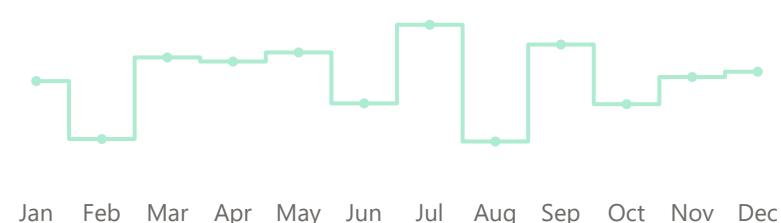
4.2K

AVG revenue per tran...

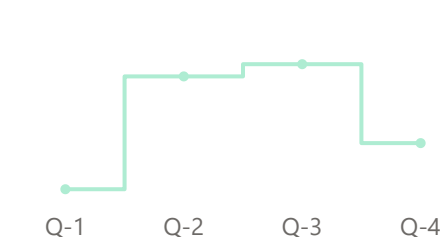
Revenue by Year



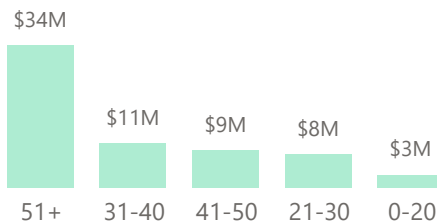
Revenue by month



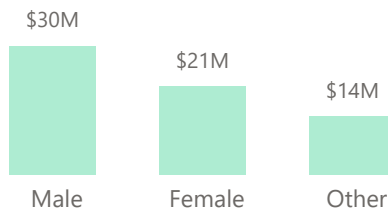
Revenue by Qtr



Revenue by Age-Group



Revenue by Gender



Revenue by Day and Drug Name

Day	Albuterol	Amlodipine	Amoxicillin	Amphetamine	Aspirin	Atorva
Mon						
Tue						
Wed						
Thu						
Fri						
Sat						
Sun						



Connect with me on

