

Good Morning
Saddam Medicine Store

Have a nice day at your store



Key Performance Indicators:



Quantity Sold

245K



COGS

\$11.69M



Revenue

\$65M



Profit

\$53M

Total Revenue

Total COGS

Quantity Sold

Profit

Total Revenue by DrugName



Saddam Ansari
Analyzed by



Total Revenue

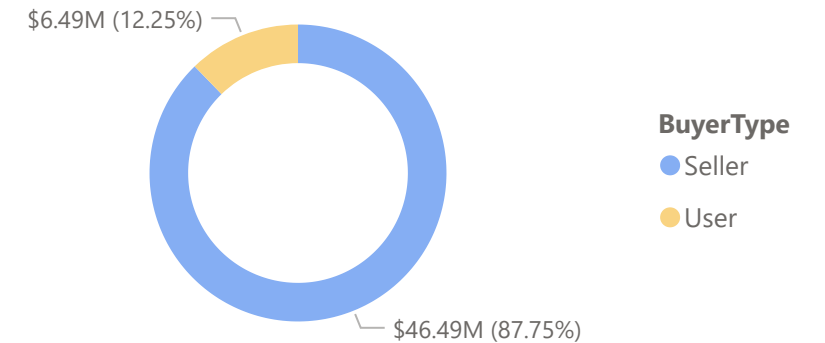
Quantity Sold

Profit

Total Revenue by Customer



Profit by BuyerType



Total Revenue

Quantity Sold

Profit



Medicines SalesReport

Search

QX

Good Morning
Saddam Medicine Store

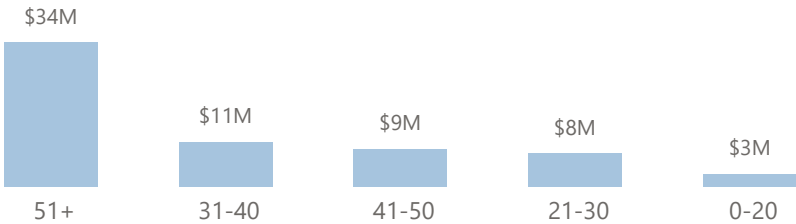
Have a nice day at your store



Saddam Ansari
Analyzed by



Revenue by Age-Group



Key Performance Indicators:



Customers
200



Avg Revenue
per Customer
323K

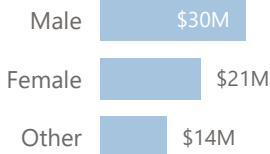


Transaction
15K




AVG Revenue
per Transaction
4.2K

Revenue by Gender



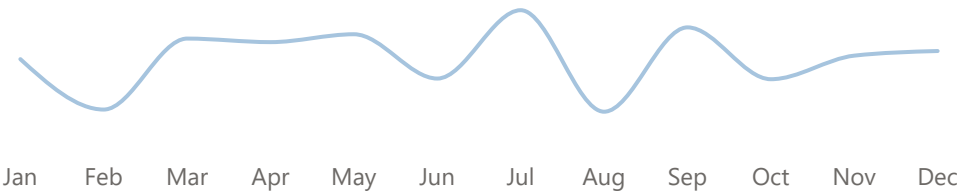
Revenue by Year



Revenue by Qtr

Qtr	Revenue
Q-1	\$15.86M
Q-2	\$16.35M
Q-3	\$16.40M
Q-4	\$16.06M

Revenue by Month



Revenue by day



Revenue by Country

