



# Medicines Sales Report

Welcome, Guest | Today: Tuesday, 28 May, 2024 06:33 PM



01-01-2022



31-12-2023



Saddam Ansari

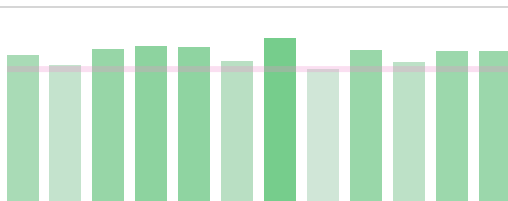
Analyzed by



Quantity Sold

245K

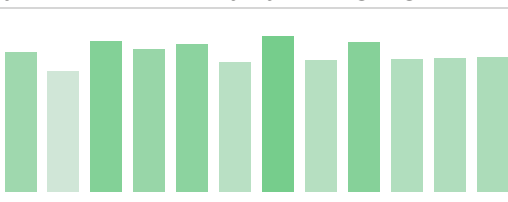
J F M A M J J A S O N D



COGS

\$11.69M

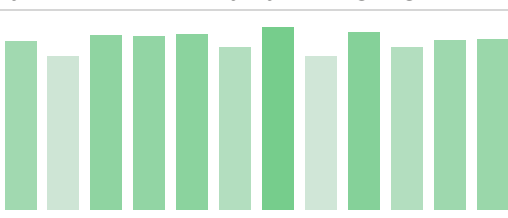
J F M A M J J A S O N D



Revenue

\$65M

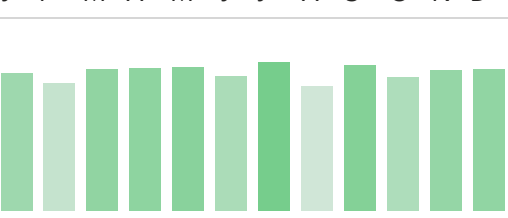
J F M A M J J A S O N D



Profit

\$53M

J F M A M J J A S O N D



Total Revenue

Total COGS

Quantity Sold

Profit

Total Revenue by DrugName



Total Revenue by Customer

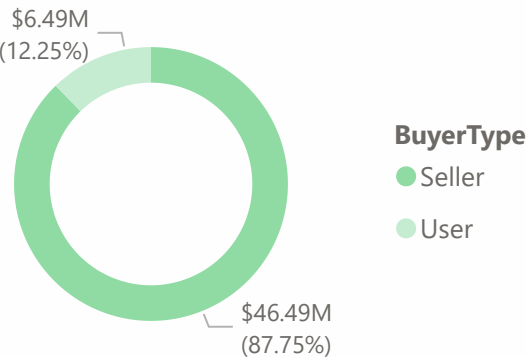


Total...

Quantity...

Profit

Profit by BuyerType

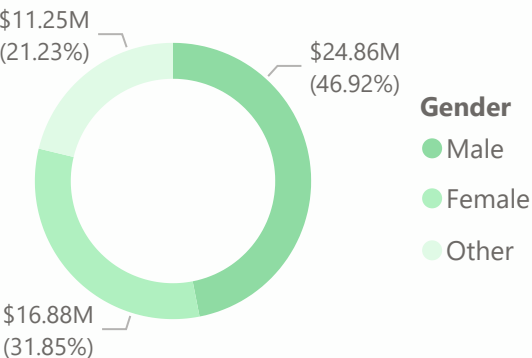


Total...

Quantity...

Profit

Profit by Gender





Customers

200



Avg Revenue  
per Customer

323K



Transaction

15K



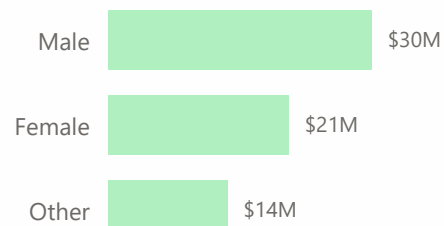
AVG Revenue  
per Transaction

4.2K


## Revenue by Country



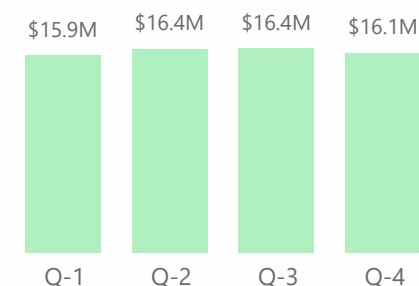
## Revenue by Gender



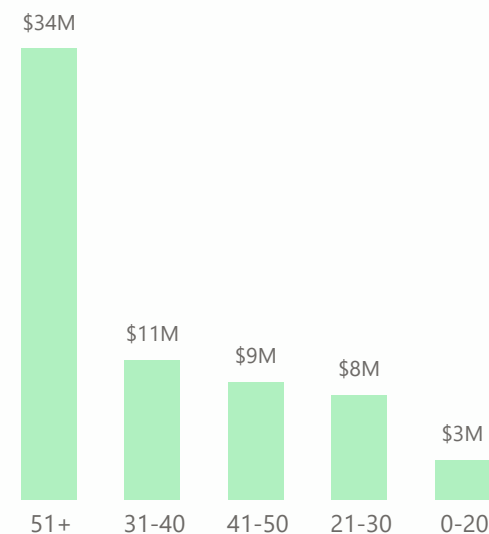
## Revenue by Year



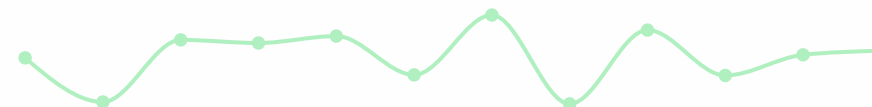
## Revenue by Qtr



## Revenue by Age-Group



## Revenue by month



## Revenue by Day and Drug Name

Day	Albuterol	Amlodipine	Amoxicillin	Amphetamine	Aspirin	Ato
Mon						
Tue						
Wed						
Thu						
Fri						
Sat						
Sun						