



Home



Date



Refresh



Finance Dashboard

Created by-Saddam Ansari @Aspiring Data Analyst

Apr-21



Select all

2021

2022

2023

2024

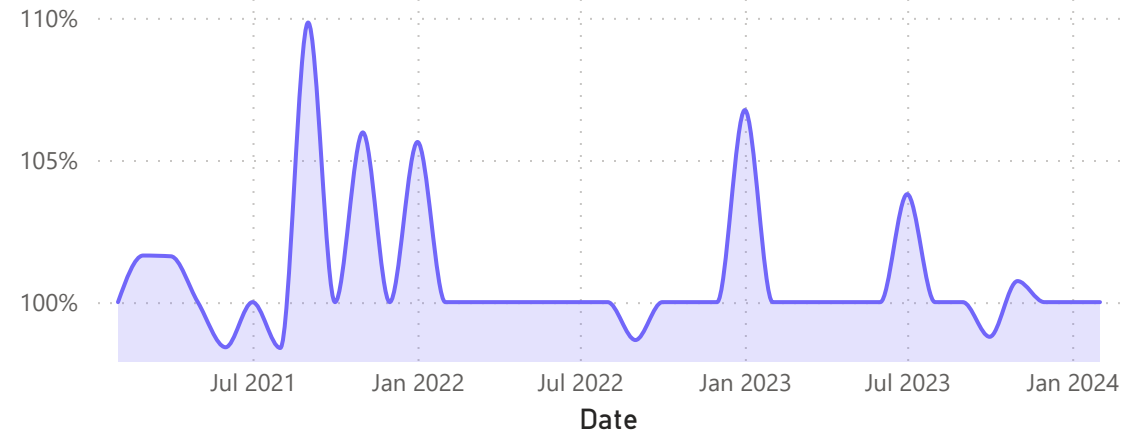
Income by Date

Income

Saving

Expenses

Target



2%

Income Monthly ...

₹ 2.79M

Income



4%

Expenses Month...

₹ 1.14M

Expenses



156%

Expenses VS Savi...

63.88%

Saving %



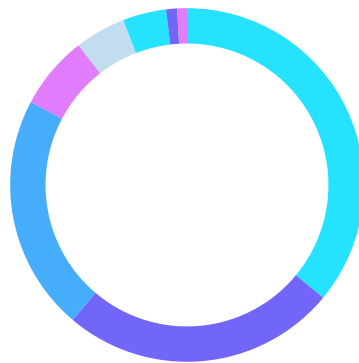
0%

Savings Mo...

₹ 1.79M

Savings

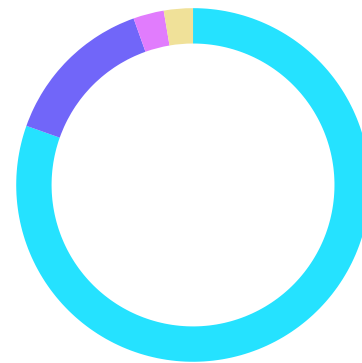
Expenses



Component

- House Rent
- Groceries ...
- EMIs
- Health
- Leisure
- Shopping
- Trevel
- Other

Savings



Component

- Liquid Cash
- Mutual funds
- Emergency ...
- Fixed Depo...

Type	2021	2022	2023
Expense	₹ 2,67,333	₹ 3,04,318	₹ 5,02,09
EMIs	₹ 44,800	₹ 78,000	₹ 1,12,00
Groceries & Food	₹ 74,000	₹ 91,000	₹ 1,12,00
Health	₹ 12,000	₹ 22,000	₹ 37,00
House Rent	₹ 96,000	₹ 92,000	₹ 1,92,00
Leisure	₹ 17,600	₹ 12,600	₹ 19,60
Other	₹ 3,733	₹ 2,218	₹ 3,59
Shopping	₹ 13,000	₹ 5,000	₹ 22,60
Trevel	₹ 6,200	₹ 1,500	₹ 3,30
Income	₹ 7,71,000	₹ 8,96,000	₹ 9,64,20
Total	₹ 16,54,733	₹ 18,77,218	₹ 20,71,99