

# Sales Dashboard

Created by - Saddam Ansari @Aspiring Data Analysis

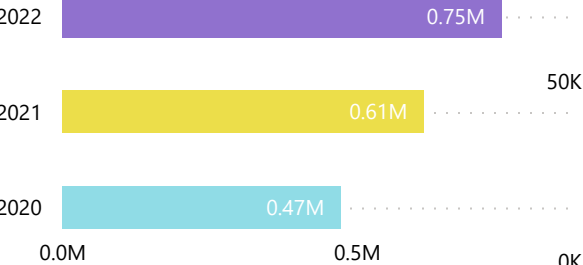
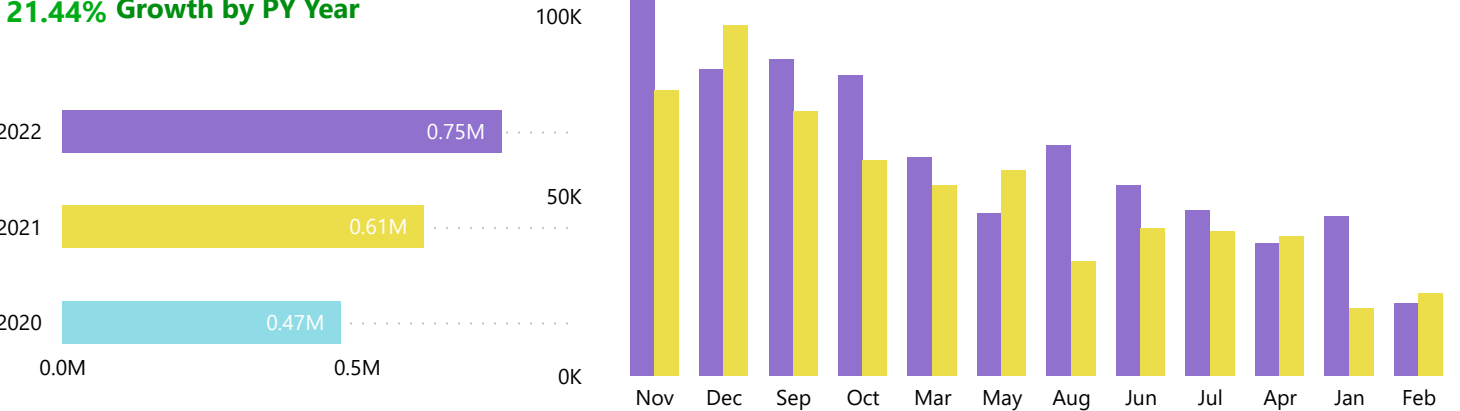


## Revenue

Year ● 2022 ● 2021

746K Sale

21.44% Growth by PY Year



## Category

254K

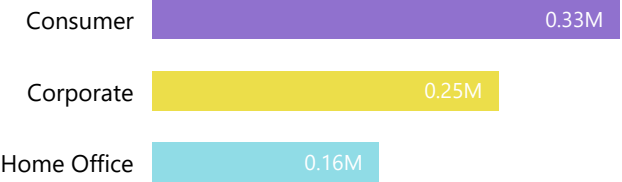
36.20% Growth



## Segment

335K

11.74% Growth



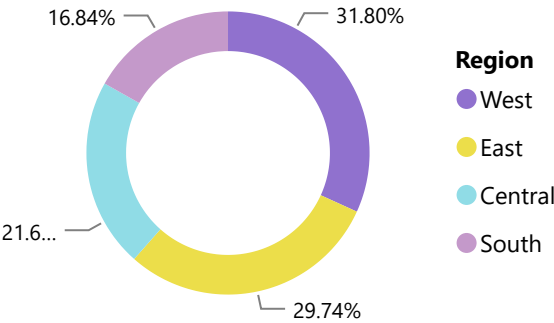
## Revenue by Region

East 217K Orders 29.29%

West 258K Orders 31.91%

Central 148K Orders 22.91%

South 123K Orders 15.89%



## Category Ranking

Customer Name	Category	Order	Year	Month
Aaron Bergman	Furniture	1	2019	Mar
Aaron Bergman	Furniture	1	2021	Nov
Aaron Hawkins	Furniture	1	2019	May
Aaron Hawkins	Furniture	1	2021	Mar
Aaron Smayling	Furniture	1	2021	Sep
Aaron Smayling	Furniture	1	2022	Oct
Adam Bellavance	Furniture	1	2021	Mar
Adam Bellavance	Furniture	2	2022	Nov
Adam Hart	Furniture	1	2022	Apr