



Sales Dashboard

Created by - Saddam Ansari @Aspiring Data Analysis

✓ Last Dashboard Refresh | Wednesday, 15 May, 2024 13:57:39



746K

Sales 2022



614K

Sales 2021



21%

Growth



39K

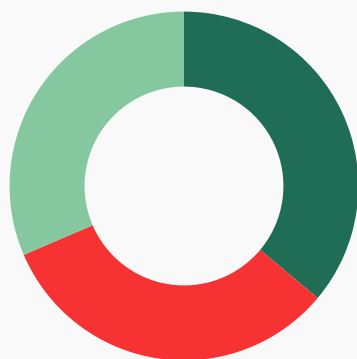
Orders



473K

Budget

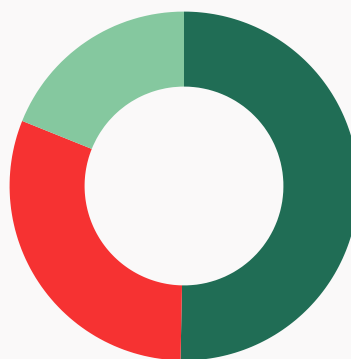
Sales by Category



Category

- Technology
- Furniture
- Office Supplies

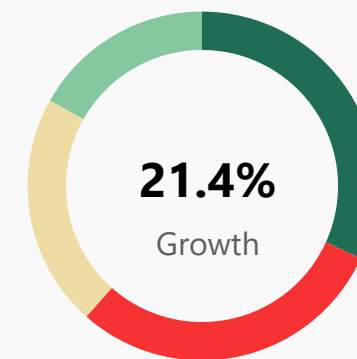
Sales by Segment



Segment

- Consumer
- Corporate
- Home Office

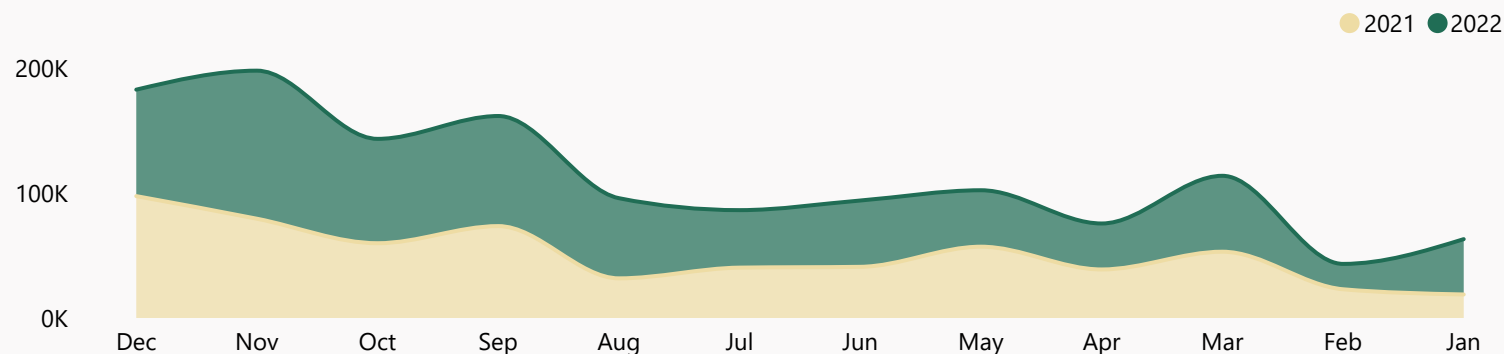
Sales by Region



Region

- West
- East
- Central
- South

2021 and 2022 by Month



Category	Sales 2022	Sales 2021	Growth
Furniture	2,19,313	2,00,979.73	9.12%
Office Supplies	2,53,835	1,86,373.69	36.20%
Technology	2,72,419	2,26,580.16	20.23%
Total	7,45,568	6,13,933.58	21.44%