

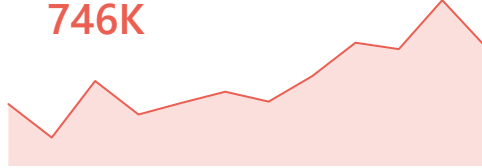
# Sales Dashboard

Created by- Saddam Ansari @Aspiring Data Analysis

✓ Last Dashboard Refresh | **Wednesday, 15 May, 2024 14:30:04**

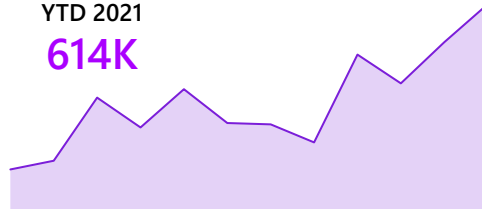
YTD 2022

746K



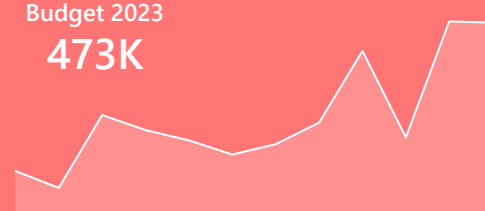
YTD 2021

614K



Budget 2023

473K

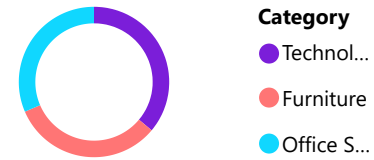


Category	Sales 2022	Sales 2021
Furniture	2,19,313	2,00,979.73
Office Supplies	2,53,835	1,86,373.69
Technology	2,72,419	2,26,580.16

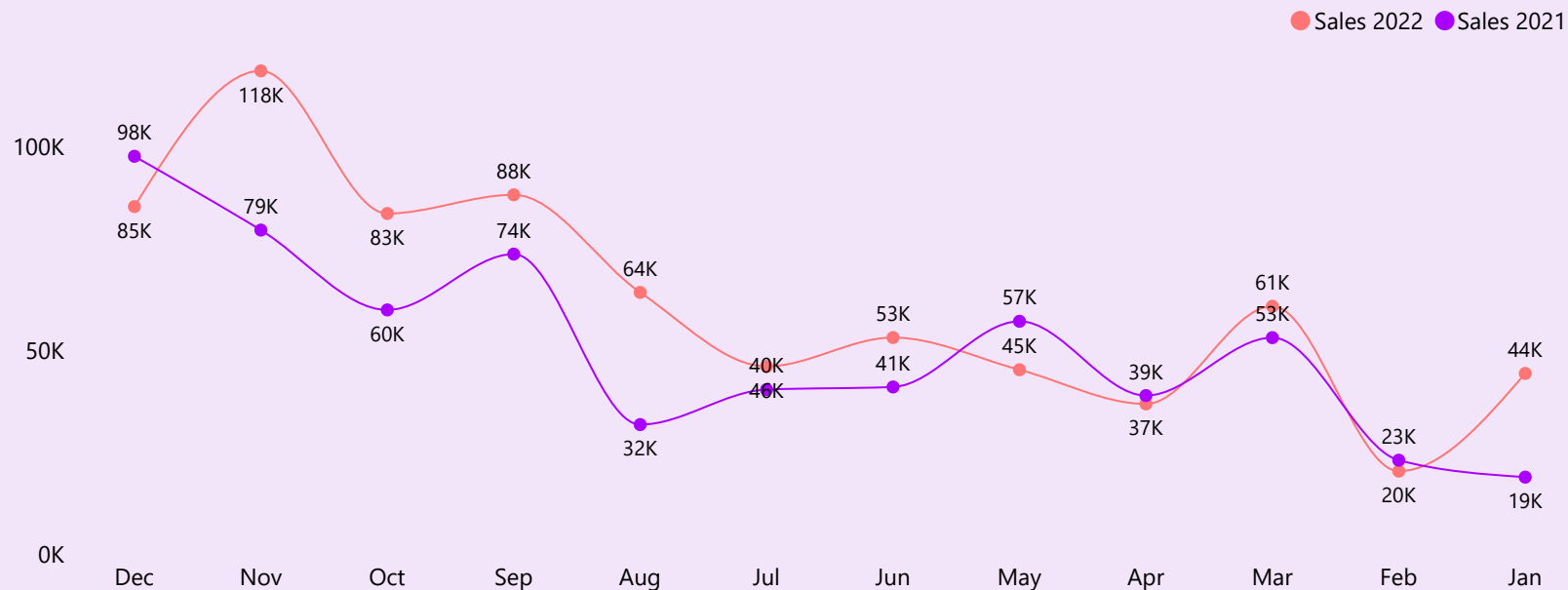
## Sales by Segment



## Sales by Category



## Monthly



Region

All

Category

All

Segment

All

Ship Mode

All

Month

All

Country

All

## Regional Based Sales



## Weekly Sales Trend

