

Credit Card Transaction Report

Revenue

55M

Total
Interest

7.8M

Amount

45M

Transaction

Count

656K

Card_Catgory	Sum of Revenue	Sum of Transaction Amt	Sum of Interest
Blue	46139398	36957875	6495888
Silver	5586332	4586746	812081
Gold	2454072	2024078	373784
Platinum	1135608	953314	161629
Total	55315410	44522013	7843382

Avg number of Clients by QTR

Q4

Q3

Q2

Q1

Weekly Date

All

Avg number of Clients by Card Type

Silver

Blue

Gold

Platinum

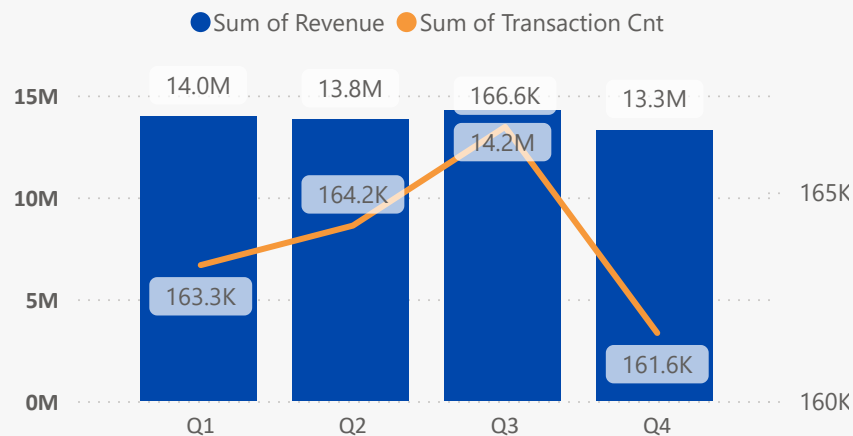
Avg number of Clients by Income

Average

Below Average

Above Average

QTR Revenue by Total Transaction Count

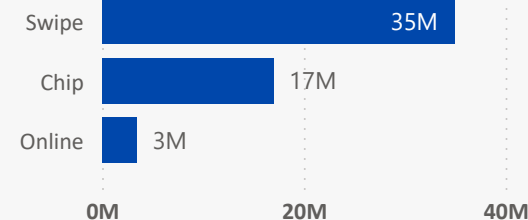


Avg number of Clients by Gender

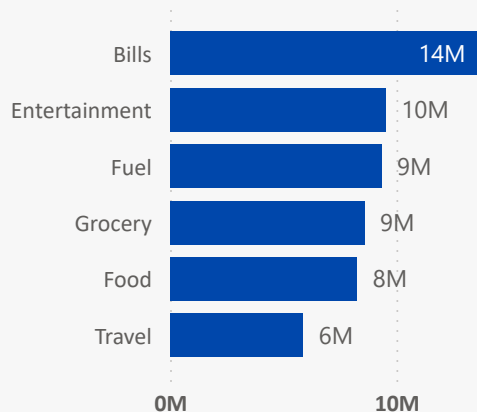
M

F

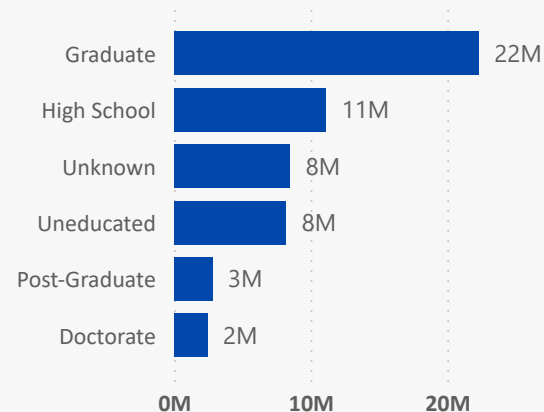
Revenue by Chip Use



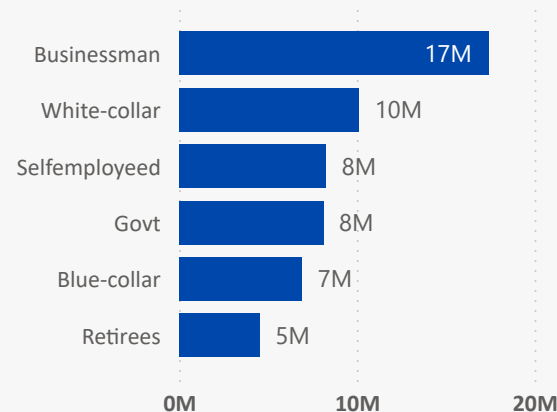
Revenue by Expenditure Type



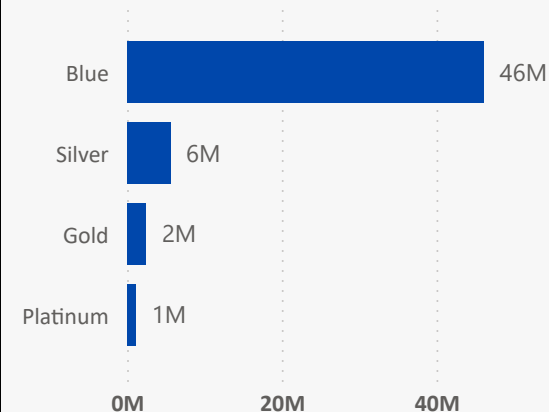
Revenue by Education Level



Revenue by Occupation



Revenue by Card Type



Credit Card Customer Report

Revenue

55M

Total
Interest

7.8M

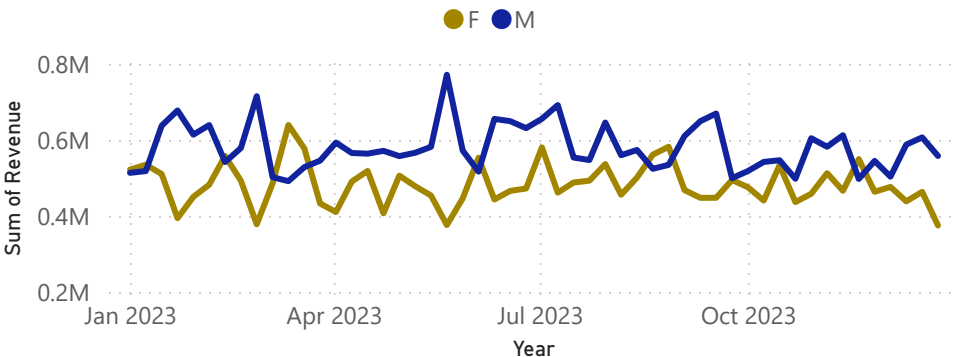
Income

576M

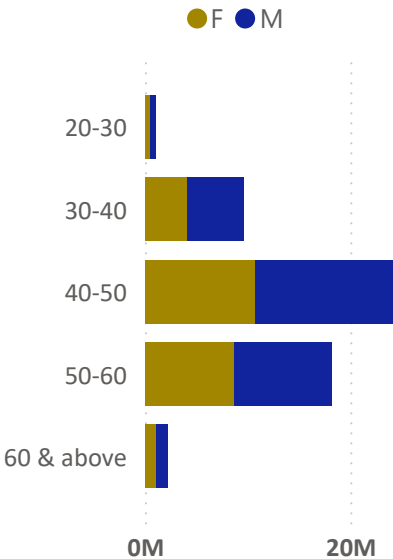
Avg CSS

3.19

Revenue by Month



Revenue by Age



Avg number of Clients by QTR

Q4

Q3

Q2

Q1

Weekly Date

All

Avg number of Clients by Card Type

Silver

Blue

Gold

Platinum

Avg number of Clients by Income

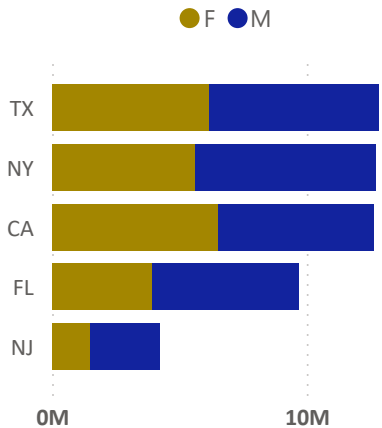
Average

Below Aver...

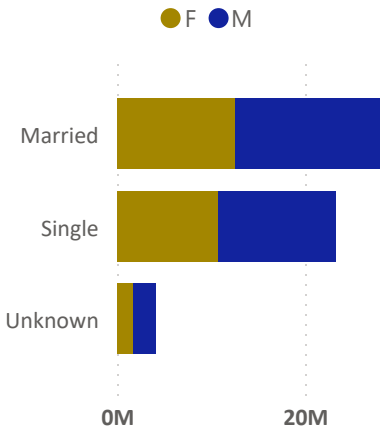
Above Aver...

Customer_Job	Sum of Revenue	Sum of Interest	Sum of Income
Businessman	17387832	2539390	186959919
White-collar	10114656	1441074	103930055
Selfemployeed	8261758	1119742	75313288
Govt	8111701	1160016	88773989
Total	55315410	7843382	575914439

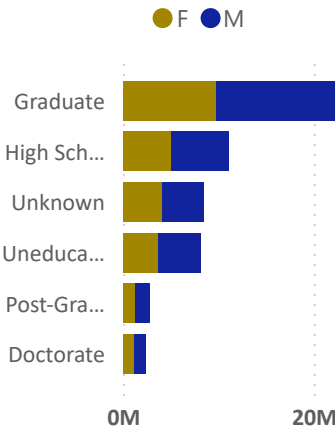
Top 5 States



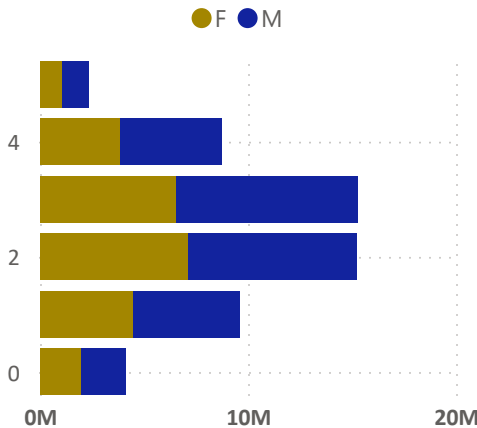
Revenue vs Marital Status



Revenue vs Education Level



Revenue by Dependants



Revenue by Income

