

HR ANALYTICS DASHBOARD

Human Resources

Research &
Development

Sales

Overall Employee

588

Attrition

87

Attrition Rate

14.8%

Avg Age

37

Avg Salary

6.7K

Years at Company

7.2

Attrition By Age

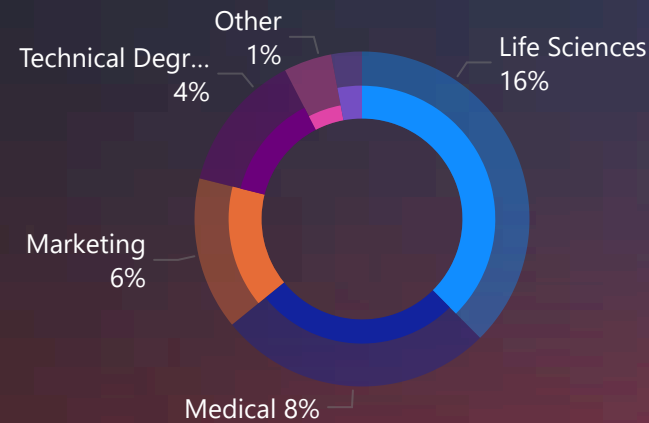
Male

150

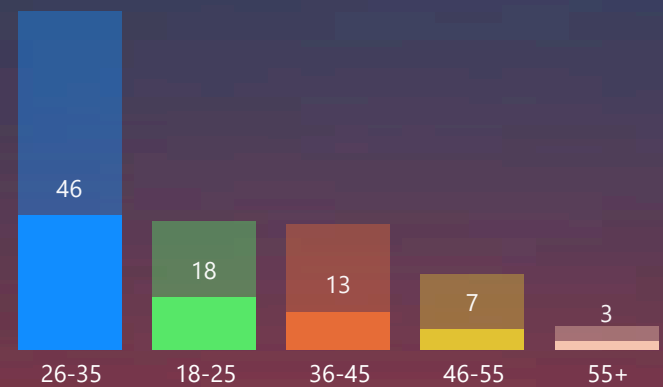
Female

87

Attrition By Education



Attrition By Age

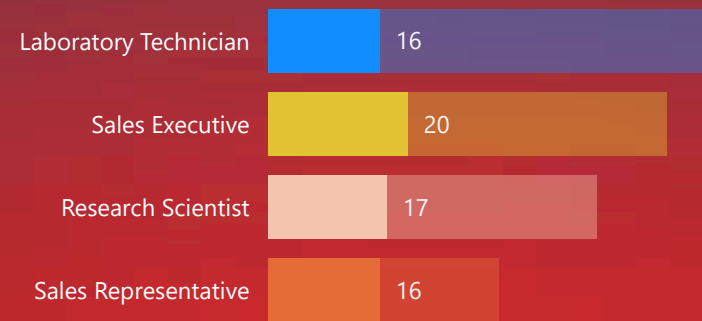


| JobRole | 1 | 2 | 3 | 4 | Total |
|---------------------------|----|----|----|----|-------|
| Healthcare Representative | 0 | 2 | 0 | 3 | 5 |
| Human Resources | 1 | 2 | 2 | 1 | 6 |
| Laboratory Technician | 8 | 2 | 3 | 3 | 16 |
| Manager | 0 | 1 | 0 | 1 | 2 |
| Manufacturing Director | 1 | 1 | 1 | 1 | 4 |
| Research Director | 0 | 0 | 1 | 0 | 1 |
| Research Scientist | 4 | 6 | 6 | 1 | 17 |
| Sales Executive | 6 | 4 | 7 | 3 | 20 |
| Sales Representative | 1 | 6 | 6 | 3 | 16 |
| Total | 21 | 24 | 26 | 16 | 87 |

Attrition By Salary Slab



Attrition By Job Role



Attrition By Years At Company

