

Virinda Store Data Dashboard

Status

Cancelled

Delivered

Refunded

Returned

Month N...

April

August

December

February

January

July

June

March

May

November

October

September

Customer ID

28K

Quantity

29K

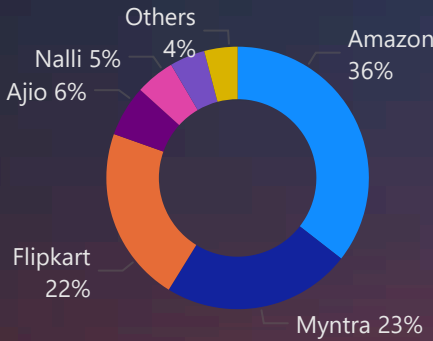
Amount

20M

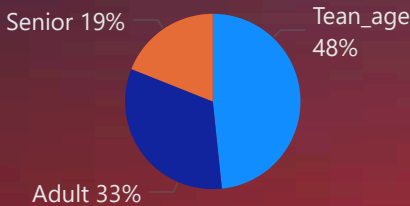
Avg_Age

40

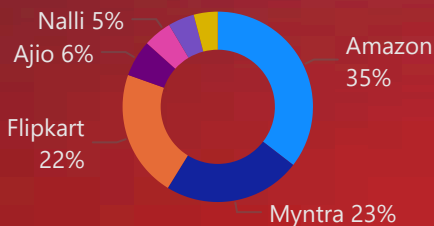
Sum of Amount by Channel



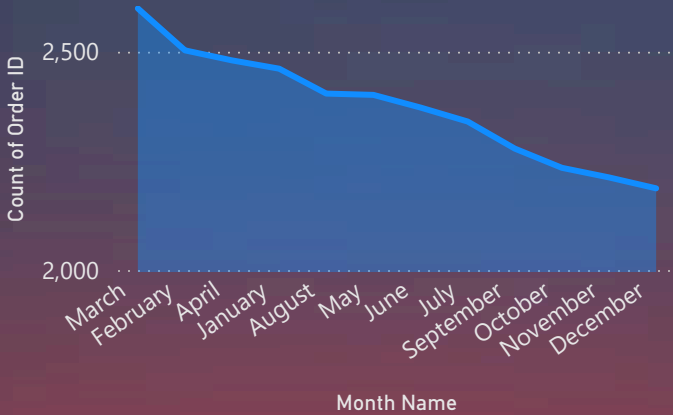
Sum of Amount by Age Group




Count of Order ID by Channel



Count of Order ID and Sum of Amount by Month Name



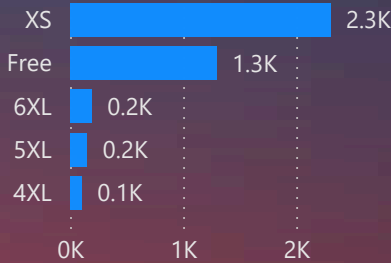
Sum of Amount by ship-city



Sum of Amount by ship-state



Count of Order ID by Size



Sum of Amount by Gender

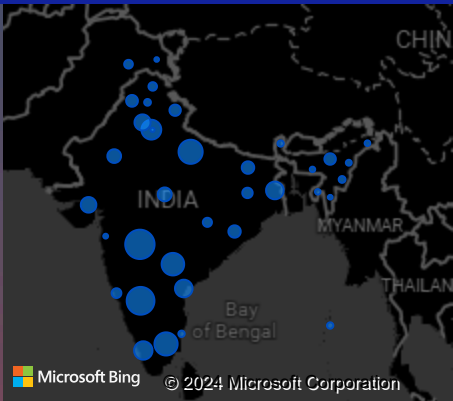
Women

12M

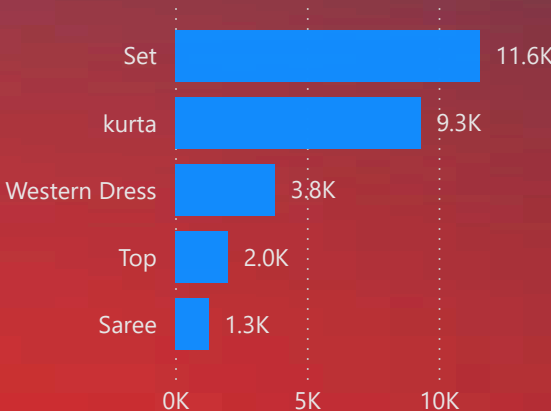
Men

7M

Count of ship-city and Sum of Amount by ship-state



Count of Qty by Category



Sum of Amount by Category

