

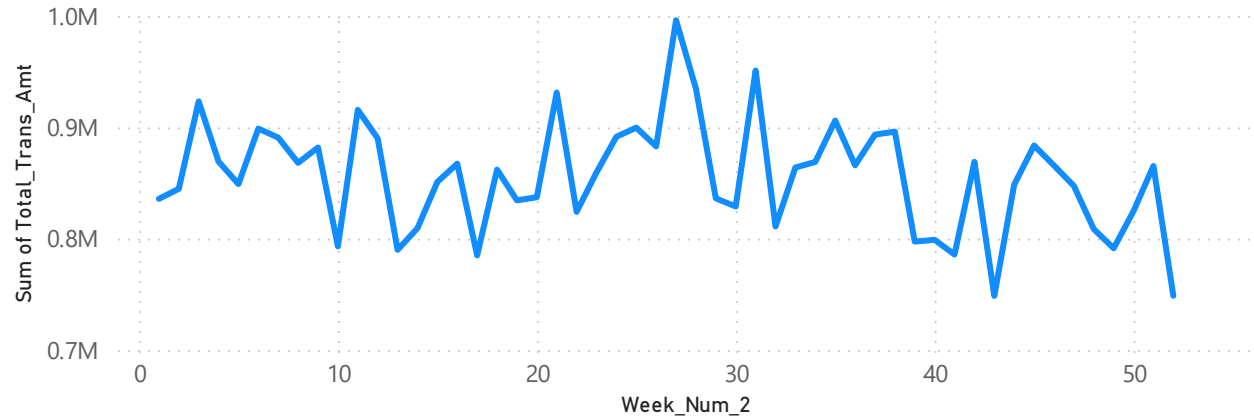
Week_Num	Week_Num_2	Sum of Revenue	Previous_week_revenue	Current_week_revenue	wow_revenue
Week-52	52	933134	1070439	933134	-12.8%
Week-51	51	1070439	1026549	1070439	4.3%
Week-50	50	1026549	980152	1026549	4.7%
Week-49	49	980152	1008777	980152	-2.8%
Week-48	48	1008777	1047120	1008777	-3.7%
Week-47	47	1047120	1078915	1047120	-2.9%
Week-46	46	1078915	1094927	1078915	-1.5%
Total		55315410	1070439	933134	-12.8%

Delinquent_Acc	Blue-collar	Businessman	Govt	Retirees	Selfemployed	White-collar	Total
1	0.86%	1.00%	1.12%	0.60%	1.65%	0.84%	6.07%
0	14.76%	17.81%	13.97%	9.15%	23.82%	14.41%	93.93%
Total	15.62%	18.81%	15.09%	9.75%	25.47%	15.26%	100.00%

Delinquent_Acc	%GT Count of Delinquent_Acc
0	93.93%
1	6.07%
Total	100.00%

Activation_30_Days	%GT Count of Activation_30_Days
0	42.53%
1	57.47%
Total	100.00%

Sum of Total_Trans_Amt by Week_Num_2



Credit Card Transaction Report

Sum of Revenue

55M

Total Interest
Earned

8M

Total
Transaction
Amount

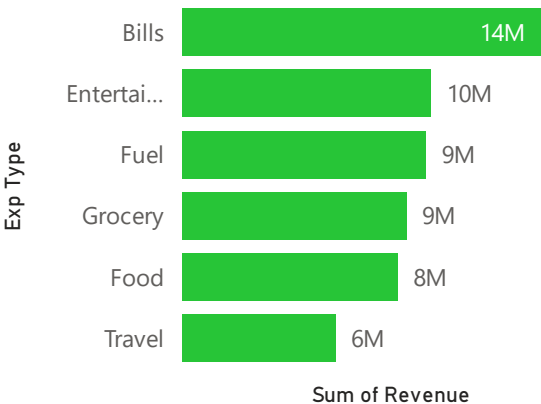
4.5M

Total Credit
Limit

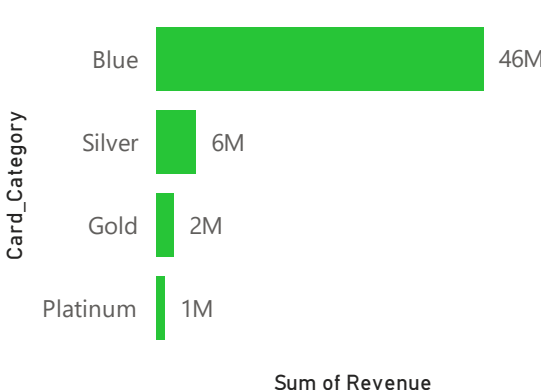
10.11K

Card_Category	Sum of Revenue	Sum of Total_Trans_Amt	Sum of Interest_Earned
Blue	46139398	36957875	6495888
Gold	2454072	2024078	373784
Platinum	1135608	953314	161629
Silver	5586332	4586746	812081
Total	55315410	44522013	7843382

Sum of Revenue by Exp Type



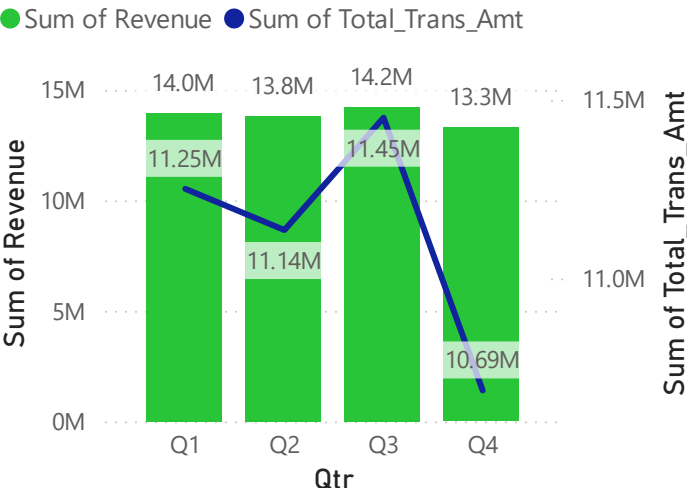
Sum of Revenue by Card_Category



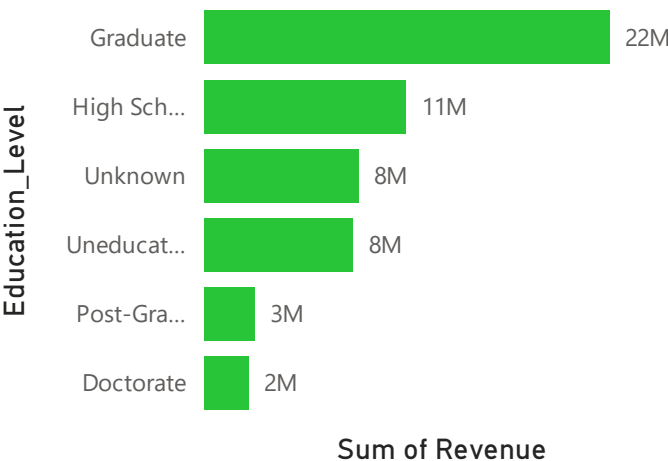
Average of Client_Num by Card_Category

Silver Blue Gold Platinum

Sum of Revenue and Sum of Total_Trans_Amt by Qtr



Sum of Revenue by Education_Level



Week_Start_Date

All

Average of Client_Num by Gender

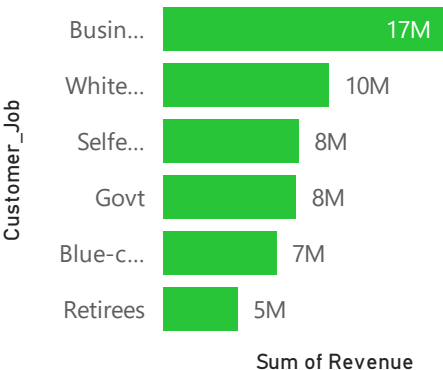
F

M

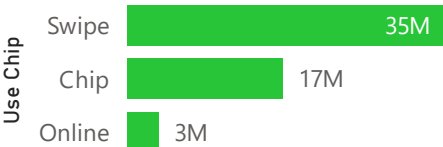
Average of Client_Num by Qtr

Q4 Q3 Q2 Q1

Sum of Revenue by Customer_Job



Sum of Revenue by Use Chip



Credit Card Customer Report

Sum of
Revenue
55M

Total Interest
Earned
8M

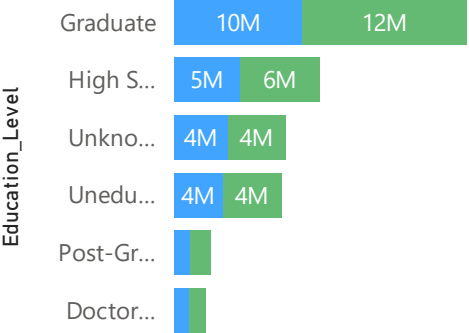
Income
576M

Customer
Satisfaction
3.19

Education_Level	Sum of Income	Sum of Revenue	Sum of Interest_Earned
Doctorate	25066485	2423794	342262
Graduate	232554596	22303585	3146140
High School	116063274	11119293	1601345
Post-Graduate	29226590	2789829	400549
Uneducated	85072050	8194019	1148356
Total	575914439	55315410	7843382

Sum of Revenue by Education_Level and Gender

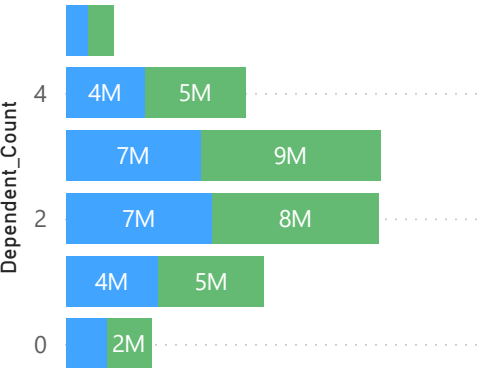
Gender ● F ● M



Sum of Revenue

Sum of Revenue by Dependent_Count and Gender

Gender ● F ● M



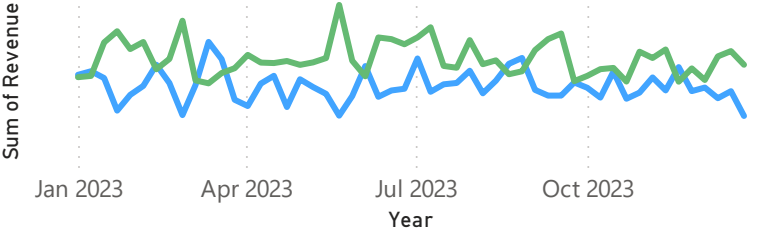
Sum of Revenue

Average of Client_Num by Card_Category



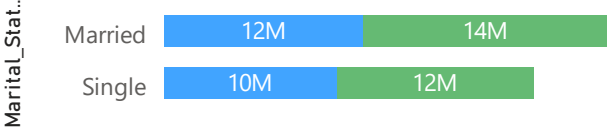
Sum of Revenue by Year, Month, Day and Gender

Gender ● F ● M



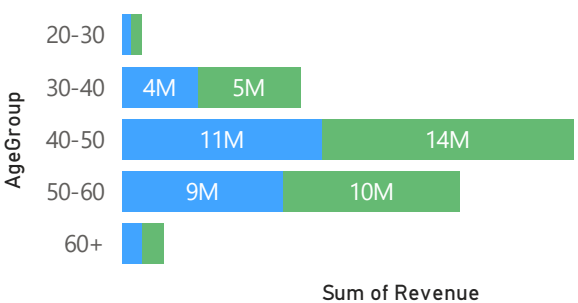
Sum of Revenue by Marital_Status and Gender

Gender ● F ● M



Sum of Revenue by AgeGroup and Gender

Gender ● F ● M



Sum of Revenue

Week_Start_Date

All

Average of Client_Num by Qtr



Sum of Revenue by Gender

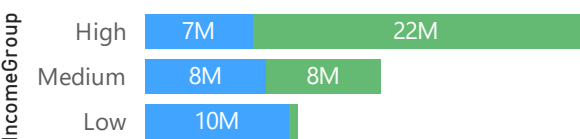


Average of Revenue by Use Chip



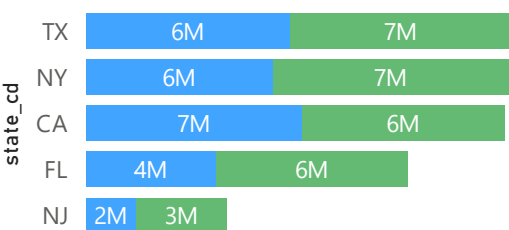
Sum of Revenue by IncomeGroup and Gender

Gender ● F ● M



Sum of Revenue by state_cd and Gender

Gender ● F ● M



Sum of Revenue