



# Atliq Telecom Analysis

Average Revenue Before  
5G(In Crore)

₹1,589.66

Average Revenue Before  
5G(In Crore)

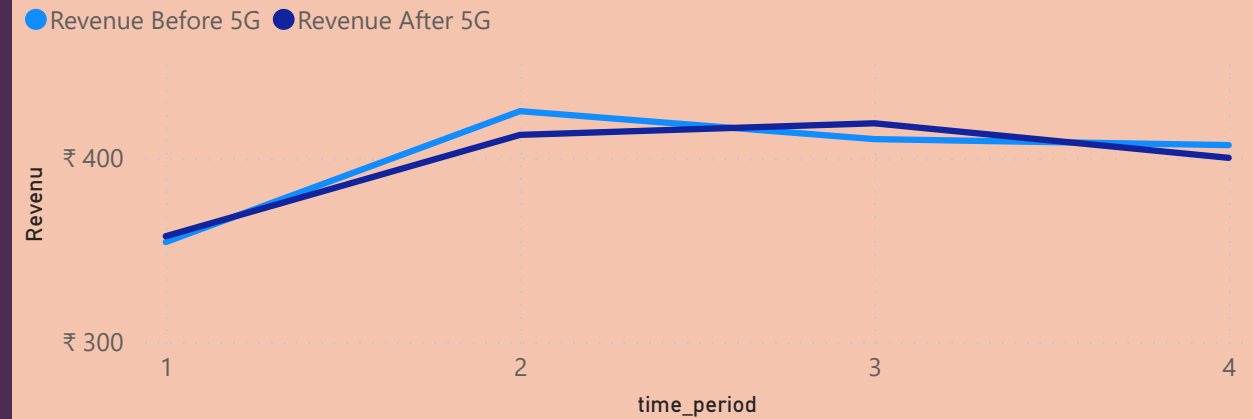
₹ 1,597.70

Average Revenue  
Difference

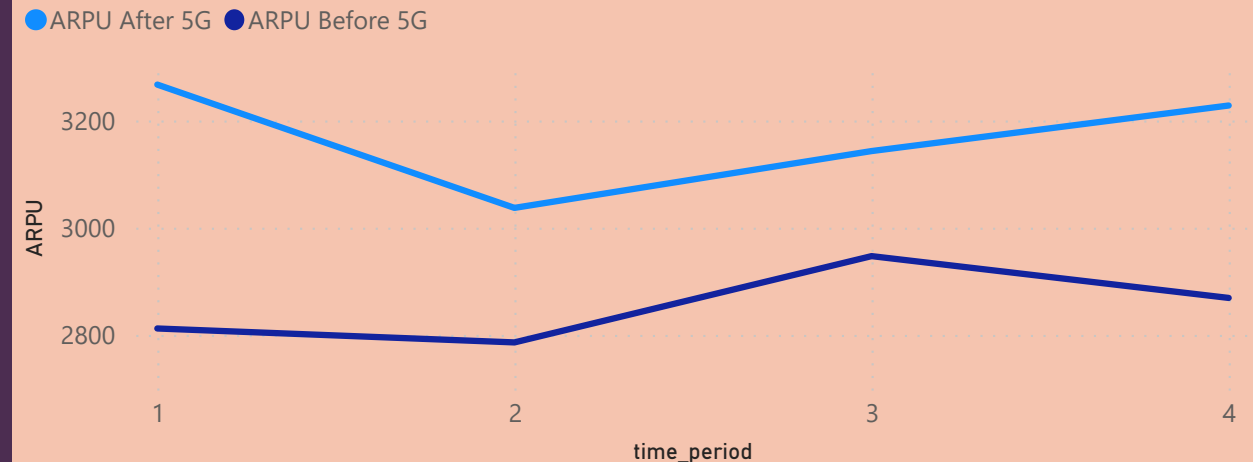
-0.51%

| city_name  | Avg Revenue | Avg Revenue Before 5G ( In Crore) | Avg Revenue After 5G ( In Crore) | Avg Revenue Diff |
|------------|-------------|-----------------------------------|----------------------------------|------------------|
| Ahmedabad  | ₹23.38      | ₹23.62                            | ₹23.15                           | ↓ -2.06%         |
| Bangalore  | ₹42.33      | ₹42.17                            | ₹42.49                           | ↑ 0.75%          |
| Chandigarh | ₹7.65       | ₹7.67                             | ₹7.63                            | ↓ -0.56%         |
| Chennai    | ₹37.05      | ₹37.53                            | ₹36.56                           | ↓ -2.66%         |
| Coimbatore | ₹11.42      | ₹11.42                            | ₹11.43                           | ↑ 0.11%          |
| Delhi      | ₹48.40      | ₹49.10                            | ₹47.71                           | ↓ -2.91%         |
| Gurgaon    | ₹6.83       | ₹6.78                             | ₹6.88                            | ↑ 1.49%          |
| Hyderabad  | ₹29.47      | ₹29.66                            | ₹29.28                           | ↓ -1.31%         |
| Jaipur     | ₹17.61      | ₹17.52                            | ₹17.70                           | ↑ 0.97%          |
| Kolkata    | ₹48.05      | ₹48.14                            | ₹47.96                           | ↓ -0.37%         |
| Lucknow    | ₹16.36      | ₹16.21                            | ₹16.50                           | ↑ 1.79%          |
| Mumbai     | ₹61.19      | ₹61.10                            | ₹61.29                           | ↑ 0.31%          |
| Patna      | ₹12.28      | ₹12.19                            | ₹12.37                           | ↑ 1.46%          |
| Pune       | ₹32.47      | ₹32.41                            | ₹32.53                           | ↑ 0.37%          |
| Raipur     | ₹3.94       | ₹3.92                             | ₹3.97                            | ↑ 1.13%          |

Revenue(In Crore) Vs First 4 month



ARPU Vs First 4 month



## City

Ahmedabad

Bangalore

Chandigarh

Chennai

Coimbatore

Delhi

Gurgaon

Hyderabad

Jaipur

Kolkata

Lucknow

Mumbai

Patna

Pune

Raipur

## Before / After 5G

After 5G

Before 5G

## Active Users

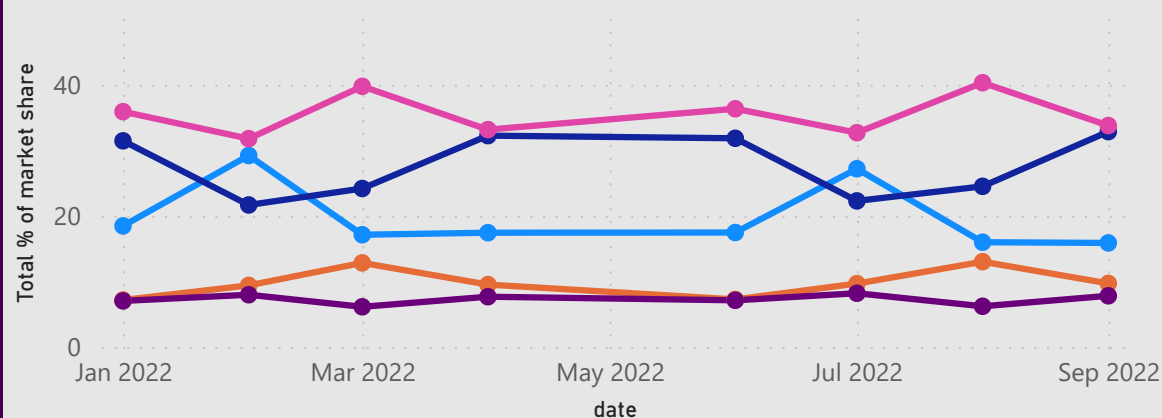
148.08

## Unsubscribed Users (In Lakh)

12.25

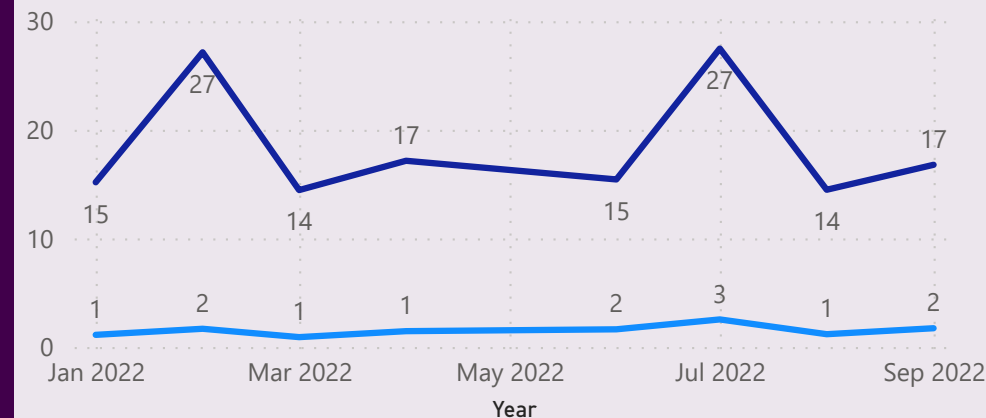
## Total % market of companies

company ● Atliqo ● Britel ● DADAFONE ● Others ● PIO

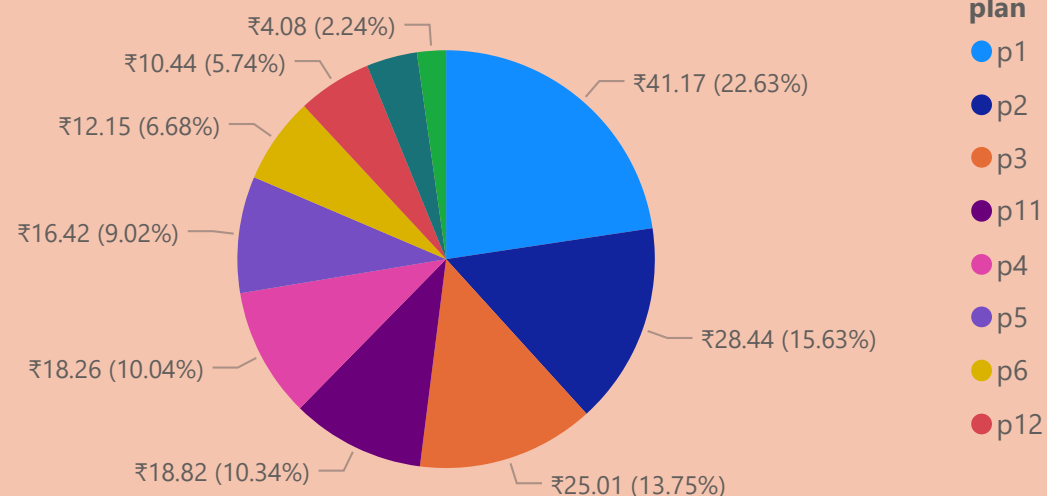


## Unsubscribed Users(x100000) by Month

● Sum of unsubscribed\_users\_lakhs ● Sum of active\_users\_lakhs



## Total revenue (In Crore) By Plan



## Top Plans

| plan | plan_description                                    |
|------|---|
| p1   | Smart Recharge Pack (2 GB / Day Combo For 3 months) |
| p11  | Ultra Fast Mega Pack (3GB / Day Combo For 80 days)  |
| p2   | Super Saviour Pack (1.5 GB / Day Combo For 56 days) |
| p3   | Elite saver Pack (1 GB/ Day) Valid: 28 Days         |
| p4   | Mini Data Saver Pack (500 MB/ Day) Valid: 20 Day    |