

# Credit Card Transaction Report

Q4

Q3

Q2

Q1

Week\_num2

All

Revenue

55M

Transaction  
Amount

45M

Total Interest

8M

Transactions  
Count

656K

Card_Category	Sum of Revenue	Sum of Total_Trans_Amt	Sum of Interest_Earned
---------------	----------------	------------------------	------------------------

Blue	46139398	36957875	6495888
------	----------	----------	---------

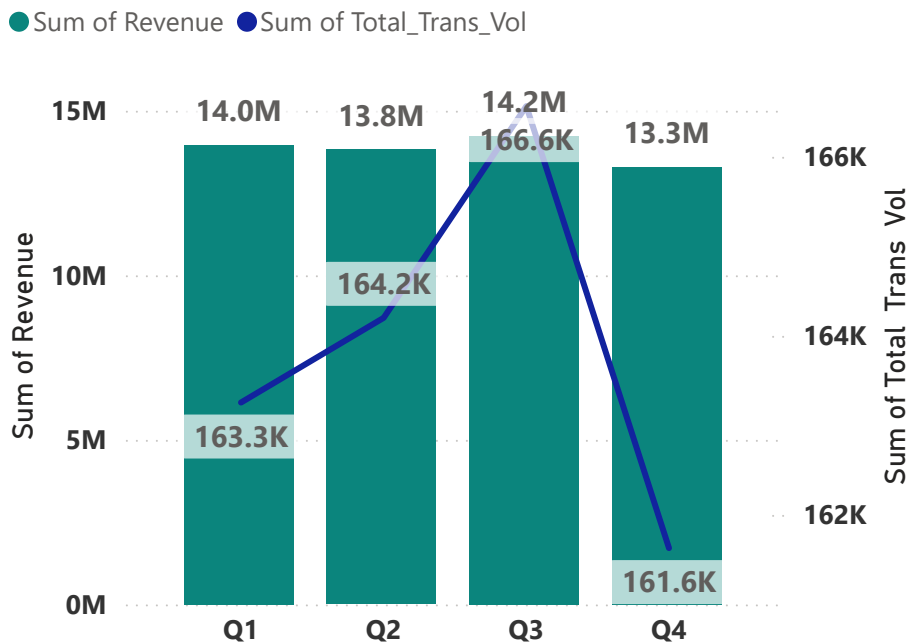
Gold	2454072	2024078	373784
------	---------	---------	--------

Platinum	1135608	953314	161629
----------	---------	--------	--------

Silver	5586332	4586746	812081
--------	---------	---------	--------

Total	55315410	44522013	7843382
-------	----------	----------	---------

QTR Revenue and Total Trans count



Swipe

Online

Chip

F

M

Silver

Gold

Blue

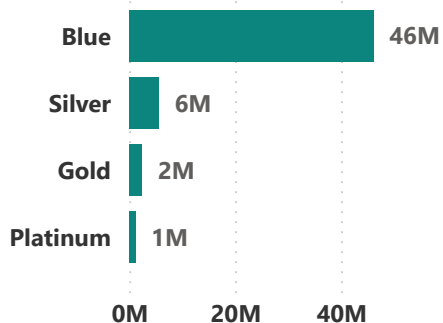
Platinum

Med

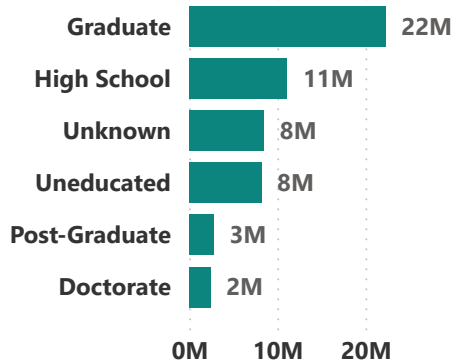
Low

High

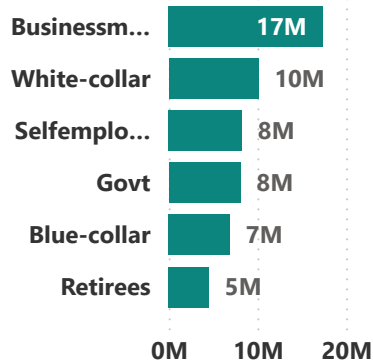
Revenue by card category  
Type



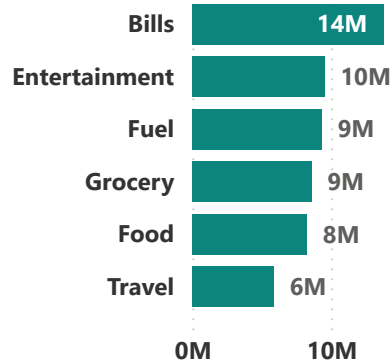
Revenue by Education Type



Revenue by Job Type



Revenue by Expenditure Type



Revenue by use chip Type

