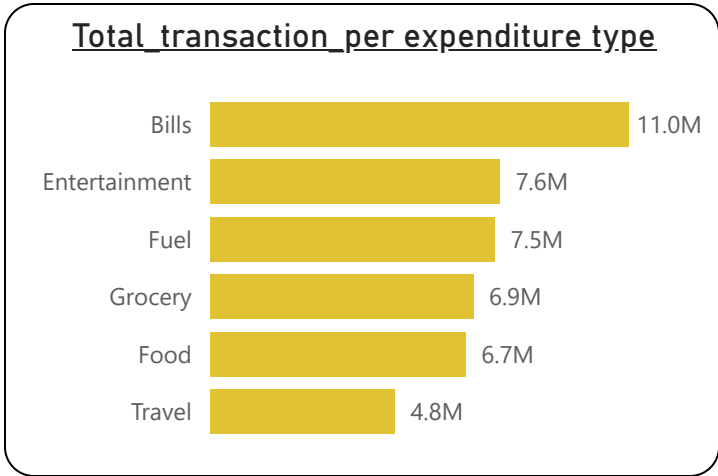
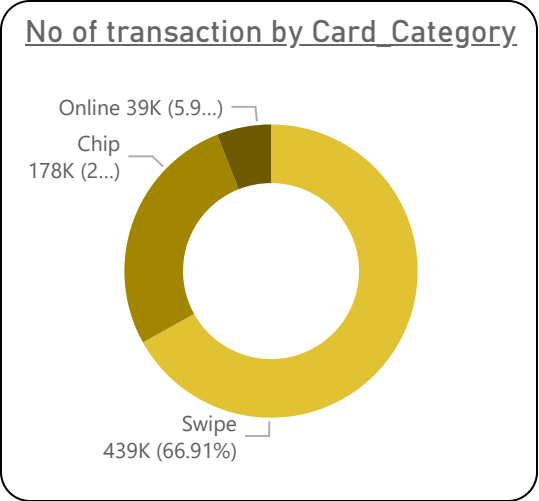
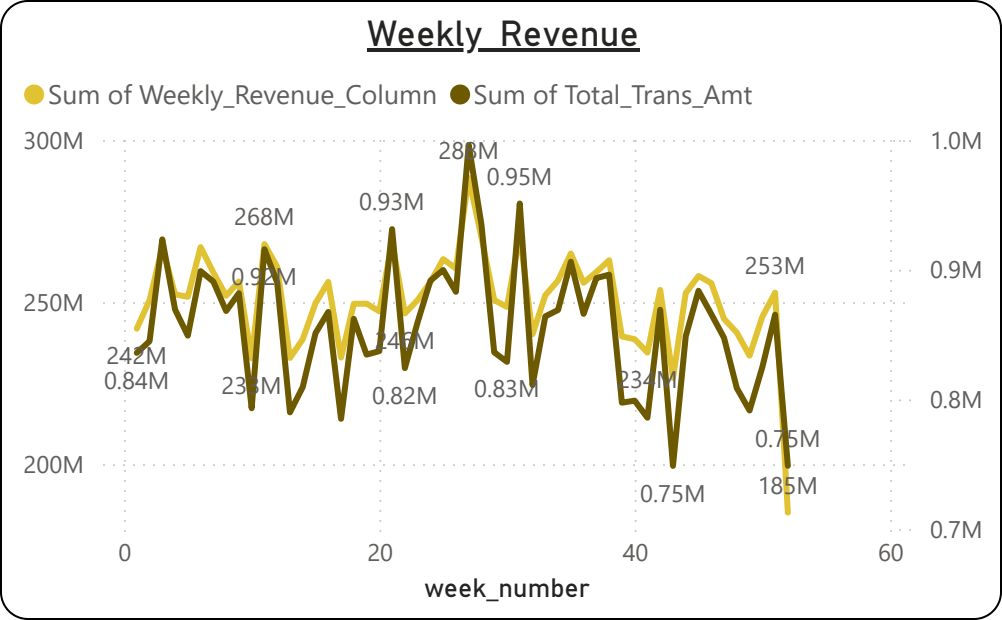
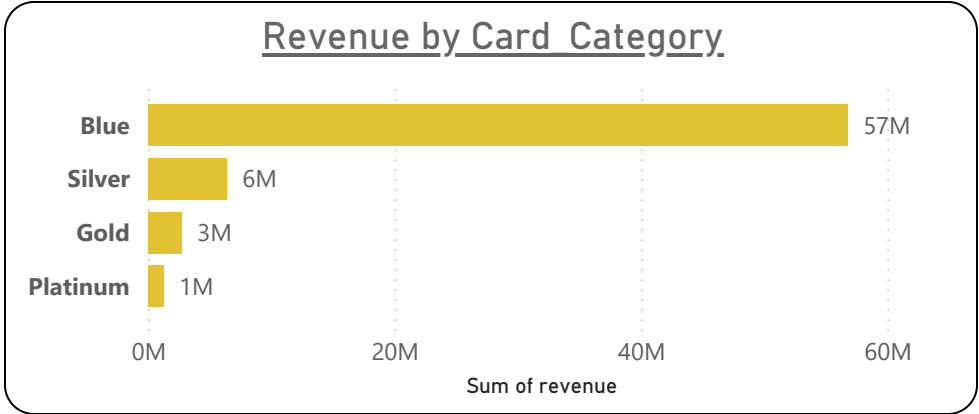
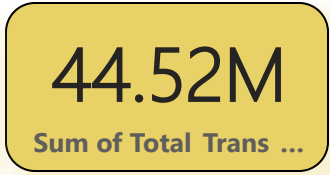






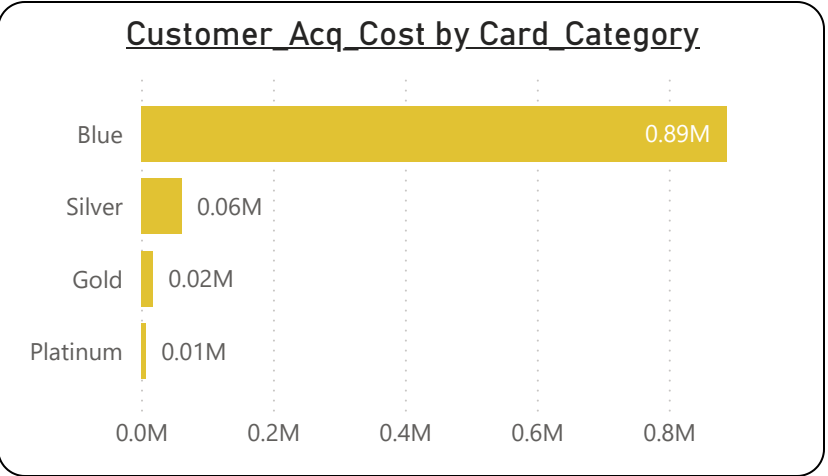
CREDIT CARD FININCIAL DASHBOARD



Card_Category	Sum of revenue	Sum of Total_Trans_Amt	Sum of Net_profit
Blue	5,67,56,322.74	36957875	91,81,522.74
Silver	63,72,915.28	4586746	9,99,586.28
Gold	27,11,103.16	2024078	4,29,994.16
Platinum	12,28,572.05	953314	1,82,294.05



Week_Num	wek_num2	Weekly_Revenue_Column	Sum of Total_Trans_Amt
Week-1	1	12,46,333.32	835767
Week-2	2	12,84,974.81	844739
Week-3	3	13,68,836.80	923367
Week-4	4	12,94,160.27	869235
Week-5	5	12,90,418.97	849078
Week-6	6	13,68,965.13	898867
Week-7	7	13,28,737.39	890756
Week-8	8	12,92,003.29	868091
Week-9	9	13,14,517.86	881861
Week-10	10	11,02,127.46	702000



MONTHLY CUSTOMER CREDIT CARD DASHBOARD

67.07M

Revenue

10.79M

Net_profit

7.84M

Interest_Earned

10.11K

Total customer

44.5M

Total_Trans_Amt

Silver

Blue

Gold

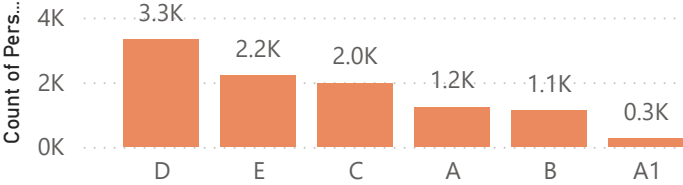
Platinum

Customer_Job	Sum of revenue	Sum of Total_Trans_Amt	Sum of Net_profit
Businessman	1,96,22,336.31	14285412	31,02,420.31
White-collar	1,18,94,262.93	8221742	18,92,913.93
Selfemployeed	1,13,09,248.81	6395026	18,66,731.81
Govt	98,50,928.37	6507875	16,03,826.37
Blue-collar	87,46,015.57	5488838	14,15,440.57
Retirees	56,46,121.24	3623120	9,12,064.24

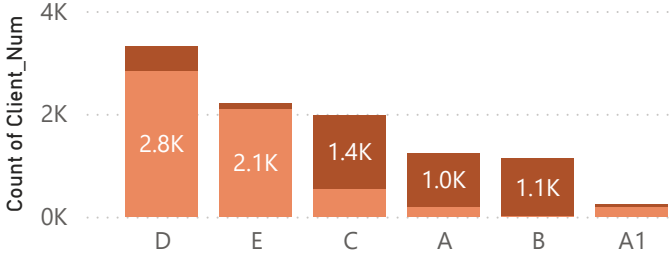
F

M

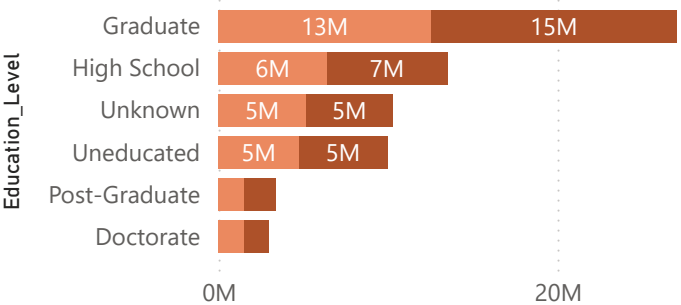
Personal_loan by income_catgry(customer count)



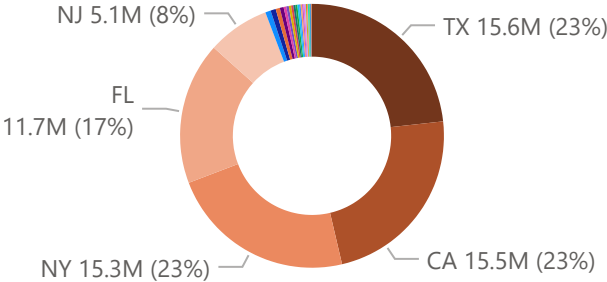
No of Client Num in income_catgry.



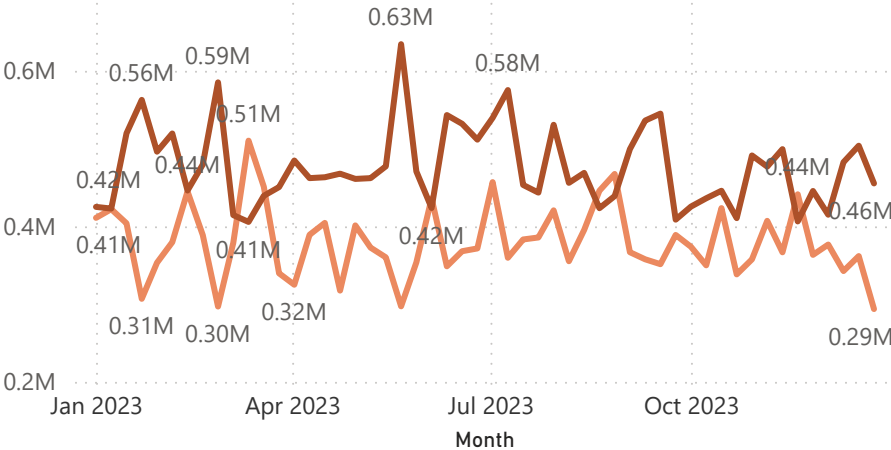
Revenue by Education Level



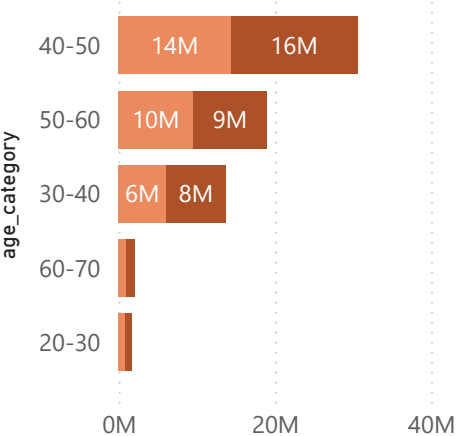
State wise revenue



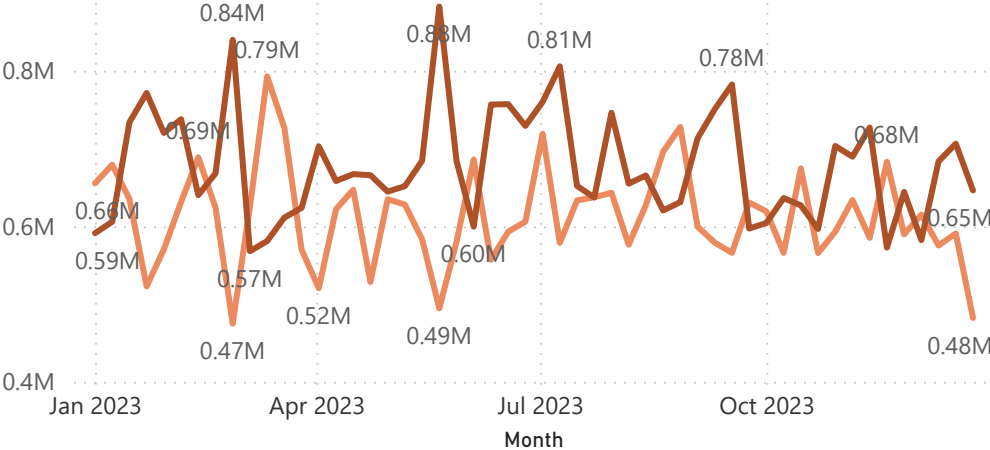
Monthly transaction based on gender



revenue by age_category



Monthly Revenue based on gender



FORECAST OF REVENUE

Silver

Blue

Gold

Platinum

Weekly Revenue

