

# blinkit

India's Last Minute App

## Outlet Location

All

## Outlet Size

All

## Item Type

All

\$1.20M  
TOTAL SALES



3.9  
AVG RATINGS



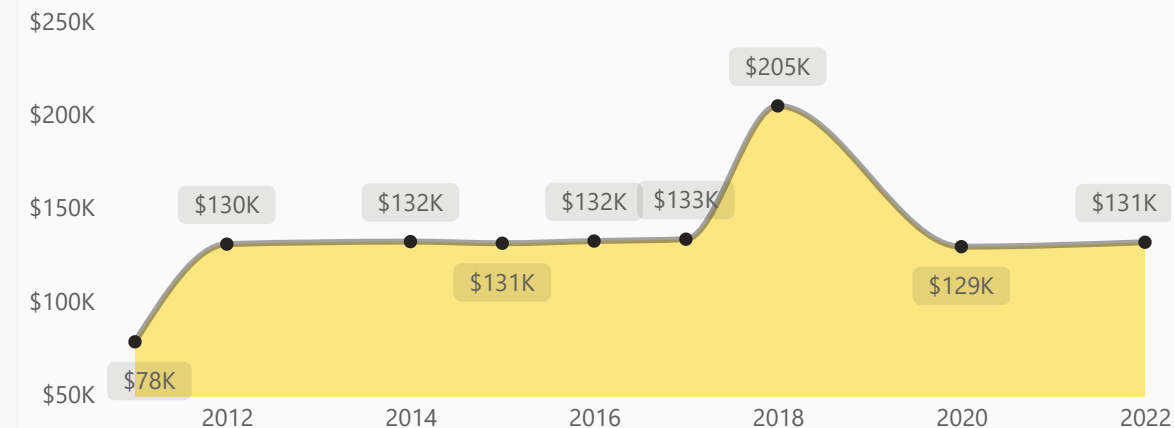
8523  
NO. OF ITEMS



141  
AVG SALES

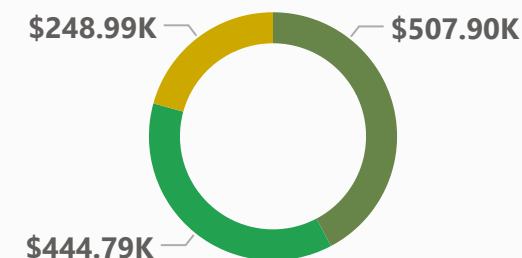


## Outlet Establishment

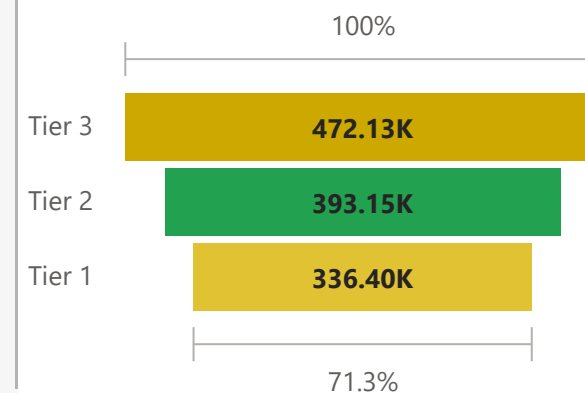


## Outlet Size

Medium Small High



## Outlet Location



## Metrics

Total Sales

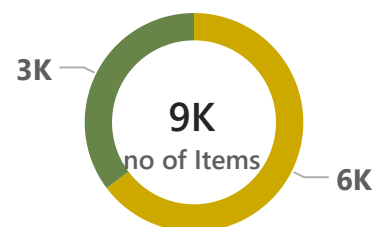
Avg Sales

no of Items

Avg Rating

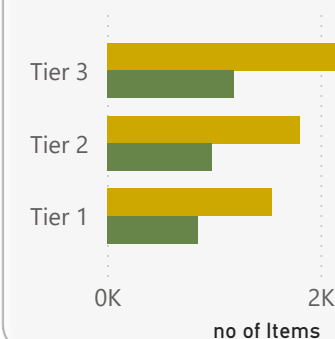
## Fat Content

Low fat Regular

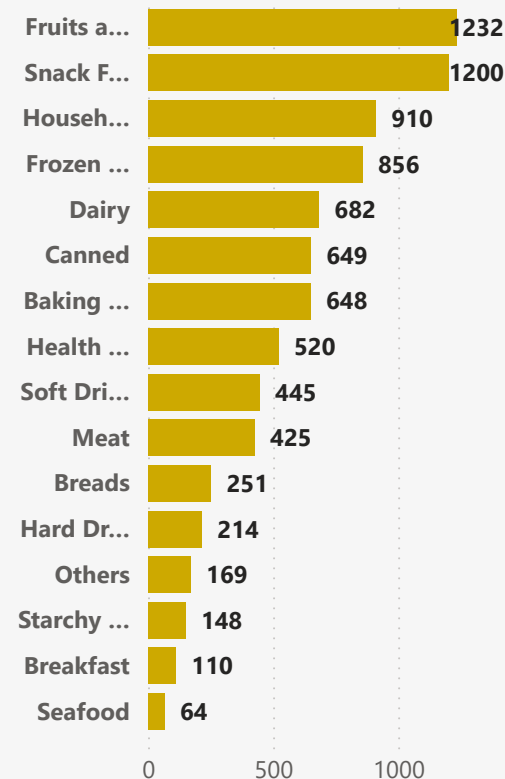


## Fat By Outlet

Item ... Low fat Regular



## no of Items by Item Type



## Outlet Type

Outlet Type	Total Sales	no of Items	Avg Sales	Avg Rating	Item Visibility
Supermarket Type2	\$131K	928	142	3.9	56.62
Grocery Store	\$152K	1083	140	3.9	113.57
Supermarket Type1	\$788K	5577	141	3.9	338.65
Supermarket Type3	\$131K	935	140	3.9	54.80