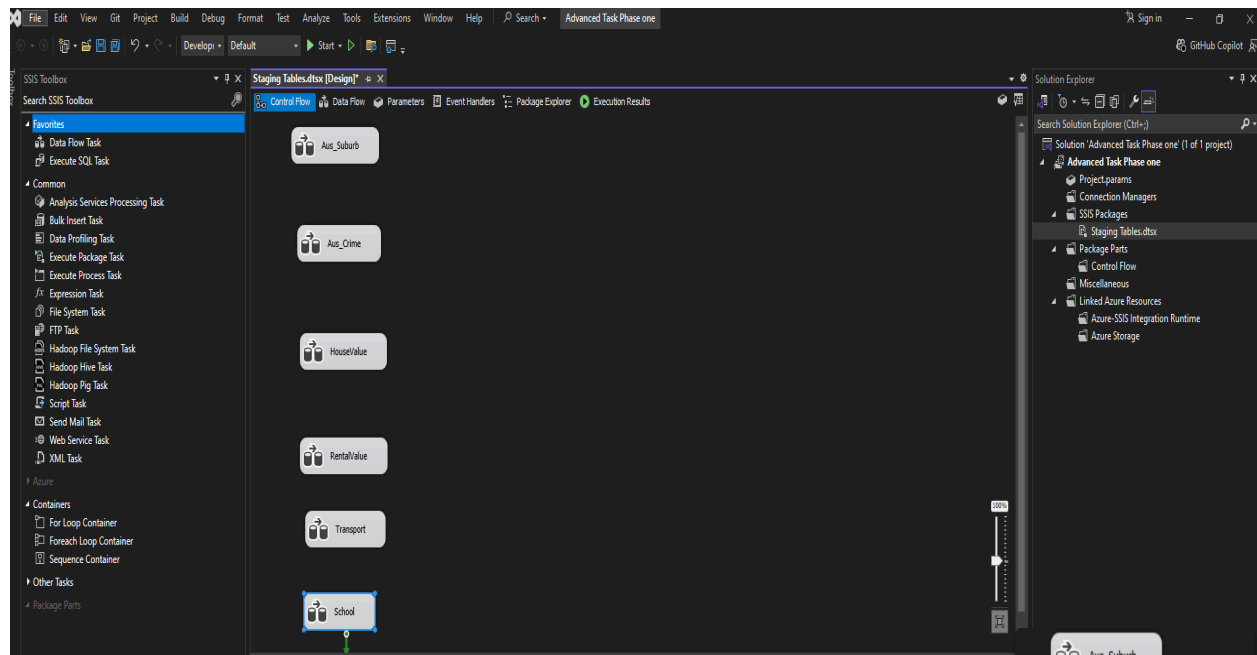
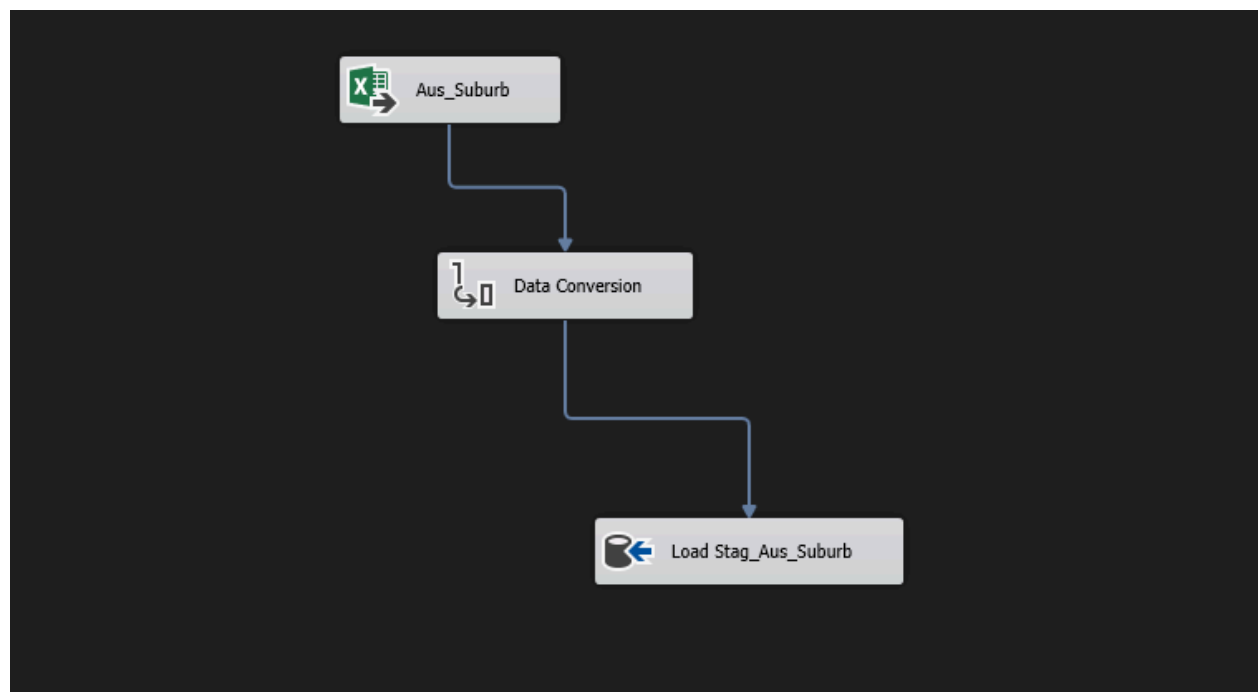
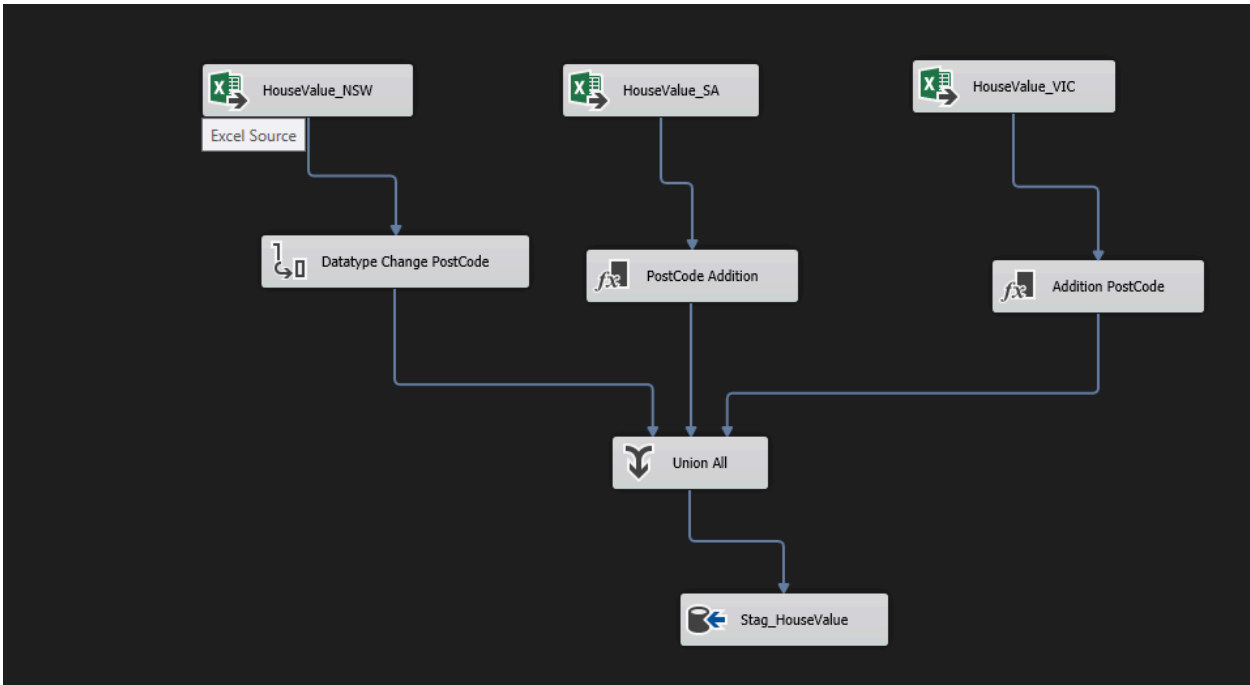
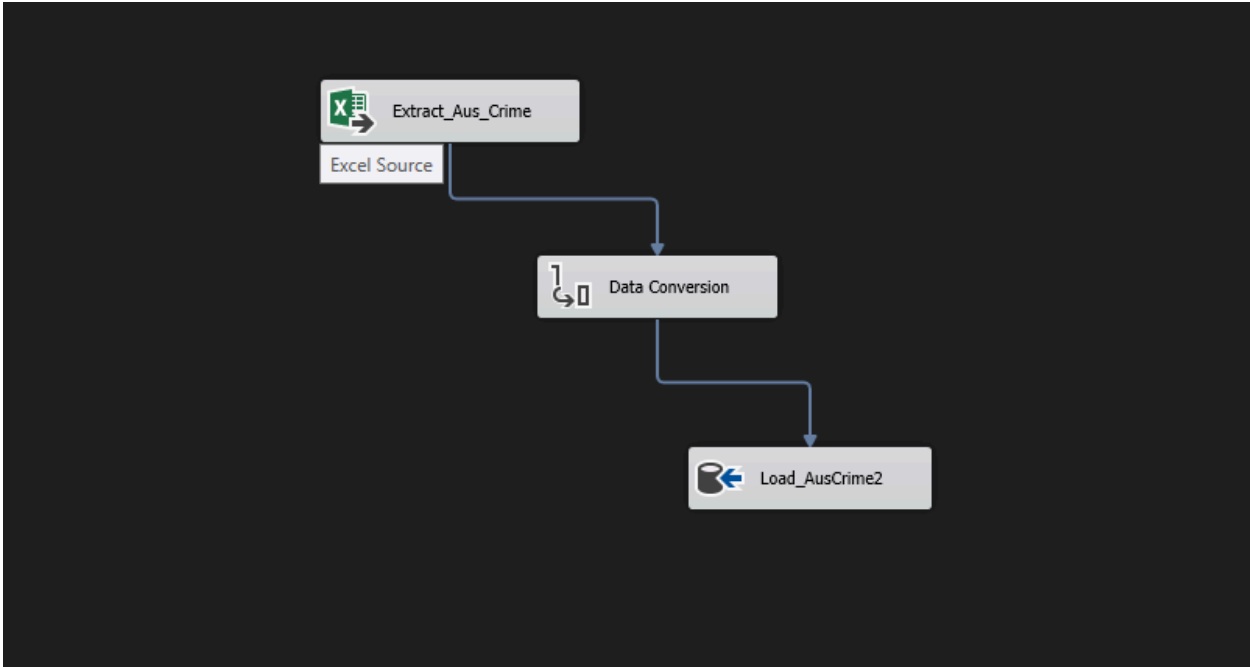
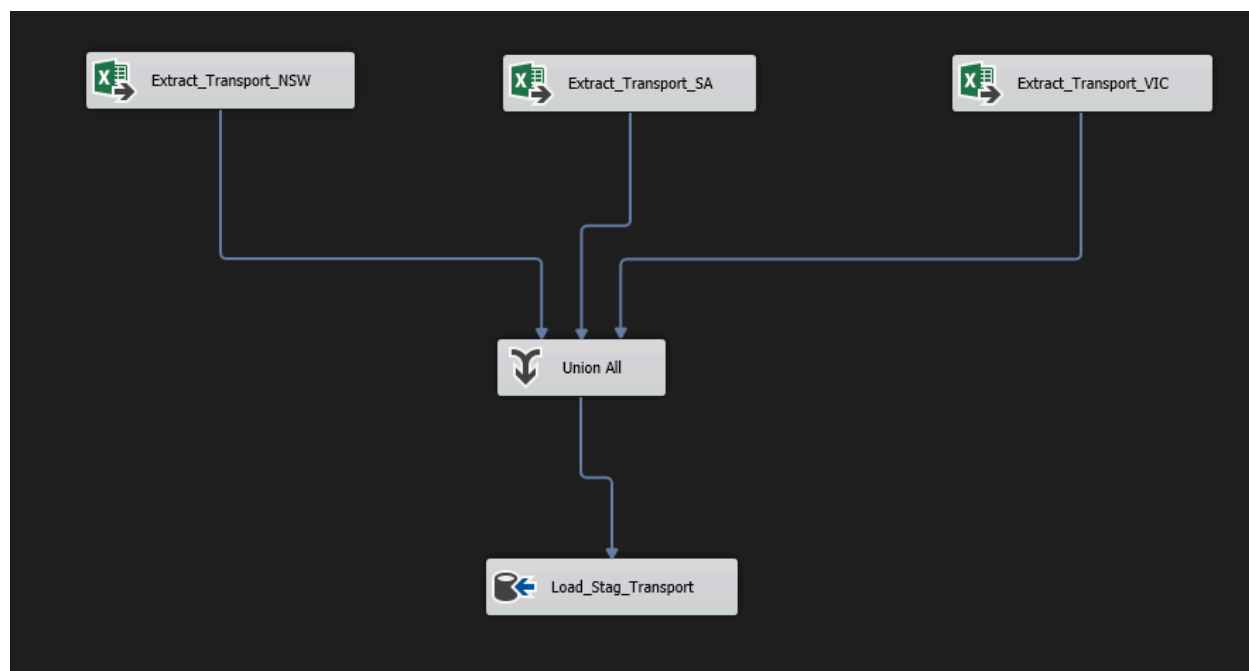
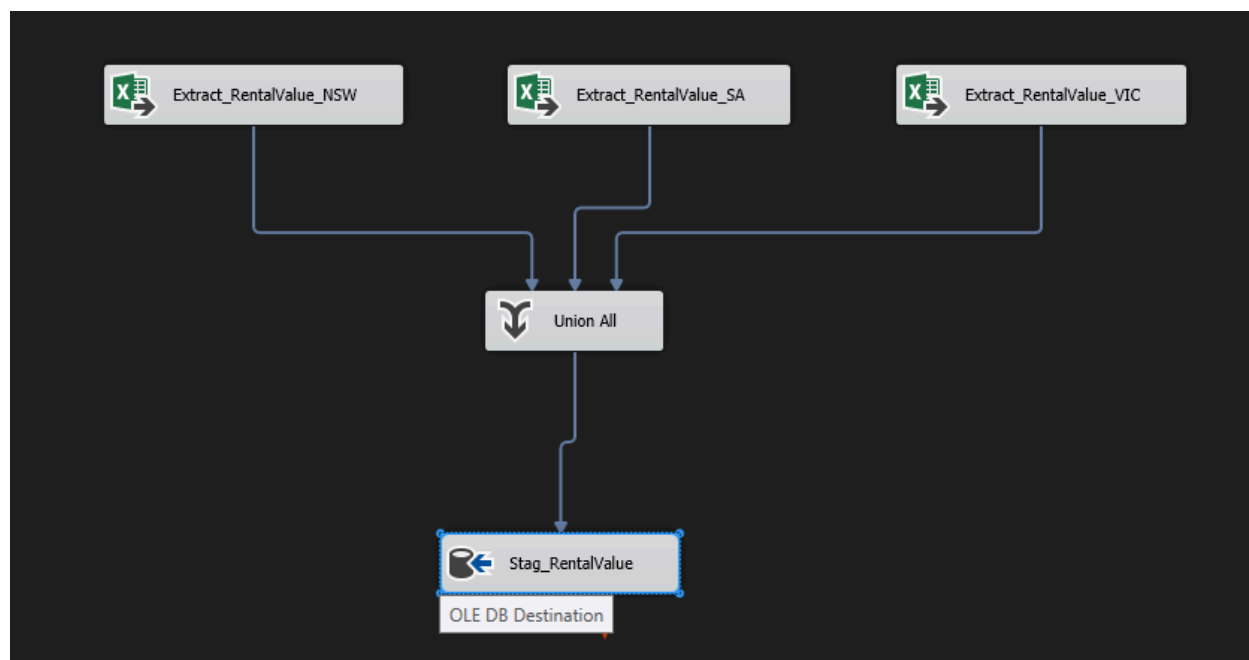


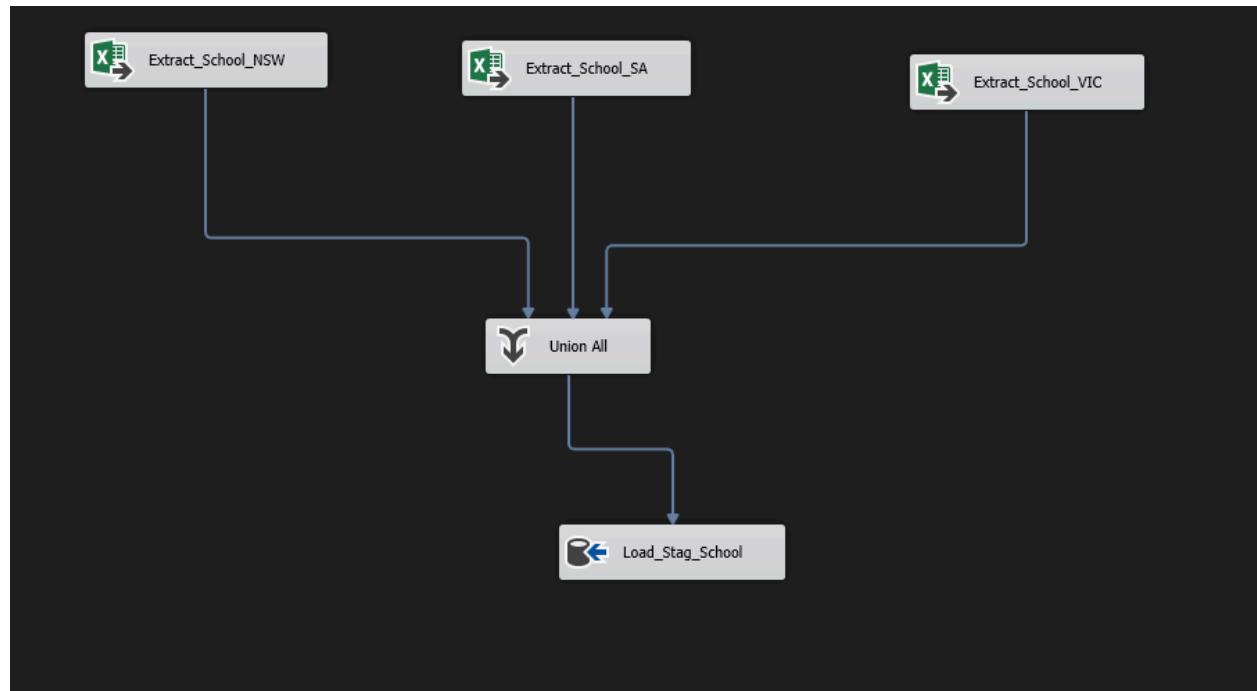
ETL for Staging Tables (Six Tables: Stag_Aus_Suburb, Stag_Aus_Crime, Stag_HouseVaue, Stag_RentalValue, Stag_Transport, Stag_School)



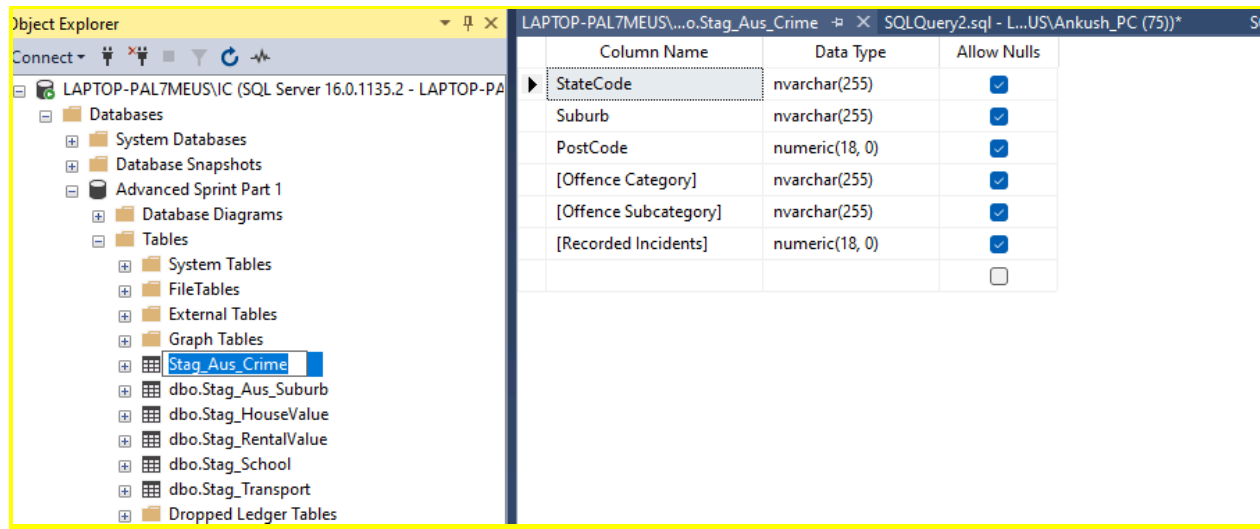






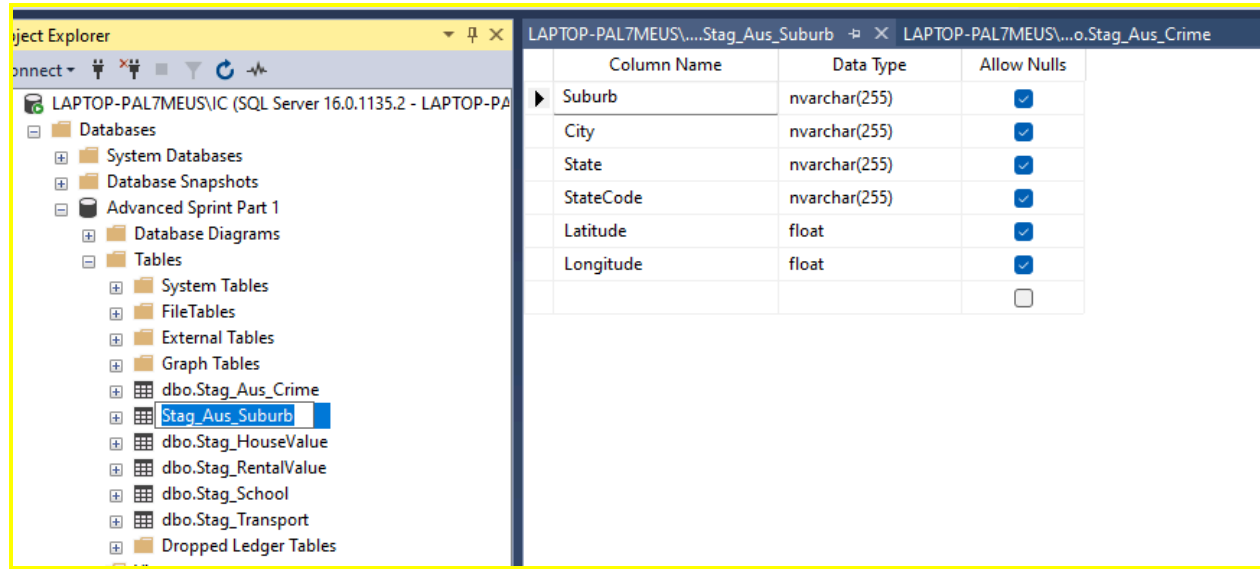


Structure of Six Staging Tables in SQL Server



The screenshot shows the SQL Server Enterprise Manager interface. On the left, the Object Explorer displays the database structure for 'LAPTOP-PAL7MEUS\IC (SQL Server 16.0.1135.2 - LAPTOP-PA...'. The 'Tables' folder is expanded, and 'Stag_Aus_Crime' is selected. On the right, the 'SQLQuery2.sql - L...US\Ankush_PC (75))' window displays the table structure for 'Stag_Aus_Crime'.






Column Name	Data Type	Allow Nulls
StateCode	nvarchar(255)	<input checked="" type="checkbox"/>
Suburb	nvarchar(255)	<input checked="" type="checkbox"/>
PostCode	numeric(18, 0)	<input checked="" type="checkbox"/>
[Offence Category]	nvarchar(255)	<input checked="" type="checkbox"/>
[Offence Subcategory]	nvarchar(255)	<input checked="" type="checkbox"/>
[Recorded Incidents]	numeric(18, 0)	<input checked="" type="checkbox"/>
		<input type="checkbox"/>



The screenshot shows the SQL Server Enterprise Manager interface. On the left, the Object Explorer displays the database structure for 'LAPTOP-PAL7MEUS\IC (SQL Server 16.0.1135.2 - LAPTOP-PA...'. The 'Tables' folder is expanded, and 'Stag_Aus_Suburb' is selected. On the right, the 'SQLQuery2.sql - L...US\Ankush_PC (75))' window displays the table structure for 'Stag_Aus_Suburb'.

Column Name	Data Type	Allow Nulls
Suburb	nvarchar(255)	<input checked="" type="checkbox"/>
City	nvarchar(255)	<input checked="" type="checkbox"/>
State	nvarchar(255)	<input checked="" type="checkbox"/>
StateCode	nvarchar(255)	<input checked="" type="checkbox"/>
Latitude	float	<input checked="" type="checkbox"/>
Longitude	float	<input checked="" type="checkbox"/>
		<input type="checkbox"/>

Object Explorer

connect     

LAPTOP-PAL7MEUS\IC (SQL Server 16.0.1135.2 - LAPTOP-PA

Databases

System Databases

Database Snapshots

Advanced Sprint Part 1

Database Diagrams

Tables

System Tables

FileTables

External Tables

Graph Tables

dbo.Stag_Aus_Crime

dbo.Stag_Aus_Suburb

dbo.Stag_HouseValue

dbo.Stag_RentalValue







dbo.Stag_School

LAPTOP-PAL7MEUS\....Stag_HouseValue

LAPTOP-PAL7MEUS\....Sta

Column Name	Data Type	Allow Nulls
StateCode	nvarchar(255)	<input checked="" type="checkbox"/>
Suburb	nvarchar(255)	<input checked="" type="checkbox"/>
HouseValue	float	<input checked="" type="checkbox"/>
PostCode	nvarchar(50)	<input checked="" type="checkbox"/>
		<input type="checkbox"/>

Object Explorer

Connect      

LAPTOP-PAL7MEUS\IC (SQL Server 16.0.1135.2 - LAPTOP-PA

Databases

System Databases

Database Snapshots

Advanced Sprint Part 1

Database Diagrams

Tables

System Tables

FileTables

External Tables

Graph Tables

dbo.Stag_Aus_Crime

dbo.Stag_Aus_Suburb

dbo.Stag_HouseValue

dbo.Stag_RentalValue

dbo.Stag_School

dbo.Stag_Transport

LAPTOP-PAL7MEUS\I....Stag_RentalValue

LAPTOP-PAL7MEUS

Column Name	Data Type	Allow Nulls
StateCode	nvarchar(255)	<input checked="" type="checkbox"/>
Suburb	nvarchar(255)	<input checked="" type="checkbox"/>
RentalHouseType	nvarchar(255)	<input checked="" type="checkbox"/>
RentalAmount	float	<input checked="" type="checkbox"/>
		<input type="checkbox"/>

Object Explorer			
LAPTOP-PAL7MEUS\IC (SQL Server 16.0.1135.2 - LAPTOP-PA			
<div> Databases System Databases Database Snapshots Advanced Sprint Part 1 Database Diagrams Tables System Tables FileTables External Tables Graph Tables dbo.Stag_Aus_Crime dbo.Stag_Aus_Suburb dbo.Stag_HouseValue dbo.Stag_RentalValue dbo.Stag_School dbo.Stag_Transport Dropped Ledger Tables </div>			
LAPTOP-PAL7MEUS\...- dbo.Stag_School		LAPTOP-PAL7MEUS\	
Column Name	Data Type	Allow Nulls	
StateCode	nvarchar(255)	<input checked="" type="checkbox"/>	
Suburb	nvarchar(255)	<input checked="" type="checkbox"/>	
PostCode	float	<input checked="" type="checkbox"/>	
SchoolCode	float	<input checked="" type="checkbox"/>	
SchoolName	nvarchar(255)	<input checked="" type="checkbox"/>	
SchoolType	nvarchar(255)	<input checked="" type="checkbox"/>	
Address	nvarchar(255)	<input checked="" type="checkbox"/>	
		<input type="checkbox"/>	

Object Explorer			
LAPTOP-PAL7MEUS\IC (SQL Server 16.0.1135.2 - LAPTOP-PA			
<div> Databases System Databases Database Snapshots Advanced Sprint Part 1 Database Diagrams Tables System Tables FileTables External Tables Graph Tables dbo.Stag_Aus_Crime dbo.Stag_Aus_Suburb dbo.Stag_HouseValue dbo.Stag_RentalValue dbo.Stag_School dbo.Stag_Transport Dropped Ledger Tables </div>			
LAPTOP-PAL7MEUS\...-dbo.Stag_Transport		LAPTOP-PAL7MEUS\...- d	
Column Name	Data Type	Allow Nulls	
StateCode	nvarchar(255)	<input checked="" type="checkbox"/>	
Suburb	nvarchar(255)	<input checked="" type="checkbox"/>	
StopName	nvarchar(255)	<input checked="" type="checkbox"/>	
Mode	nvarchar(255)	<input checked="" type="checkbox"/>	
Stop_Latitude	float	<input checked="" type="checkbox"/>	
Stop_Longitude	float	<input checked="" type="checkbox"/>	
		<input type="checkbox"/>	