

- ☐ Show data download links
- ☐ Ignore outliers in chart scaling

Tooltip sorting method: default

Smoothing



Horizontal Axis

STEP

RELATIVE

WALL

Runs

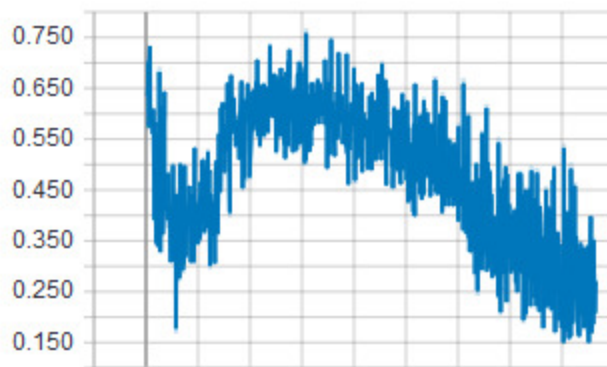
Write a regex to filter runs

Filter tags (regular expressions supported)

batch

discriminator_loss_1


discriminator_loss_1



- ☐ Show data download links
- ☐ Ignore outliers in chart scaling

Tooltip sorting method: default

Smoothing



Horizontal Axis

STEP

RELATIVE

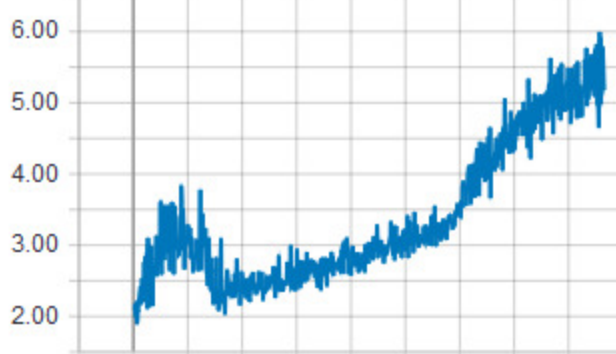
WALL

Runs

Write a regex to filter runs

- ☐ bak
- ☒ .

generator_loss_GAN



Name	Smoothed	Value	Step	Time	Relative
generator_loss_3.215	3.215	3.212	280.2k	Tue Aug 14, 17:36:17	1d 22h 21m 6

generator_loss_L1

