

1		2		3		4		5			
A											A
B											B
C											C
D											D
1		2		3		4		5			

Sheet: 120V

File: 120.sch

Sheet: 208V

File: 208.sch

BOTH CIRCUIT EARTHS
ARE TIED TO CHASSIS
(AND EACH-OTHER)

Sheet: /
File: power-distribtuion.sch

Title:

Size: USLetter | Date: 2021-04-02
KiCad E.D.A. | kicad 5.1.8+dfsg1-1+b1

Rev:
Id: 1/3


Sheet: 120V



File: 120.sch

BOTH CIRCUIT EARTHS
ARE TIED TO CHASSIS
(AND EACH-OTHER)

Sheet: 208V



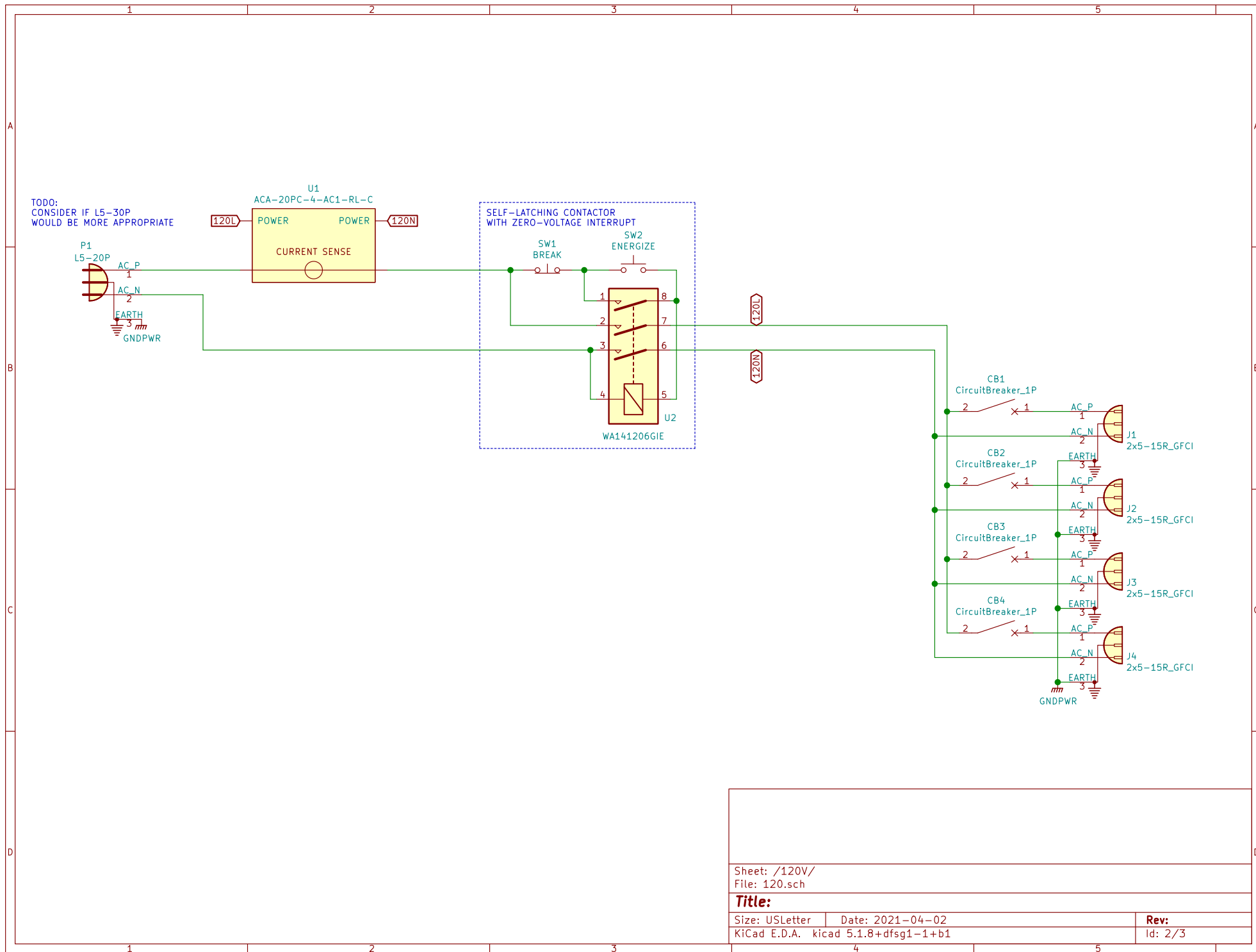
File: 208.sch

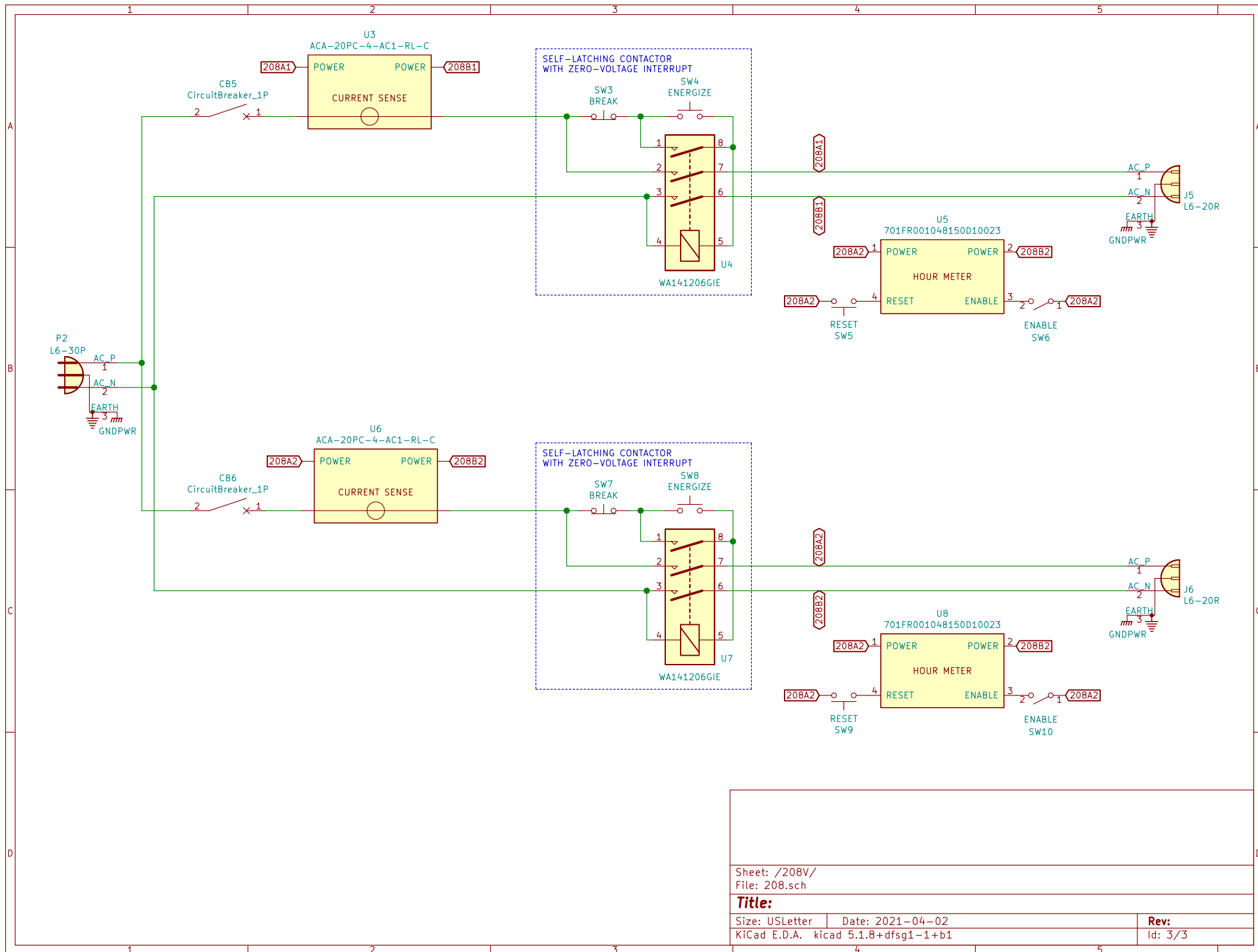
Sheet: /
File: power-distribtuion.sch

Title:

Size: USLetter Date: 2021-04-02
KiCad E.D.A. kicad 5.1.8+dfsg1-1+b1

Rev:
Id: 1/3





Sheet: /208V/
File: 208.sch

Title:

Size: USLetter Date: 2021-04-02
KiCad E.D.A. kicad 5.1.8+dfsg1-1+b1

Rev:
Id: 3/3