

# Cucumber Report

22.Haz.2022 20:18:03

**Start : Haz 22, 8:17:54.261 PM**

**End : Haz 22, 8:18:02.549 PM**

**Duration : 8.288 s**

*Features*

*Scenarios*

*Steps*

**PASSED - 1**

**FAILED - 0**

**SKIPPED - 0**

**PASSED - 2**

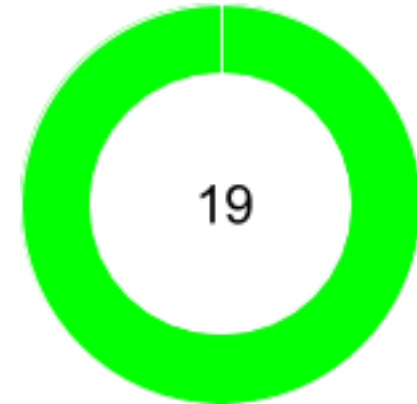
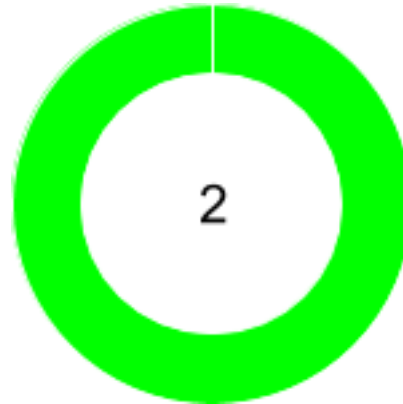
**FAILED - 0**

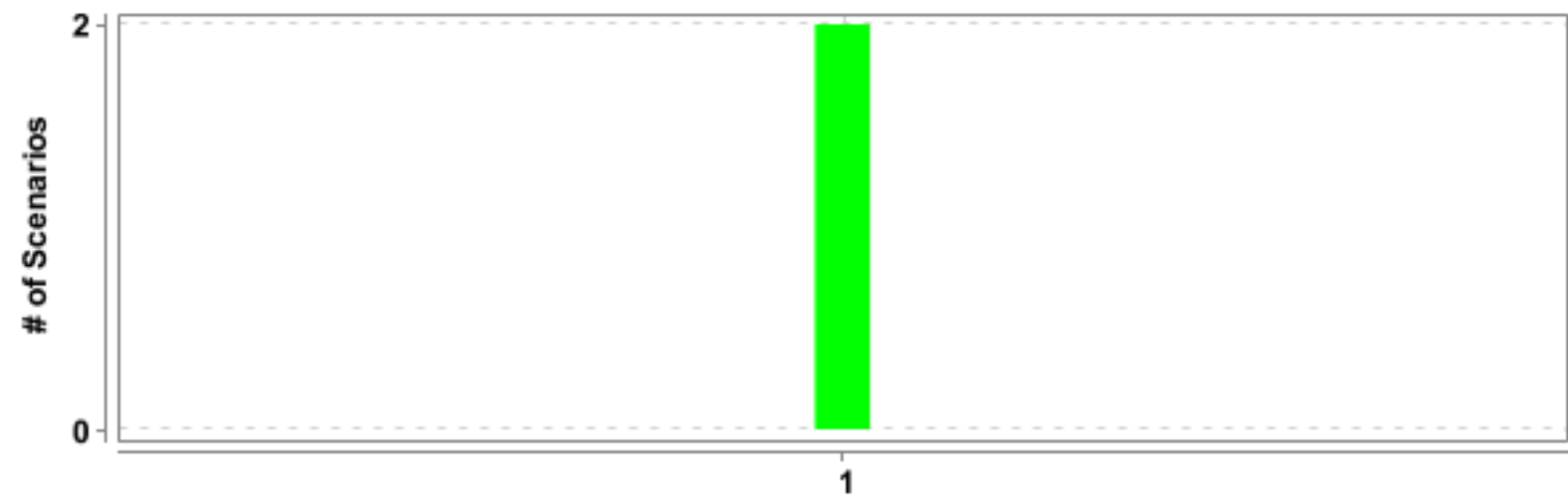
**SKIPPED - 0**

**PASSED - 19**

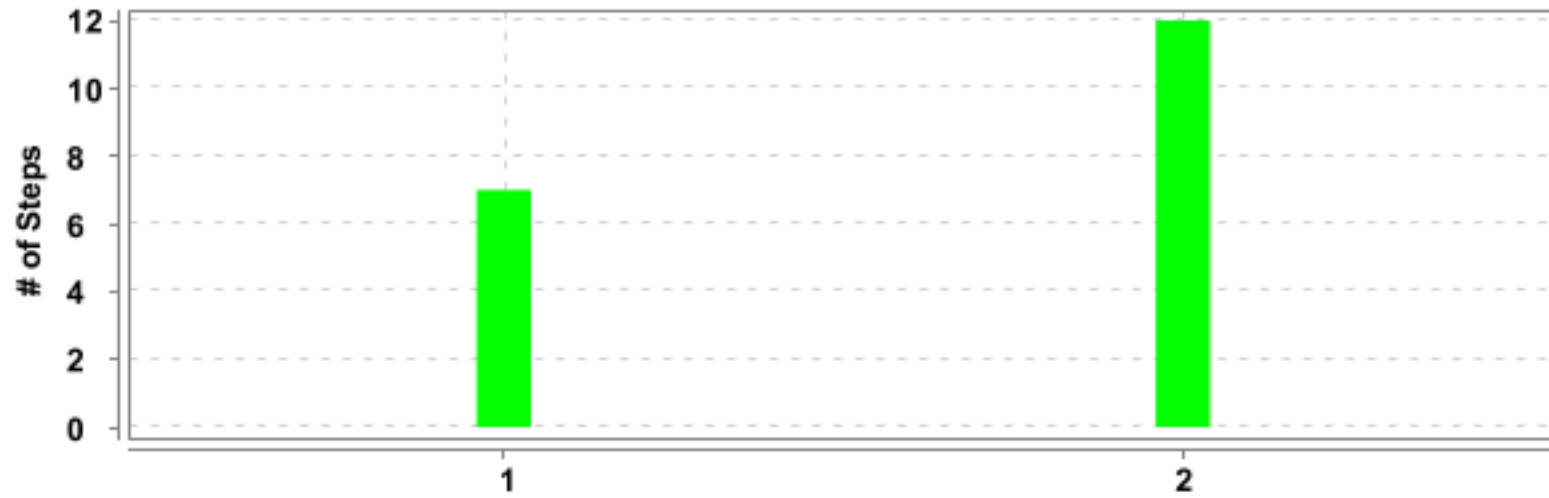
**FAILED - 0**

**SKIPPED - 0**




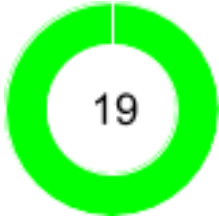


#	Feature Name	T	P	F	S	Duration
1	Select Product	2	2	0	0	8.288 s

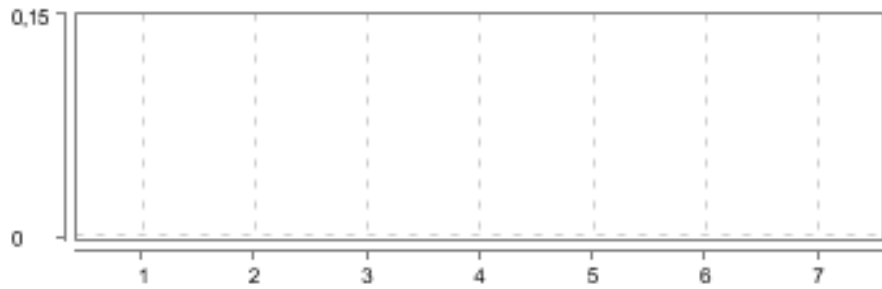



#	Feature Name	Scenario Name	T	P	F	S	Duration
1	<u>Select Product</u>	<u>Login Scenario</u>	7	7	0	0	4.548 s
2	<u>Select Product</u>	<u>Product Filter Scenario</u>	12	12	0	0	3.701 s

**Select Product**

<b>PASSED</b>	<b>DURATION - 8.288 s</b>	<b>Scenarios</b>		<b>Steps</b>	
/ 8:17:54.261 PM // 8:18:02.549 PM /		Total - 2		Total - 19	
		Pass - 2		Pass - 19	
		Fail - 0		Fail - 0	
		Skip - 0		Skip - 0	

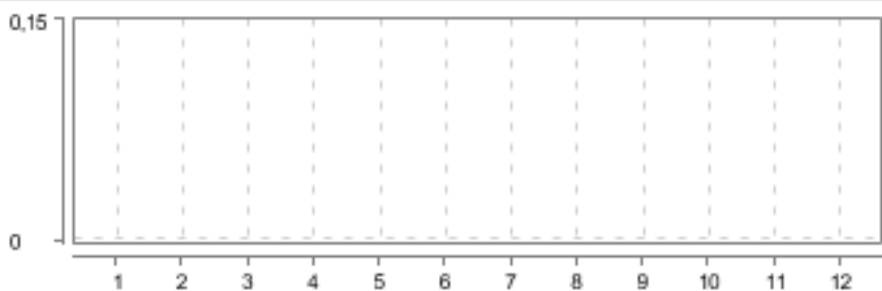

**Login Scenario**

<div>PASSED</div> <div>DURATION - 4.548 s</div>	<div></div>	<div>Steps</div> <div>Total - 7</div> <div>Pass - 7</div> <div>Fail - 0</div> <div>Skip - 0</div>	<div></div>
<div>/ 8:17:54.267 PM // 8:17:58.815 PM /</div>			
<div>Select Product</div>			
<div>@SelectProduct @login @Product</div>			

#	Step / Hook Details	Status	Duration
1	Given The user should see LCW page	PASSED	0.000 s
	BEFORE_STEP - util.Hooks.beforeStep()	PASSED	0.000 s
2	When The user should click Login button	PASSED	0.000 s
	AFTER_STEP - util.Hooks.afterStep()	PASSED	0.000 s
	BEFORE_STEP - util.Hooks.beforeStep()	PASSED	0.000 s
3	Then The user should see login Page	PASSED	0.000 s
	AFTER_STEP - util.Hooks.afterStep()	PASSED	0.000 s
	BEFORE_STEP - util.Hooks.beforeStep()	PASSED	0.000 s
4	And The user should sendkey e-mail text box "uygnerenn@gmail.com"	PASSED	0.000 s
	AFTER_STEP - util.Hooks.afterStep()	PASSED	0.000 s
	BEFORE_STEP - util.Hooks.beforeStep()	PASSED	0.000 s
5	And The user should sendkey password text box "123lcw"	PASSED	0.000 s
	AFTER_STEP - util.Hooks.afterStep()	PASSED	0.000 s
	BEFORE_STEP - util.Hooks.beforeStep()	PASSED	0.000 s
6	And The user should click in login page login button	PASSED	0.000 s
	AFTER_STEP - util.Hooks.afterStep()	PASSED	0.000 s

#	Step / Hook Details	Status	Duration
	BEFORE_STEP - util.Hooks.beforeStep()	PASSED	0.000 s
7	And The user should see true account	PASSED	0.000 s
	AFTER_STEP - util.Hooks.afterStep()	PASSED	0.000 s

### Product Filter Scenario

PASSED	DURATION - 3.701 s		Steps Total - 12 Pass - 12 Fail - 0 Skip - 0	
/ 8:17:58.848 PM // 8:18:02.549 PM /				
Select Product				
@SelectProduct @ProductSelection @Product				

#	Step / Hook Details	Status	Duration
1	Given The user should see LCW page	PASSED	0.000 s
	BEFORE_STEP - util.Hooks.beforeStep()	PASSED	0.000 s
2	When The user should click kadın-giyim-bluz button	PASSED	0.000 s
	AFTER_STEP - util.Hooks.afterStep()	PASSED	0.000 s
	BEFORE_STEP - util.Hooks.beforeStep()	PASSED	0.000 s
3	Then The user should see Bluz Modelleri Page	PASSED	0.000 s
	AFTER_STEP - util.Hooks.afterStep()	PASSED	0.000 s
	BEFORE_STEP - util.Hooks.beforeStep()	PASSED	0.000 s
4	Then The user should click Siyah colour filter	PASSED	0.000 s
	AFTER_STEP - util.Hooks.afterStep()	PASSED	0.000 s
	BEFORE_STEP - util.Hooks.beforeStep()	PASSED	0.000 s
5	Then The user should click Product	PASSED	0.000 s
	AFTER_STEP - util.Hooks.afterStep()	PASSED	0.000 s
	BEFORE_STEP - util.Hooks.beforeStep()	PASSED	0.000 s
6	Then The user should see "LCW CASUAL Bisiklet Yaka Parlak Görünümlü Uzun Kollu Tül Kadın Bluz"	PASSED	0.000 s
	AFTER_STEP - util.Hooks.afterStep()	PASSED	0.000 s
	BEFORE_STEP - util.Hooks.beforeStep()	PASSED	0.000 s
7	Then The user should click Sepetim Button	PASSED	0.000 s
	AFTER_STEP - util.Hooks.afterStep()	PASSED	0.000 s
	BEFORE_STEP - util.Hooks.beforeStep()	PASSED	0.000 s

#	Step / Hook Details	Status	Duration
8	Then The user should see "Bluz"	PASSED	0.000 s
	AFTER_STEP - util.Hooks.afterStep()	PASSED	0.000 s
	BEFORE_STEP - util.Hooks.beforeStep()	PASSED	0.000 s
9	Then The user should see "M"	PASSED	0.000 s
	AFTER_STEP - util.Hooks.afterStep()	PASSED	0.000 s
	BEFORE_STEP - util.Hooks.beforeStep()	PASSED	0.000 s
10	Then The user should see "1"	PASSED	0.000 s
	AFTER_STEP - util.Hooks.afterStep()	PASSED	0.000 s
	BEFORE_STEP - util.Hooks.beforeStep()	PASSED	0.000 s
11	Then The user should click Ödeme Adımına Geç button	PASSED	0.000 s
	AFTER_STEP - util.Hooks.afterStep()	PASSED	0.000 s
	BEFORE_STEP - util.Hooks.beforeStep()	PASSED	0.000 s
12	Then The user should see Payment Page	PASSED	0.000 s
	AFTER_STEP - util.Hooks.afterStep()	PASSED	0.000 s