

DAY 04:

DYNAMIC FRONTEND COMPONENTS

"FOODTUCK"

By uzma mumtaz thursday 9 to 12
Teacher:sir hamza alvi

CHECK LIST

- **Frontend component development**
- **Styling and responsiveness**
- **Code quality**
- **Documentation and submission**
- **Final review:**

Data added to sanity that manu can be changeable



Main Course Menu

Cashew Chicken With Stir-Fr

Served with a sesame-soy glaze
420 CAL CAL

\$28

Spicy Vegan Potato Curry

Fresh shrimp in garlic butter sauce
490 CAL CAL

\$28

Optic Big Breakfast Combo Men

Deliciously grilled with a smoky flavor
560 CAL CAL

\$32

Cashew Chicken With Stir-Fry

Berries and creme tar
610CAL CAL

\$35

Added Category filter



Chocolate Muffin

Price: \$28

Discount: 6.67%

Category: Dessert

[View Details](#)

Burger

Price: \$21

Discount: 53.33%

Category: Sandwich

[View Details](#)

Chicken Chup

Price: \$12

Discount: 20.00%

Category: Appetizer



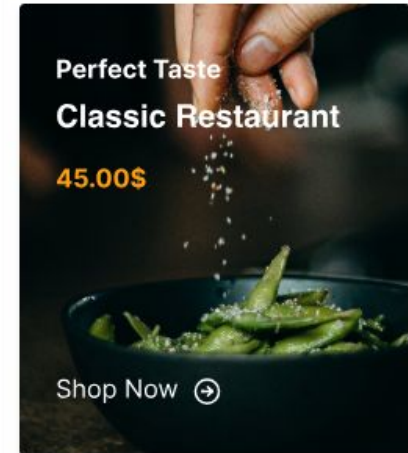
Country Burger

Price: \$45

Discount: 10.00%

Category: Sandwich

- ☐ Burger
- ☐ Chicken Chup
- ☐ Drink
- ☐ Pizza
- ☐ Thi
- ☐ Non Veg
- ☐ Uncategorized
- ☒ Appetizer
- ☒ Dessert
- ☒ Sandwich



Added product listing

Our Shop

[Home](#) > [Our Shop](#)



Fresh Lime

Price: \$38

Discount: 15.56%



Chocolate Muffin

Price: \$28

Discount: 6.67%



Category

- ☐ Sandwiches
- ☐ Burger
- ☐ Chicken Chup
- ☐ Drink
- ☐ Pizza
- ☐ Thi
- ☐ Non Veg
- ☐ Uncategorized

Added dynamic product detail component



Chocolate Muffin

Soft and rich chocolate muffin topped with chocolate chips.

Category: Dessert

\$28 ~~\$30~~

- 1 +

Total Price: **\$28.00**

Add to Cart

Add to Wishlist

Tags: Sell Sweet

Facebook Twitter Instagram

Reviews

Added pagination



June 27, 2023 • 20 Comments • Admin

Traditional Soft Pizzas with Sweet Beer Cheese

Discover the best recipes for sweet beer cheese pizzas.

[Read More](#)

1

2

3

4

Popular Tags

[Sandwich](#) [Tikka](#) [Bbq](#) [Restaurant](#)
[Chicken Shawarma](#) [Health](#) [Fastfood](#) [Food](#)
[Pizza](#) [Burger](#) [Chicken](#)

Photo Gallery



Follow Us



Added pagination



June 25, 2023 • 8 Comments • Admin

My Favorite Easy Avocado Pizza Toast Recipe

This avocado pizza toast recipe is healthy, easy, and perfect for breakfast.

[Read More](#)

1

2

3

4

Photo Gallery



Follow Us



Added pagination



June 23, 2023 • 18 Comments • Chef Emma

Refreshing Summer Salad Recipes You Must Try

Delicious and healthy summer salad recipes perfect for hot days.

[Read More](#)

1

2

3

4

Follow Us



Added review components

Description

Reviews (3)

Customer Reviews

Ayesha

This product is amazing! Lorem ipsum dolor sit amet, consectetur adipiscing elit.

Amna

Another review: Ut placerat eros ac nibh fringilla, nec viverra libero bibendum.

uzma imran

your food is awesome and service is also good

Showing 3 reviews.

Add Your Comment

Submit Comment

Add to Cart



Burger

In stock

Juicy beef burger with fresh lettuce, tomatoes, and cheese.

Category: Sandwich

\$21 ~~\$45~~

- 7 +

Total Price: **\$147.00**






Add to Cart

Add to Wishlist

Tags: Popular

Facebook Twitter Instagram

Shopping Cart Component

Product	Price	Quantity	Total	Remove
 Burger	\$35.00	<div>- 1 +</div>	\$35.00	×
 Fresh Lime	\$25.00	<div>- 6 +</div>	\$150.00	×
 Pizza	\$15.00	<div>- 4 +</div>	\$60.00	×
 Chocolate Muffin	\$45.00	<div>- 4 +</div>	\$180.00	×
 Cheese Butter	\$15.00	<div>- 1 +</div>	\$15.00	×

Total: \$440.00



EXPLORER



UI_UX_HACKATHONE_PROJECT

src

app

products

page.tsx

M

> signup

> studio

★ favicon.ico

globals.css

layout.tsx

M

page.tsx

components

addtocartmain.tsx

M

addtocarttotal.tsx

banner.tsx

blog.tsx

blogpost.tsx

M

chouseus.tsx

cta.tsx

errorsignin.tsx

foodcatagory.tsx

footer1.tsx

footer2.tsx

footer3.tsx

gridshetf.tsx

header2.tsx

heading.tsx

> OUTLINE

review.tsx U

shopsidebar.tsx M

blogpost.tsx M

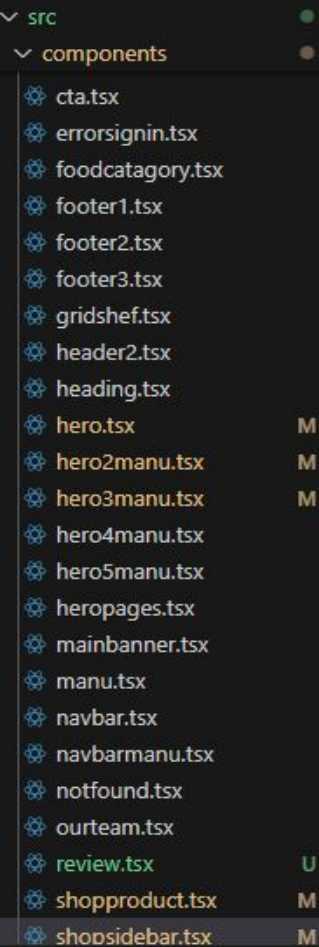
addtocartmain.tsx M X

shopproduct.tsx M



src > components > addtocartmain.tsx > ...

```
1  "use client"
2  import React, { useState } from "react";
3  import Image from "next/image";
4
5  const Cart = () => {
6    const [cartItems, setCartItems] = useState([
7      {
8        id: 1,
9        name: "Burger",
10       price: 35,
11       quantity: 1,
12       imageUrl: "/addcart1.svg",
13     },
14     {
15       id: 2,
16       name: "Fresh Lime",
17       price: 25,
18       quantity: 1,
19       imageUrl: "/addcart2.svg",
20     },
21     {
22       id: 3,
23       name: "Pizza",
24       price: 15,
25       quantity: 1,
26       imageUrl: "/addcart3.svg",
27     },
28     {
29       id: 4,
30       name: "Chocolate Muffin",
31       price: 45,
```

```
1 import React, { useState } from "react";
2 import Image from "next/image";
3
4 interface ShopSidebarProps {
5   onSearch: (term: string) => void;
6   onCategoryChange: (categories: string[]) => void;
7 }
8
9 const Sidebar: React.FC<ShopSidebarProps> = ({ onSearch, onCategoryChange }) => {
10   const [selectedCategories, setSelectedCategories] = useState<string[]>([]);
11
12   const handleSearchInput = (e: React.ChangeEvent<HTMLInputElement>) => {
13     onSearch(e.target.value);
14   };
15
16   const handleCategoryToggle = (category: string) => {
17     const updatedCategories = selectedCategories.includes(category)
18       ? selectedCategories.filter((cat) => cat !== category)
19       : [...selectedCategories, category];
20
21     setSelectedCategories(updatedCategories);
22     onCategoryChange(updatedCategories);
23   };
24
25   return (
26     <div className="w-[312px] bg-white p-4 border border-gray-200 max-lg:hidden">
27       /* Search */
28       <div className="mb-6 flex">
29         <input
30           type="text"
31           placeholder="Search Product"
32           className="w-full p-2 border border-gray-300 rounded-l focus:outline-none focus
```



FileEditSelectionViewGoRun

🔍

📄

🔗23

🔍

📁

⚡

👤1

⚙️

EXPLORER

UI_UX_HACKATHONE_PROJECT

src

app

products

page.tsxM

signup

studio

★ favicon.ico

globals.css

layout.tsxM

page.tsx

components

addtocartmain.tsxM

addtocarttotal.tsx

banner.tsx

blog.tsx

blogpost.tsxM

chouseus.tsx

cta.tsx

errorsignin.tsx

foodcatagory.tsx

footer1.tsx

footer2.tsx

footer3.tsx

gridshef.tsx

header2.tsx

heading.tsx

> OUTLINE

> TIMELINE

review.tsx U

shopsidebar.tsx M

TS maincorse.ts U

blogpost.tsx M X

shopproduct.tsx M

src > components > blogpost.tsx > BlogPosts > allPosts > image

```
1  "use client";
2  import Image from "next/image";
3  import Link from "next/link";
4  import React, { useState, useEffect } from "react";
5
6  const BlogPosts = () => {
7    const [currentPage, setCurrentPage] = useState(1);
8    const postsPerPage = 2;
9    const totalPosts = 8; // Total number of posts
10   const totalPages = Math.ceil(totalPosts / postsPerPage);
11
12   // Parse `page` query parameter from URL
13   useEffect(() => {
14     if (typeof window !== "undefined") {
15       const urlParams = new URLSearchParams(window.location.search);
16       const queryPage = Number(urlParams.get("page")) || 1;
17       setCurrentPage(queryPage);
18     }
19   }, []);
20
21   // Update URL manually without using `useRouter`
22   const updatePageInURL = (page: number) => {
23     if (typeof window !== "undefined") {
24       const url = new URL(window.location.href);
25       url.searchParams.set("page", page.toString());
26       window.history.pushState({}, "", url.toString());
27     }
28     setCurrentPage(page);
29   };
30
31   // Blog posts data
32   const allPosts = [
```

File

Edit

Selection

View

Go

Run

...

←

→

ui_ux_hackathone_project

EXPLORER

...

UI_UX_HACKATHONE_PROJECT

src

components

hero4manu.tsx

hero5manu.tsx

heropages.tsx

mainbanner.tsx

manu.tsx

navbar.tsx

navbarmanu.tsx

notfound.tsx

ourteam.tsx

review.tsx

shopproduct.tsx

shopsidebar.tsx

signuppform.tsx

socialicons.tsx

testimonials.tsx

whywecho.tsx

sanity

lib

TS client.ts

TS image.ts

TS live.ts

schemaTypes

TS food.ts

TS index.ts

OUTLINE

TIMELINE

review.tsx

shopsidebar.tsx

TS maincorse.ts

blogpost.tsx

shopproduct.tsx

src > components > review.tsx > ProductTabs

10

const ProductTabs = () => {

11

const [newComment, setNewComment] = useState("");

12

const [userName, setUserName] = useState("");

13

14

const handleTabClick = (tab: string) => {

15

setActiveTab(tab);

16

};

17

18

const handleAddComment = () => {

19

if (newComment.trim() && userName.trim()) {

20

const newReview: Review = {

21

id: reviews.length + 1,

22

name: userName.trim(),

23

content: newComment.trim(),

24

};

25

setReviews([...reviews, newReview]);

26

setNewComment(""); // Clear the input field

27

setUserName(""); // Clear the name input field

28

}

29

};

30

31

return (

32

<div className="max-w-4xl mx-auto mt-10">

33

/* Tab Navigation */

34

<div className="flex border-b border-gray-200">

35

<button

36

className={`px-6 py-2 font-medium \${

37

activeTab === "description"

38

? "border-b-2 border-orange-500 text-orange-500"

39

: "border-gray-600 text-gray-600"

40

}`}

41

onClick={() => handleTabClick("description")}

42

</button>

43

</div>

44

</div>

45

)

46

47

48

49

50

51

52

53

54

55

56

57

File

Edit

Selection

View

Go

Run

...

←

→

ui_ux_hackathone_project

EXPLORER

...

▼ UI_UX_HACKATHONE_PROJECT

▼ src

▼ components

navbar.tsx

navbarmenu.tsx

notfound.tsx

ourteam.tsx

review.tsx

shopproduct.tsx

shopsidebar.tsx

signuppform.tsx

socialicons.tsx

testimonials.tsx

whywecho.tsx

▼ sanity

▼ lib

TS client.ts

TS image.ts

TS live.ts

▼ schemaTypes

TS food.ts

TS index.ts

TS maincorse.ts

TS shefs.ts

TS starter.ts

TS env.ts

TS structure.ts

> OUTLINE

> TIMELINE

main.tsx U

shopsidebar.tsx M

TS maincorse.ts U

blogpost.tsx M

shopproduct.tsx M

p

src > sanity > schemaTypes > TS maincorse.ts > ...

1 // schemas/starterMenu.js

2 export default {

3 name: 'mainCorse',

4 title: 'Main course',

5 type: 'document',

6 fields: [

7 {

8 name: 'name',

9 title: 'Menu Item Name',

10 type: 'string',

11 },

12 {

13 name: 'description',

14 title: 'Description',

15 type: 'text',

16 },

17 {

18 name: 'calories',

19 title: 'Calories',

20 type: 'string',

21 },

22 {

23 name: 'price',

24 title: 'Price',

25 type: 'number',

26 },

27 {

28 name: 'image',

29 title: 'Image',

30 type: 'image',

31 options: {

32 hotspot: true,

Ln 1, Col 1

Spaces: 2

