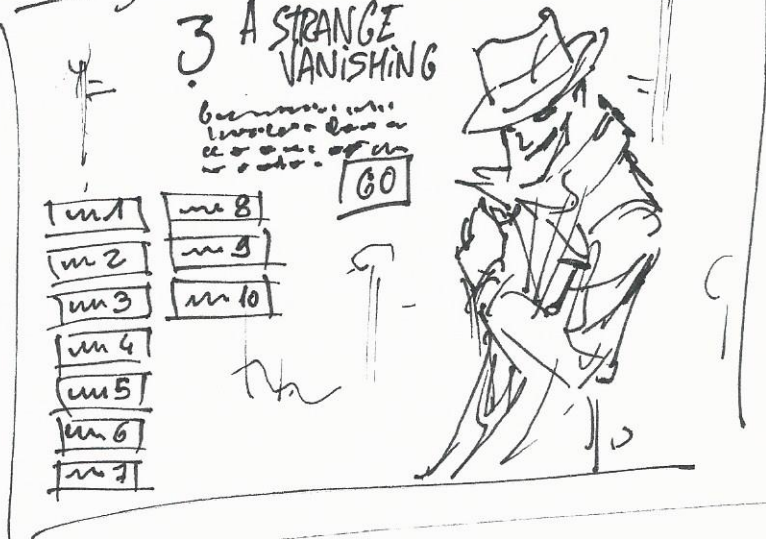


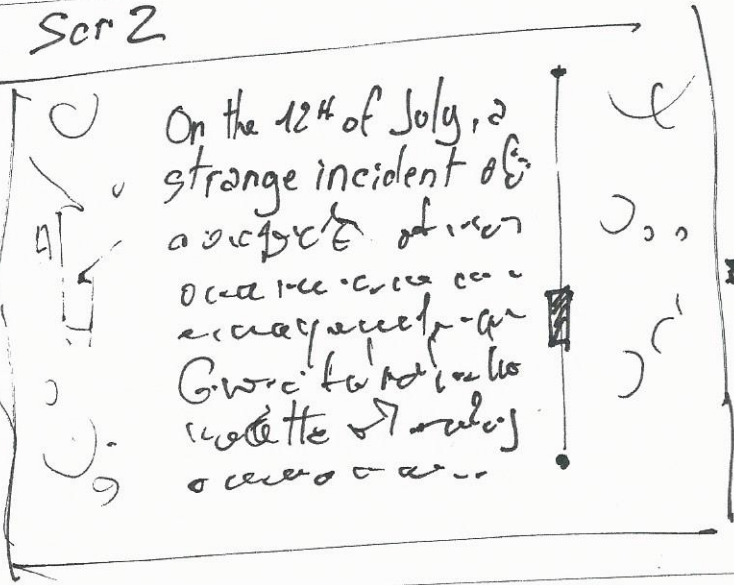
ECRAN 1 (AFTER APP LOADER SCREEN) " WELCOME SCREEN "



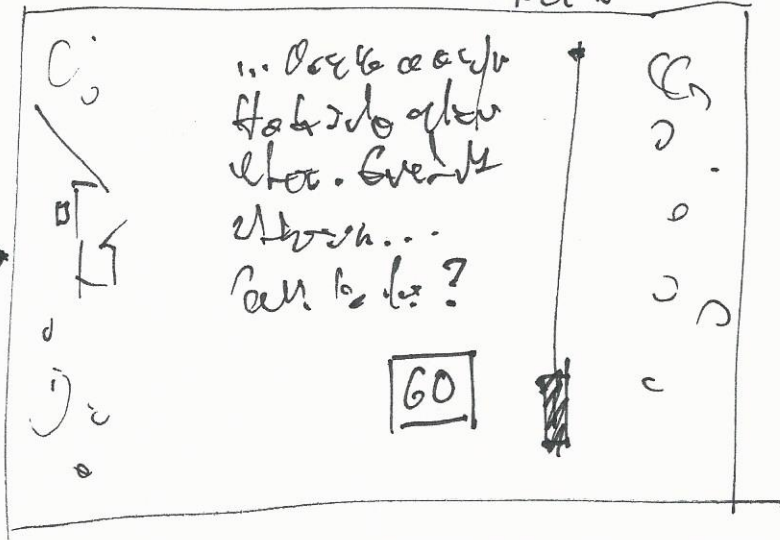
All the data on top change with the selected button (on the left)

LET'S CLICK ON "MISSION 1"

Scr 2

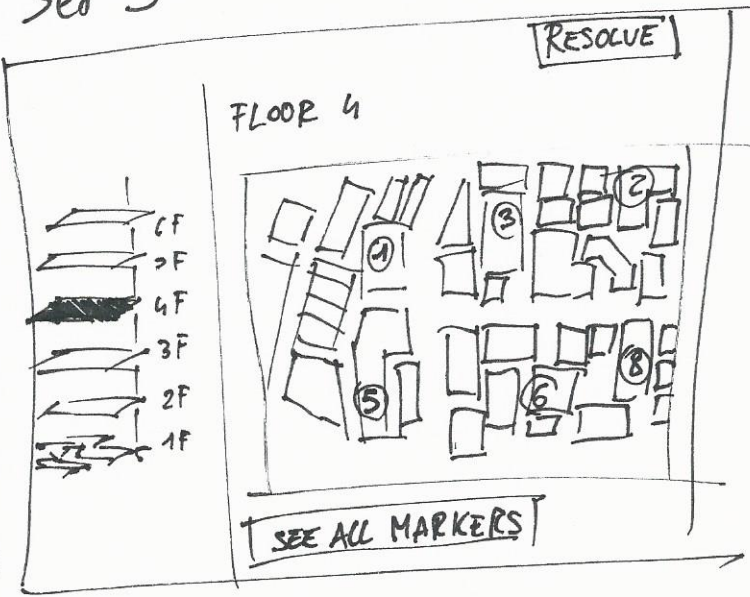


"PRESENTATION (OF INVESTIGATION)" SCREEN



Scr 3

CENTRAL "MAP"



Scr. 4



MEETING SCREEN

A CLASSIC DIALOG SCREEN
THERE PLAYER CAN WIN
"NEW TOKENS" (CLUES)

YOU WIN A NEW TOKEN!



SOMEONE HAS STEAL
MARY'S NECKLACE
LAST YEAR

<BACK

- SAYS MARK -

Scr. 5

A)

PICK A TOKEN



"RESOLVE SCREEN"


TURNING WHEEL

TOKENS CAN BE

- CHARACTERS
- CLUES
- QUESTIONS

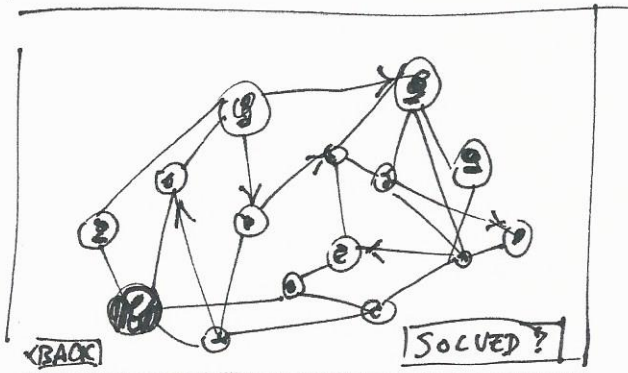
B)

PICK A 2ND TOKEN NOW



NICE GLIDES & RESIZES
ALMOST ORGANIC MOVES
SELF RE-ORGANIZING TO STAY CLEAR

E)



WHEN ~~ALL~~ TOKENS ARE LINKED
ENOUGH

IN A RHIZOMATIC "CLOUD"
THE SOLVED BUTTON CAN APPEAR AT BOTTOM

C)

SELECT A POSSIBLE LINK NOW



AND DRAG IT
HERE!

D)

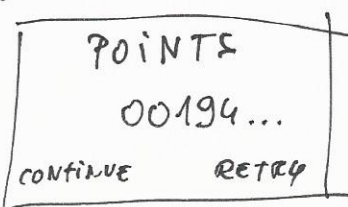
THE WEAPON FOUND AT MARTY'S
COULD BE MRS SIMPSON'S
(ARE YOU SURE?)



<BACK

THE NUMBER OF POINTS FOR ALL THE LINKS
MADE BY THE PLAYER IS CALCULATED

F)



GOOD LINK: +100pts
BAD LINK: -73pts

Scr. 5 (SUITE) RESOLVE SCREEN

[C11]: POSSIBLE LINKS YOU CAN SET BETWEEN TOKENS
(CHARACTERS ONLY)

LOVE FAMILY FRIENDSHIP STEAL
 JEALOUSY ANGER MONEY BLACKMAIL BETRAYAL

[C12]: POSSIBLE LINKS TURNING AROUND A CHARACTER

WITNESS ALLEGATION/GOSSIP WEAPON FLYER
 SHADOW PRINTS FILE FEAR
& MORE SPECIFIC ONES ELEMENT FROM A PHOTOGRAPHY
 CIGARETTE HAT USB KEY ... & SO ON
 MATCHES PACK

DEPENDING ON WHAT SAID THE CHARACTER WHEN PLAYER MET HIM/HER
(IN SCREEN 4) (OR BELOW)

A GOOD LINK WINS 100 PTS
A BAD LINK COSTS -73 PTS

FOR INSTANCE
264 PTS
= 4 good links
& 2 bad links


EACH SCENARIO NEEDS A CERTAIN AMOUNT
TO PROPOSE THE ENDING BUTTON

CLASSIFIED

SCREENS
G)

SOME GOOD LINKS MAY THEN CONFIRM PLAYER'S THEORY

Screen 6 "CONFIRMATION"



SCREEN 7


"PHOTO ANALYZIS" (BLADE RUNNER STYLE)

STEP 1

SELECT A CELL

A B C D E F G H I J

1
2
3
4



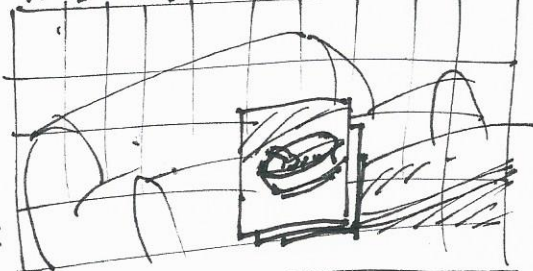
<BACK

↓ (G4)

RAPID &
ZOOM BY RUDE STEPS

A B C D E F G H I J

1
2
3
4



<BACK

(WE MUST RESPECT THE RATIO - SORRY 😞)

STEP 2

SELECT A CELL (AGAIN)

A B C D E F G H I J K L M

1
2
3
4



GET AS NEW TOKEN

<BACK

YOU ADD A NEW TOKEN!



A CIGARETTE
: (FOREIGN BRAND)
(PIECE OF A PHOTO)

<BACK



ON SCREEN 5

YOU CAN PICK A TOKEN YOU ADDED BY YOURSELF
& DESTROY or RESERVE IT

YOU CAN ALSO CHANGE THE BORDER COLORS
OF TOKENS TO SIGNIFY "SUSPECT"
OR LINKS (ARROWS) TO INDICATE "PRETTY SURE"
"UNCERTAIN"