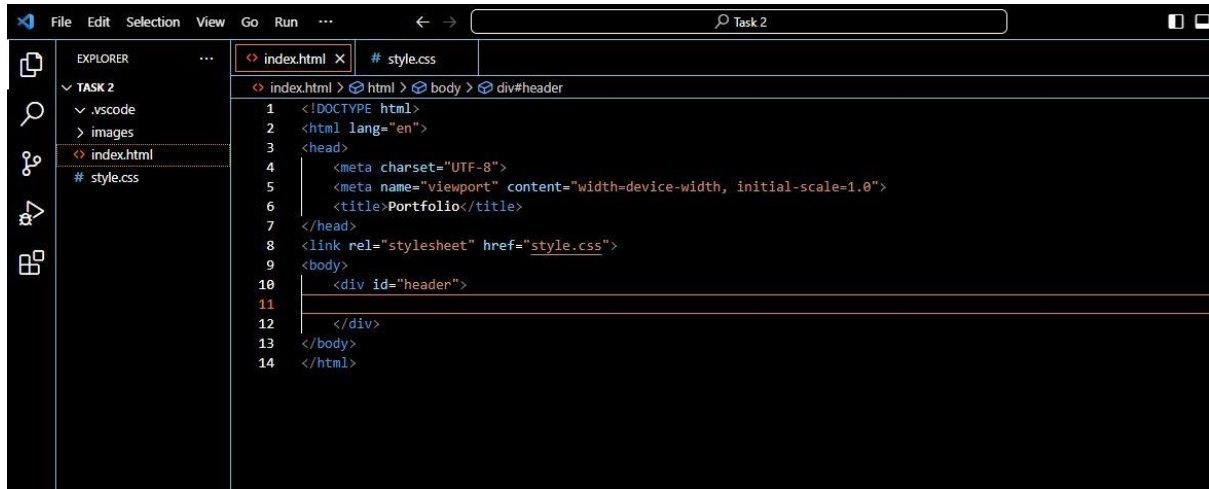
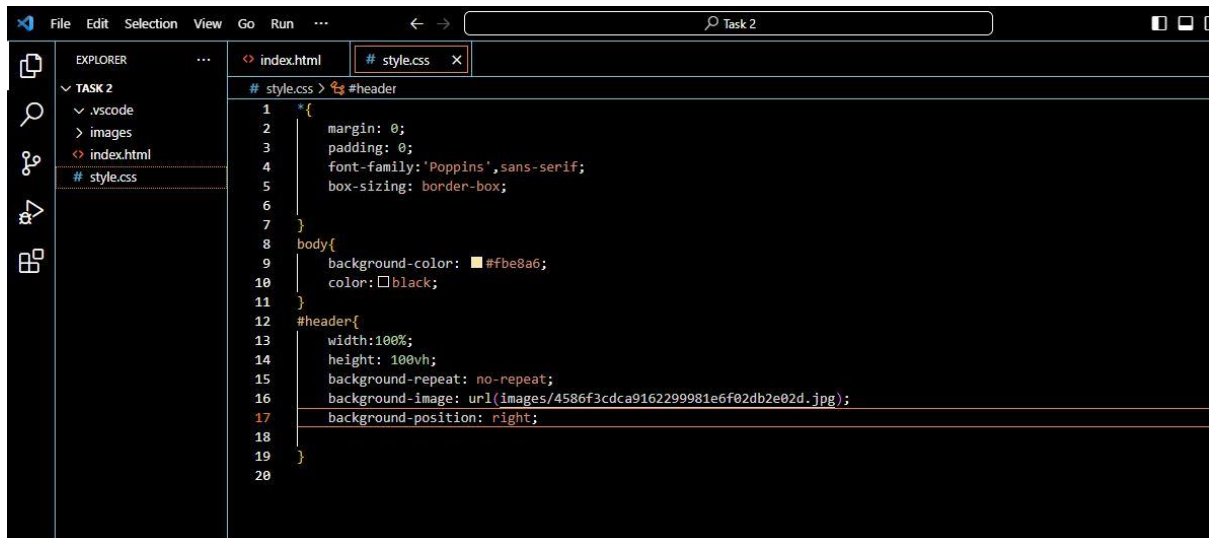


Documentation of the Portfolio creation project



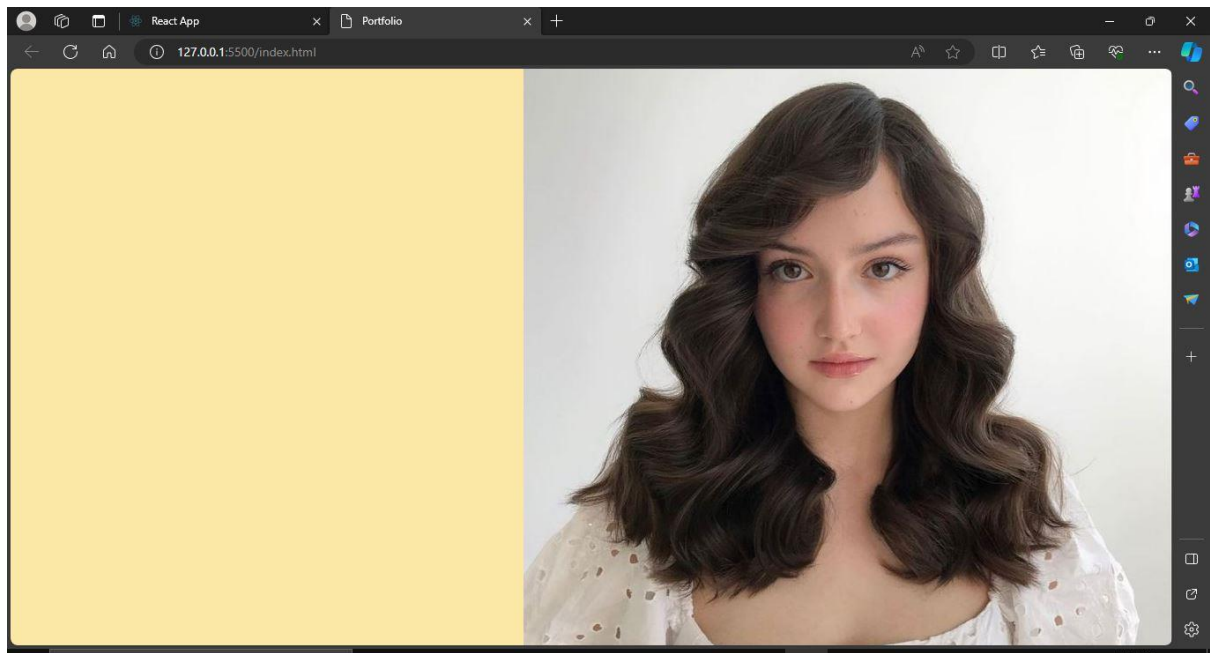
This screenshot shows the Visual Studio Code interface. The Explorer sidebar on the left displays the project structure for 'TASK 2', including folders for '.vscode' and 'images', and files for 'index.html' and 'style.css'. The main editor area shows the 'index.html' file with the following code:

```
1 <!DOCTYPE html>
2 <html lang="en">
3 <head>
4   <meta charset="UTF-8">
5   <meta name="viewport" content="width=device-width, initial-scale=1.0">
6   <title>Portfolio</title>
7 </head>
8 <link rel="stylesheet" href="style.css">
9 <body>
10  <div id="header">
11
12  </div>
13 </body>
14 </html>
```



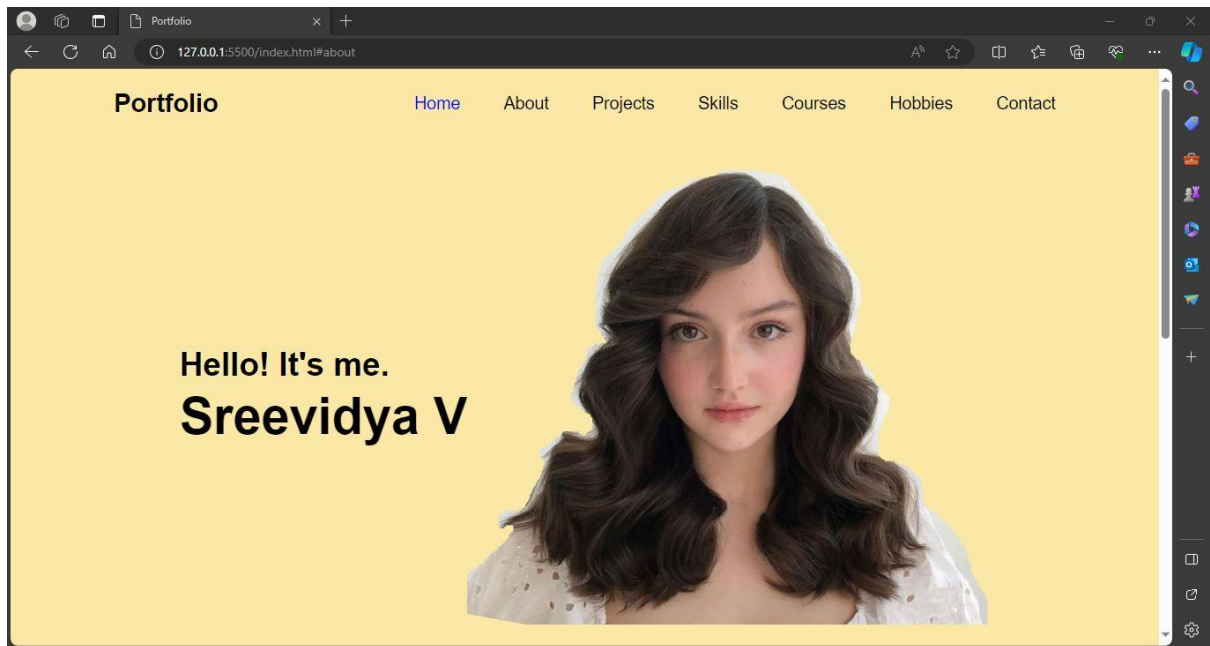
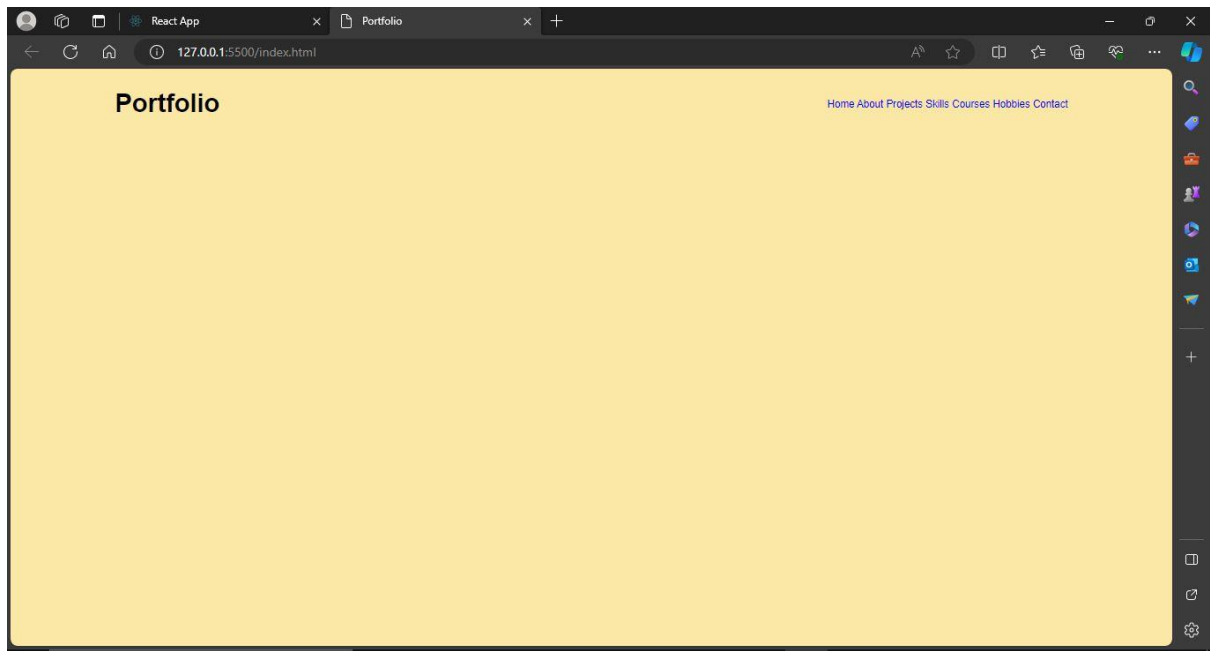
This screenshot shows the Visual Studio Code interface with the 'style.css' file selected in the Explorer and the main editor area. The code defines styles for the header and body:

```
1 *{
2   margin: 0;
3   padding: 0;
4   font-family: 'Poppins', sans-serif;
5   box-sizing: border-box;
6 }
7
8 body{
9   background-color: #f8e8a6;
10  color: black;
11 }
12 #header{
13   width: 100%;
14   height: 100vh;
15   background-repeat: no-repeat;
16   background-image: url(images/4586f3cdca9162299981e6f02db2e02d.jpg);
17   background-position: right;
18 }
19
20
```



```
File Edit Selection View Go Run ... Task 2
EXPLORER TASK 2
  .vscode
  > images
  > index.html
  # style.css
index.html # style.css
1 <!DOCTYPE html>
2 <html lang="en">
3 <head>
4   <meta charset="UTF-8">
5   <meta name="viewport" content="width=device-width, initial-scale=1.0">
6   <title>Portfolio</title>
7 </head>
8 <link rel="stylesheet" href="style.css">
9 <body>
10   <header class="header">
11     <a href="#" class="logo">Portfolio</a>
12     <nav class="navbar">
13       <a href="#home">Home</a>
14       <a href="#about">About</a>
15       <a href="#projects">Projects</a>
16       <a href="#skills">Skills</a>
17       <a href="#courses">Courses</a>
18       <a href="#hobbies">Hobbies</a>
19       <a href="#contact">Contact</a>
20     </nav>
21   </header>
22
23
```

```
File Edit Selection View Go Run ... Task 2
EXPLORER TASK 2
  .vscode
  > images
  > index.html
  # style.css
index.html # style.css
# style.css > Logo
24 }
25 body{
26   background: var(--bg-color);
27   color: var(--text-color);
28 }
29 .header{
30   position: fixed;
31   top: 0;
32   left: 0;
33   width: 100%;
34   padding: 2rem 9%;
35   background: var(--bg-color);
36   display: flex;
37   justify-content: space-between;
38   align-items: center;
39   z-index: 100;
40 }
41 .logo{
42   font-size: 2.5rem;
43   color: var(--text-color);
44   font-weight: 600;
45   cursor: default;
46 }
```

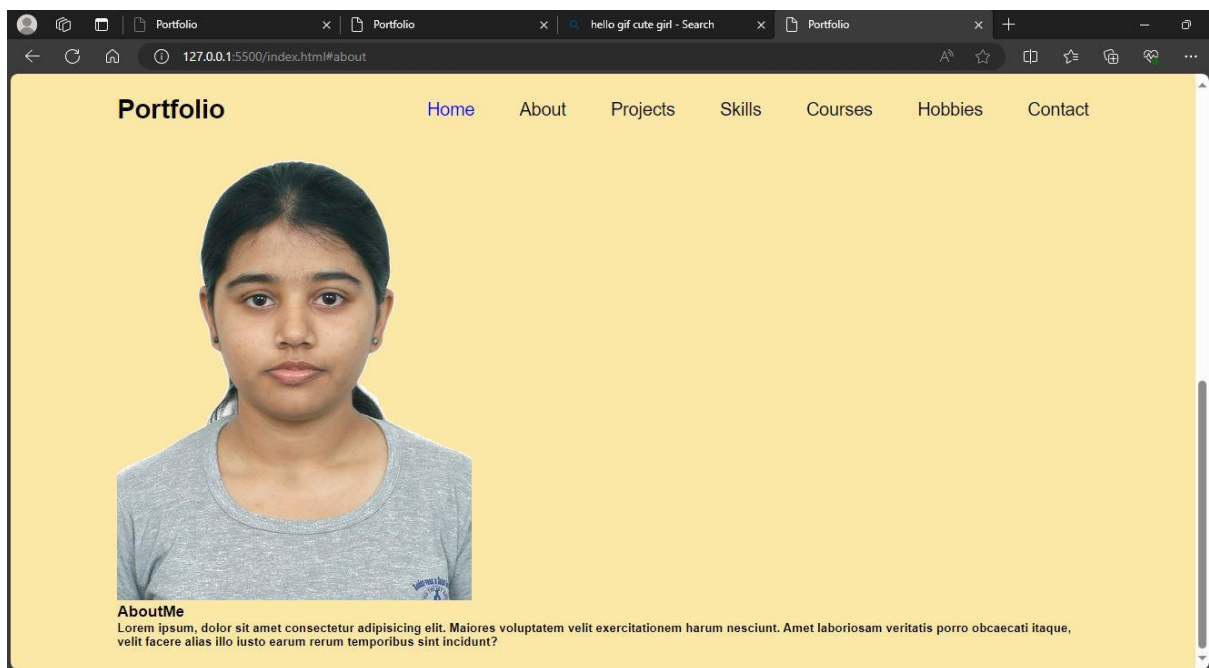


```
File Edit Selection View Go Run ... Task 2
EXPLORER TASK 2
  .vscode
  > images
  > index.html
  JS script.js
  # style.css
index.html
25 <div class="home-content">
26   <h3>Hello! It's me</h3>
27   <h1>Sreevidya V</h1>
28 </div>
29
30 <div class="home-img">
31   
32 </div>
33 </section>
34
35 <section class="about" id="about">
36   <div class="about-img">
37     
38   </div>
39   <div class="about-content">
40     <h2 class="heading">
41       About<span>Me</span>
42     </h2>
43     <h3>Lorem ipsum, dolor sit amet consectetur adipisicing elit. Maiores voluptatem velit exercitationem harum
44       nesciunt. Amet laboriosam veritatis porro obcaecati itaque, velit facere alias illo iusto earum rerum
45       temporibus sint incidunt?</h3>
46   </div>
47 </section>
```

PROBLEMS OUTPUT DEBUG CONSOLE TERMINAL PORTS

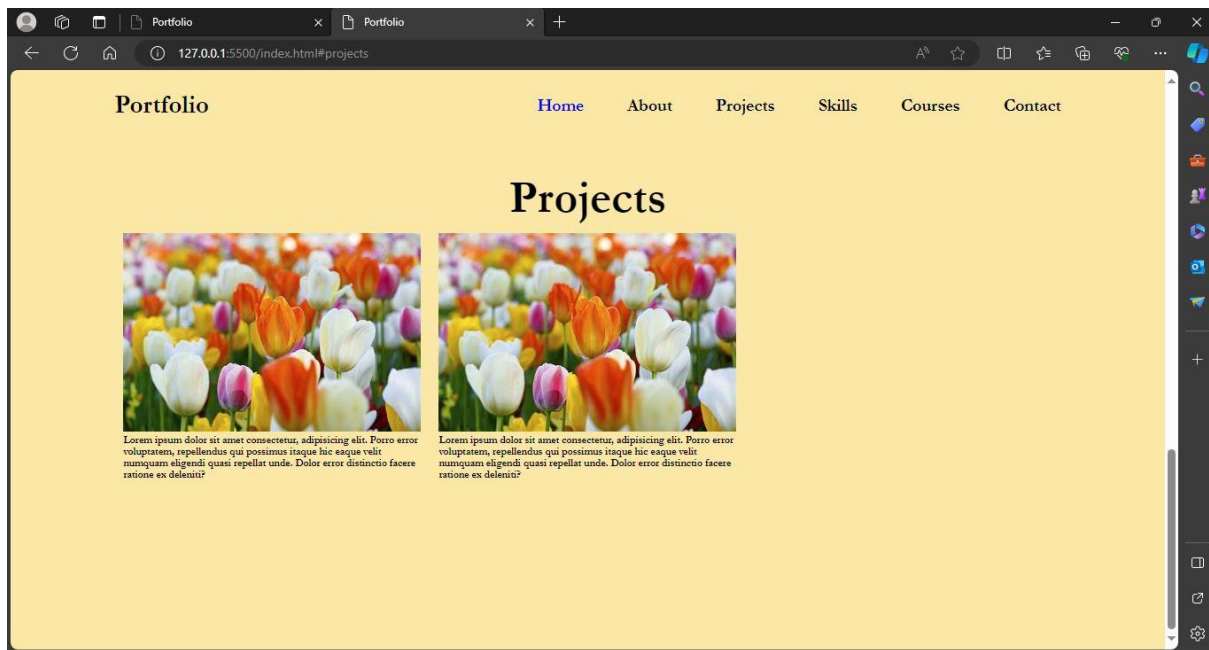
PS C:\Users\HP\Desktop\Tarento\Task 2>

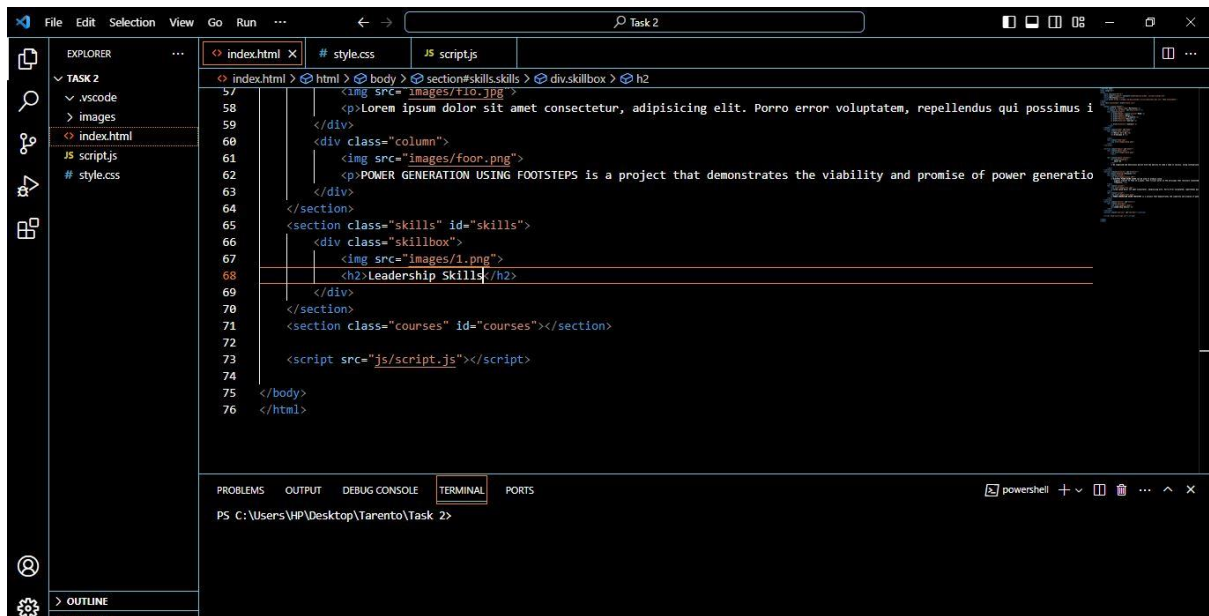
```
File Edit Selection View Go Run ... Task 2
EXPLORER TASK 2
  .vscode
  > images
  > index.html
  # style.css
style.css
30 position: fixed;
31 top: 0;
32 left: 0;
33 width: 100%;
34 padding: 2rem 9%;
35 background: var(--bg-color);
36 display: flex;
37 justify-content: space-between;
38 align-items: center;
39 z-index: 100;
40
41 .logo{
42   font-size: 2.5rem;
43   color: var(--text-color);
44   font-weight: 600;
45   cursor: default;
46 }
47
48 .navbar a{
49   font-size: 1.7rem;
50   color: var(--text-color);
51   margin-left: 4rem;
52 }
```



```
# style.css > .navbar a: hover
51 color: var(--text-color);
52 margin-left: 4rem;
53 transition: .3s;
54
55
56 .navbar a: hover,
57 .navbar a: active{
58   color: var(--main-color);
59 }
```

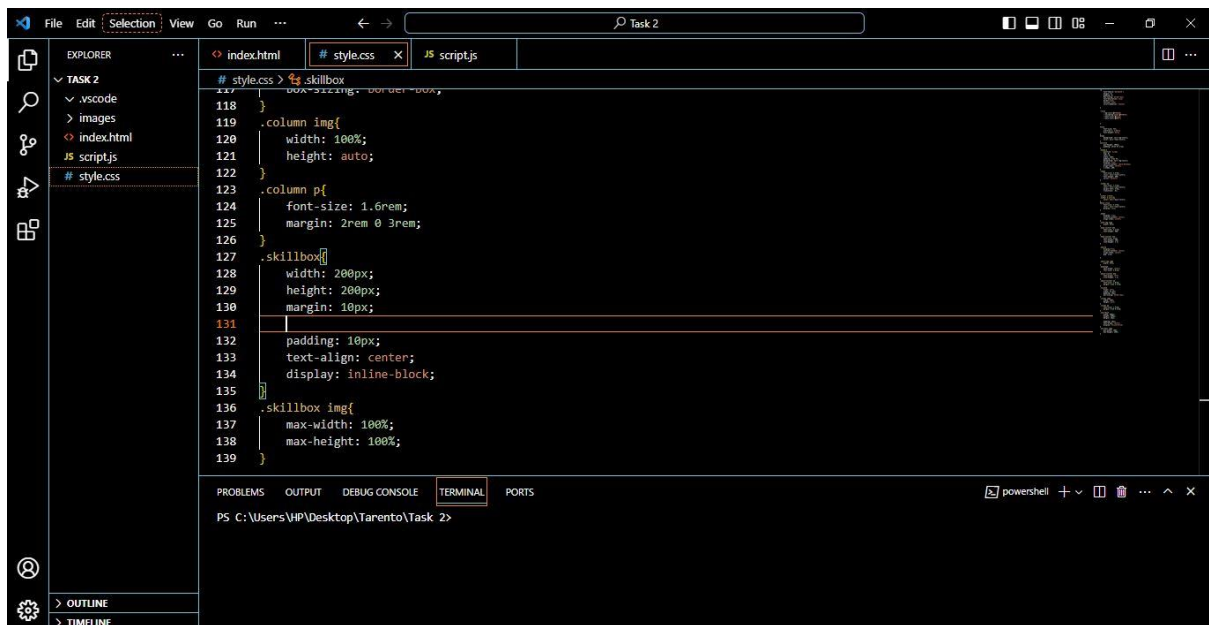
```
index.html > html > body > section#projects.projects > div.column > p
43 </h2>
44 <p>An organized and meticulous person with the ability to lead a team to success, using interpersonal and
45 team skills. Proactive and results-driven individual who helps tackle any problem and gain knowledge from it.
46 </p>
47 </div>
48 </section>
49 <section class="projects" id="projects">
50 <h2 class="heading">Projects</h2>
51 <div class="column">
52 
53 <p>Lorem ipsum dolor sit amet consectetur, adipisicing elit. Porro error voluptatem, repellendus qui possimus
54 itaque hic eaque velit numquam eligendi quasi repellat unde. Dolor error distinctio facere ratione ex
55 deleniti</p>
56 </div>
57 <div class="column">
58 
59 <p>Lorem ipsum dolor sit amet consectetur, adipisicing elit. Porro error voluptatem, repellendus qui possimus
60 itaque hic eaque velit numquam eligendi quasi repellat unde. Dolor error distinctio facere ratione ex
61 deleniti</p>
62 </div>
63 </section>
```





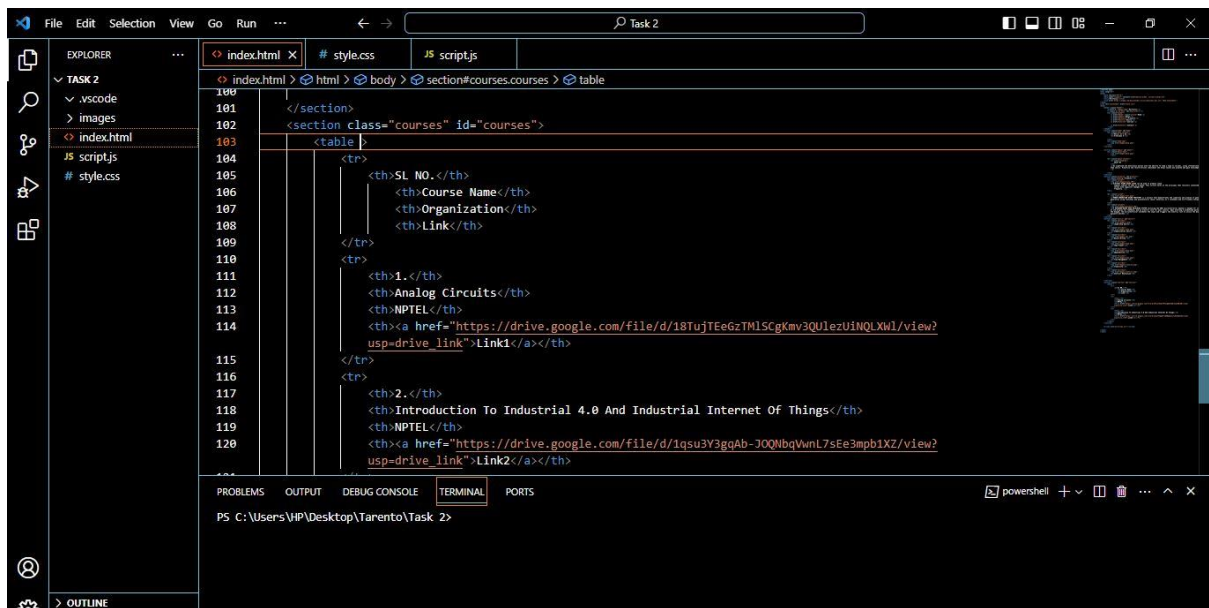
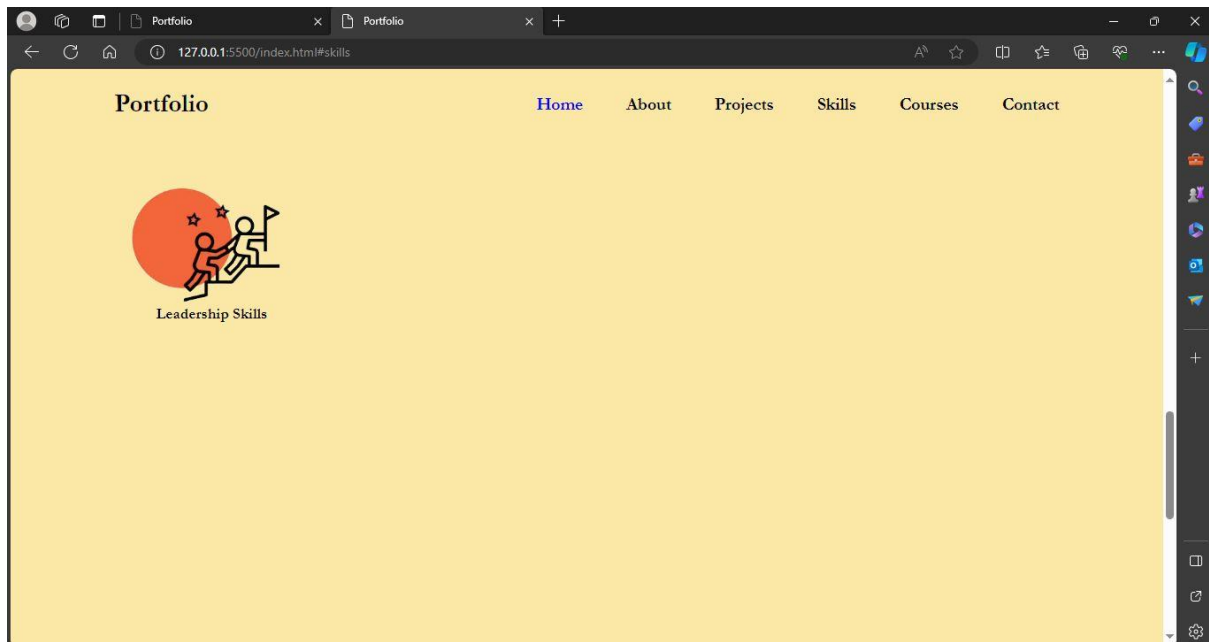
The screenshot shows the Visual Studio Code editor with the 'index.html' file open. The Explorer sidebar on the left shows the project structure: 'TASK 2' containing '.vscode', 'images', 'index.html', 'script.js', and 'style.css'. The main editor area displays the HTML code for 'index.html' with line numbers 57 to 76. The code includes a header with a logo, a main content area with a 'column' and a 'skills' section, and a 'courses' section. The terminal at the bottom shows the PowerShell prompt 'PS C:\Users\JHP\Desktop\Tarento\Task 2>'.

```
57 
58 <p>Lorem ipsum dolor sit amet consectetur, adipisicing elit. Porro error voluptatem, repellendus qui possimus i
59 </p>
60 </div>
61 <div class="column">
62 
63 <p>POWER GENERATION USING FOOTSTEPS is a project that demonstrates the viability and promise of power generatio
64 </p>
65 </div>
66 </section>
67 <section class="skills" id="skills">
68 <div class="skillbox">
69 
70 <h2>Leadership Skill</h2>
71 </div>
72 </section>
73 <section class="courses" id="courses"></section>
74 <script src="js/script.js"></script>
75 </body>
76 </html>
```



The screenshot shows the Visual Studio Code editor with the 'style.css' file open. The Explorer sidebar on the left shows the project structure: 'TASK 2' containing '.vscode', 'images', 'index.html', 'script.js', and 'style.css'. The main editor area displays the CSS code for 'style.css' with line numbers 117 to 139. The code includes a 'skillbox' class with a 'border-box' and 'padding' property, a 'column' class with 'width' and 'height' properties, and a 'skillbox' class with 'width', 'height', 'margin', 'padding', 'text-align', and 'display' properties. The terminal at the bottom shows the PowerShell prompt 'PS C:\Users\JHP\Desktop\Tarento\Task 2>'.

```
117 .skillbox {
118   border: 1px solid black;
119 }
120 .column img {
121   width: 100%;
122   height: auto;
123 }
124 .column p {
125   font-size: 1.6rem;
126   margin: 2rem 0 3rem;
127 }
128 .skillbox {
129   width: 200px;
130   height: 200px;
131   margin: 10px;
132   padding: 10px;
133   text-align: center;
134   display: inline-block;
135 }
136 .skillbox img {
137   max-width: 100%;
138   max-height: 100%;
139 }
```

The screenshot shows the Visual Studio Code editor with a file explorer on the left. The active file is `style.css`. The code defines styles for a table and its header. The table is centered, has a collapsed border, and a width of 100%. The header row has a black border, 50px padding, centered text, x-large font size, and a light orange background color (#f4976d).

```
# style.css > th
133 text-align: center;
134 display: inline-block;
135 }
136 .skillbox img{
137   max-width: 100%;
138   max-height: 100%;
139 }
140 table{
141   border-collapse: collapse;
142   width: 100%;
143 }
144 th,td{
145   border:1px solid black;
146   padding: 50px;
147   text-align: center;
148   font-size:x-large;
149   background-color: #f4976d;
150 }
```

The terminal at the bottom shows the command prompt: `PS C:\Users\JHP\Desktop\Tarento\Task 2>`

