

blinkit

India's Last Minute App

Outlet Location T...

All

Outlet Size

All

Item Type

All

\$1.20M

TOTAL SALES



\$141

AVERAGE SALES

3.92

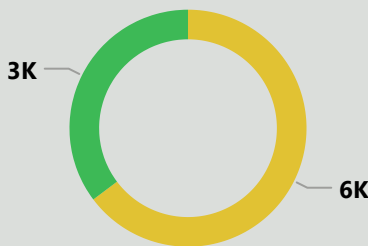
AVERAGE RATING

9K

NUMBER OF ITEMS

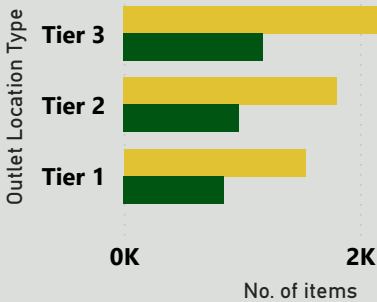
Fat Content

Low Fat Regular



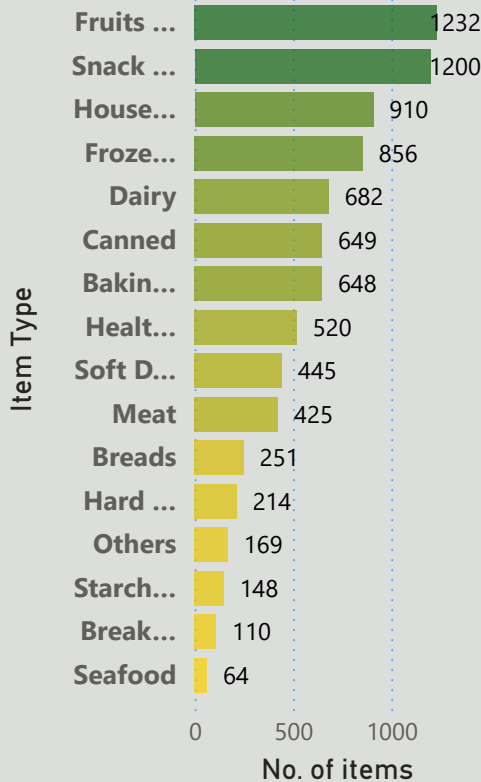
Fat By Outlet

Low Fat Regular

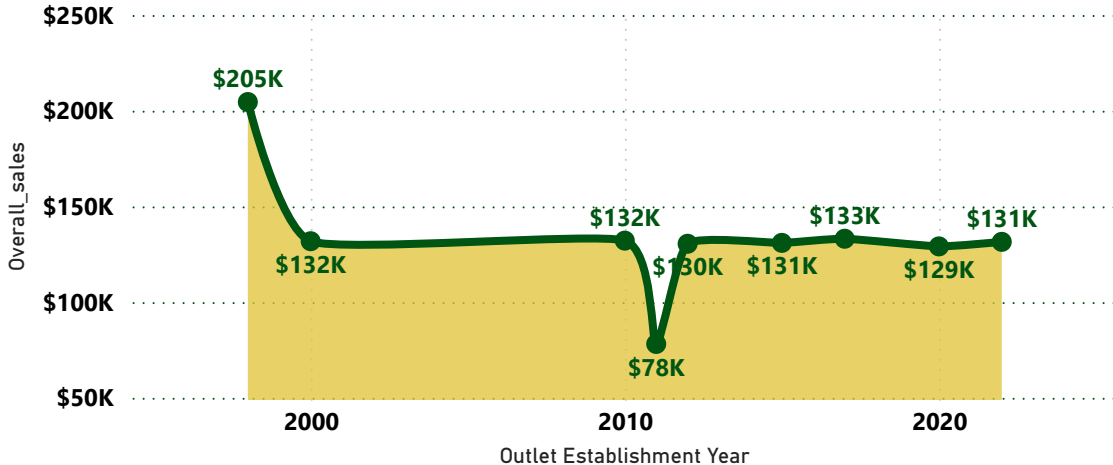


Item Type

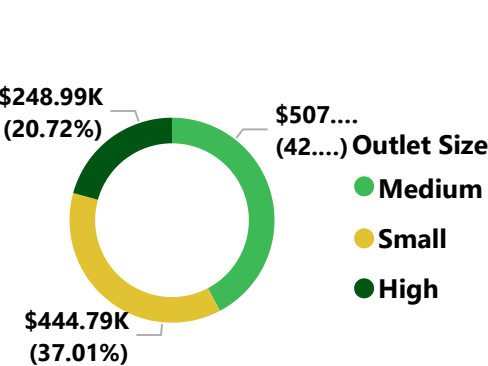
Count of ... 0.06K 1.23K



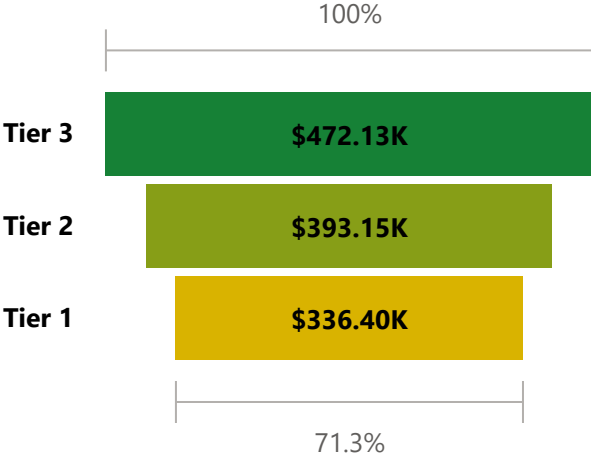
Outlet Establishment Year



Outlet Size



Outlet Location Type



Outlet Type	Total Sales	Avg sales	Avg Rating	No. of items	Item Visibility
Grocery Store	\$151,939.15	\$140	3.93	1083	113.57
Supermarket Type1	\$787,549.89	\$141	3.92	5577	338.65
Supermarket Type2	\$131,477.77	\$142	3.93	928	56.62
Supermarket Type3	\$130,714.67	\$140	3.91	935	54.80