

BANK LOAN ANALYSIS | SUMMARY



Total Loan Applications

38.6K

MTD
4.3K

MoM
6.9%

Total Funded Amount

\$435.8M

MTD
\$54.0M

MoM
13.0%

Total Payment Received

\$473.1M

MTD
\$58.1M

MoM
15.8%

Avg Interest Rate

12.05%

MTD
12.4%

MoM
3.5%

Avg DTI

13.33%

MTD
13.7%

MoM
2.7%

- Summary
- Overview
- Details

State

All

Grade

All

Purpose

All

GOOD LOAN ISSUED

86.2%

Good Loan Applications

33.2K

Good Loan Funded Amount

\$370.2M

Good Loan Payment Received

\$435.8M

BAD LOAN ISSUED

13.8%

Bad Loan Applications

5.3K

Bad Loan Funded Amount


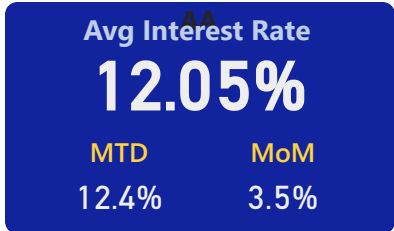
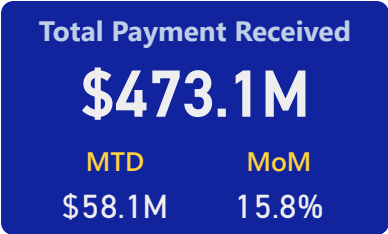
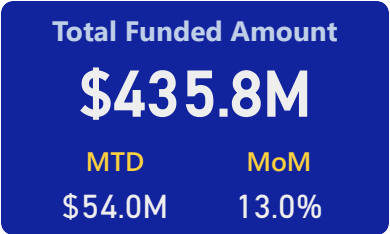
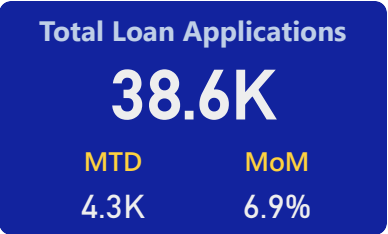
\$65.5M

Bad Loan Payment Received

\$37.3M

LOAN STATUS						
loan_status	Total Loan Applications	Total Funded Amount	Total Payment Received	MTD Funded Amount	MTD Payment Received	Avg Interest Rate
Charged Off	5333	\$65,532,225	\$37,284,763	\$8,732,775	\$5,324,211	13.88%
Current	1098	\$18,866,500	\$24,199,914	\$3,946,625	\$4,934,318	15.10%
Fully Paid	32145	\$351,358,350	\$411,586,256	\$41,302,025	\$47,815,851	11.64%
Total	38576	\$435,757,075	\$473,070,933	\$53,981,425	\$58,074,380	12.05%

BANK LOAN ANALYSIS | OVERVIEW



Summary

Overview

Details

Select Measure

Total Loan Ap... ▾

State

All ▾

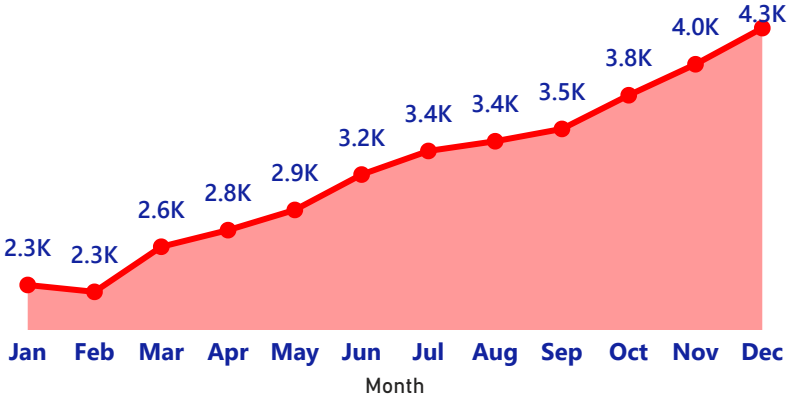
Grade

All ▾

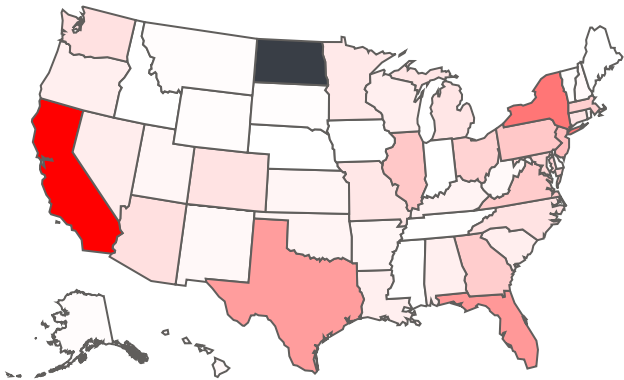
Good Vs Bad Loan

All ▾

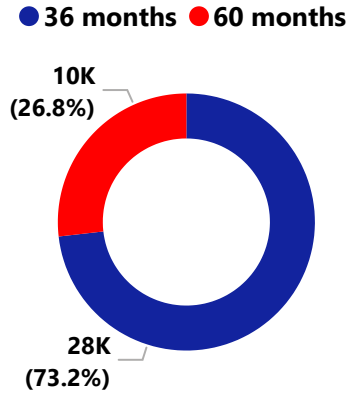
Total Loan Applications by Month



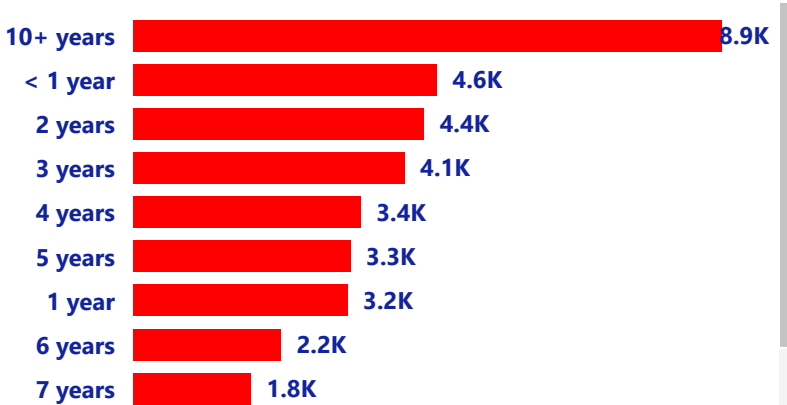
Total Loan Applications by address_state



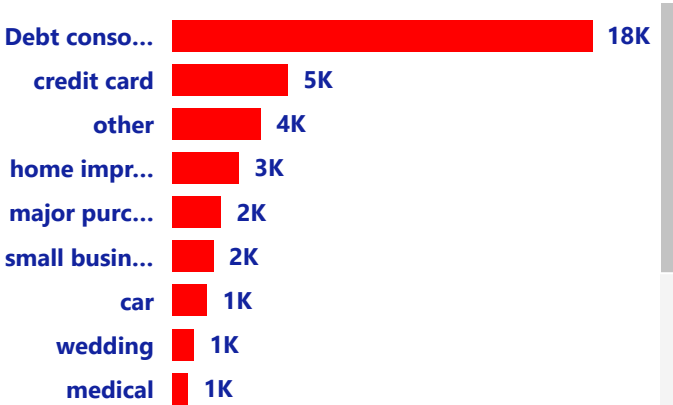
Total Loan Applications by term




Total Loan Applications by emp_length



Total Loan Applications by purpose



Total Loan Applications by home_ownership



BANK LOAN ANALYSIS | DETAILS



Total Loan Applications

38.6K

MTD 4.3K MoM 6.9%

Total Funded Amount

\$435.8M

MTD \$54.0M MoM 13.0%

Total Payment Received

\$473.1M

MTD \$58.1M MoM 15.8%

Avg Interest Rate

12.05%

MTD 12.4% MoM 3.5%

Avg DTI

13.33%

MTD 13.7% MoM 2.7%

- Summary
- Overview
- Details

State

All

Grade

All

Good Vs Bad Loan

All

ID	Purpose	Home Ownership	Grade	Sub Grade	Issue Date	Funded Amount	Interest Rate	Installments	Payment Received
1068350	car	MORTGAGE	A	A1	Friday, January 01, 2021	\$3,500	0.06	106.53	\$3,835
1072053	car	RENT	E	E1	Friday, January 01, 2021	\$3,000	0.19	109.43	\$3,939
1069243	car	RENT	C	C5	Tuesday, January 05, 2021	\$12,000	0.16	421.65	\$3,522
178977	small business	MORTGAGE	B	B4	Friday, January 08, 2021	\$25,000	0.10	802.47	\$7,222
190846	home improvement	RENT	E	E2	Friday, January 08, 2021	\$25,000	0.14	851.41	\$7,662
191730	Debt consolidation	RENT	E	E4	Friday, January 08, 2021	\$20,000	0.14	687.25	\$24,741
192299	other	RENT	D	D4	Friday, January 08, 2021	\$16,000	0.13	537.57	\$19,362
192311	Debt consolidation	RENT	B	B4	Friday, January 08, 2021	\$10,000	0.10	320.99	\$10,995
192616	Debt consolidation	MORTGAGE	B	B5	Friday, January 08, 2021	\$12,000	0.10	386.99	\$13,865
193452	small business	RENT	A	A5	Friday, January 08, 2021	\$10,000	0.08	315.12	\$11,344
193586	major purchase	RENT	C	C2	Friday, January 08, 2021	\$9,000	0.11	292.91	\$10,545
193630	Debt consolidation	RENT	A	A4	Friday, January 08, 2021	\$4,000	0.08	125.48	\$4,443
194565	Debt consolidation	RENT	B	B3	Friday, January 08, 2021	\$12,000	0.09	383.45	\$13,801
194762	Debt consolidation	RENT	E	E1	Friday, January 08, 2021	\$15,450	0.13	523.78	\$17,924
195618	other	MORTGAGE	D	D2	Friday, January 08, 2021	\$6,000	0.12	199.78	\$7,104
195655	Debt consolidation	OWN	B	B3	Friday, January 08, 2021	\$18,000	0.09	575.17	\$20,706
196037	Debt consolidation	RENT	B	B3	Friday, January 08, 2021	\$3,000	0.09	95.43	\$3,433