



Overall



Vehicle Type



Revenue

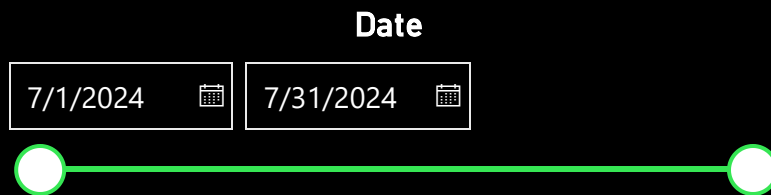
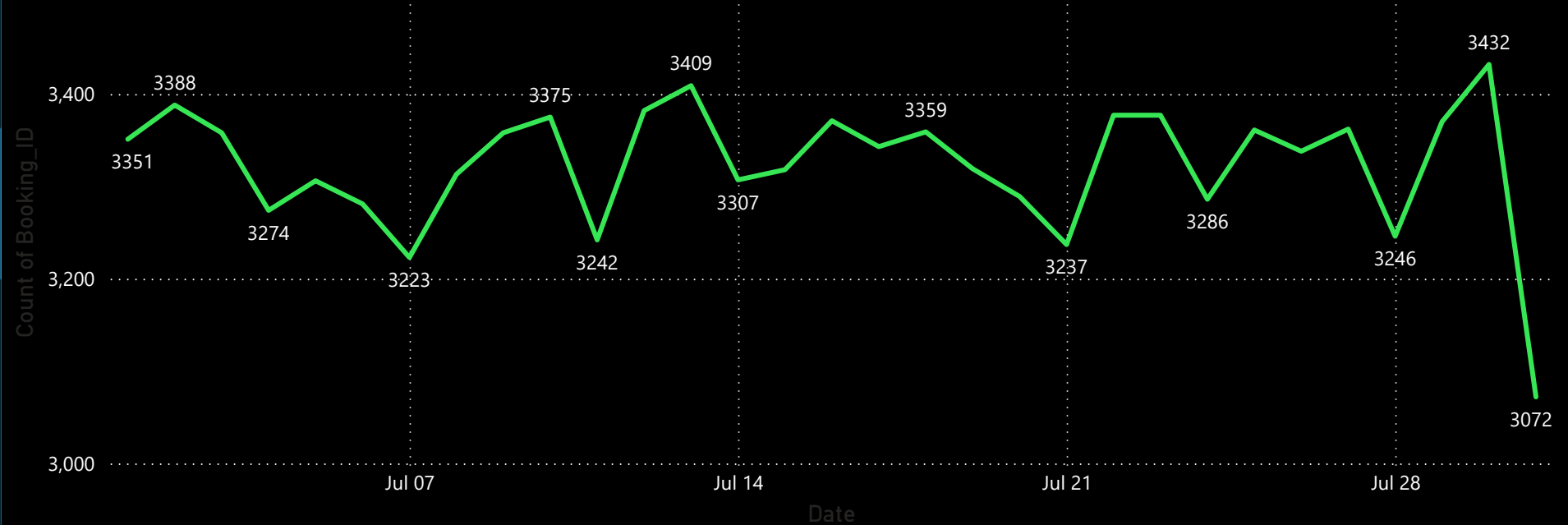


Cancellation



Ratings

Ride Volume Over Time



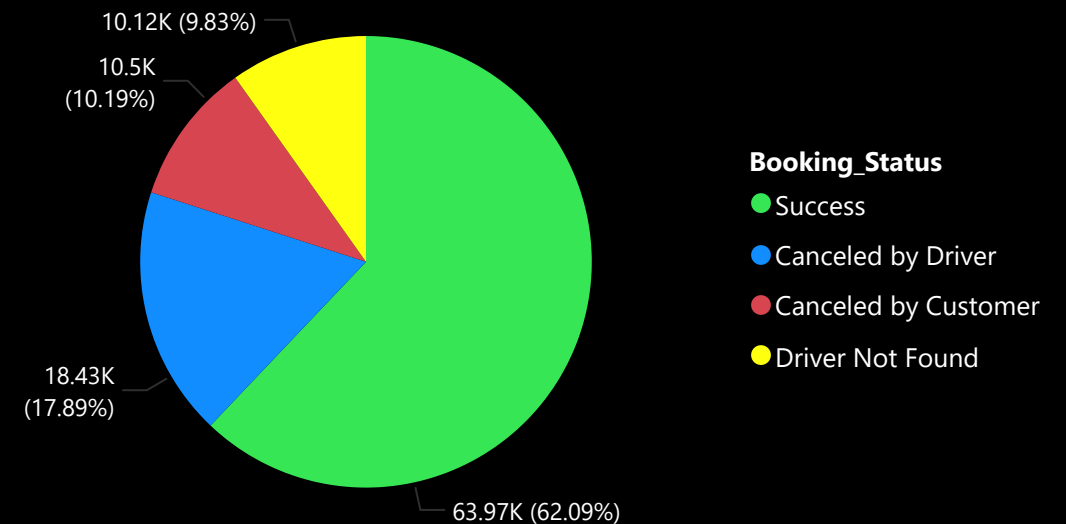
Total Bookings

103.02K

Total Booking Value

\$35.1M

Booking Status Breakdown





Overall



Vehicle Type



Revenue



Cancellation



Ratings


Date

7/1/2024



7/31/2024



Vehicle Type	Total Booking Value	Success Booking Value	Avg. Distance Travelled	Total Distance Travelled
 Prime Sedan	\$8.3M	\$5.22M	15.76	235K
 Prime SUV	\$7.93M	\$4.88M	15.27	224K
 Prime Plus	\$8.05M	\$5.02M	15.45	227K
 Mini	\$7.99M	\$4.89M	15.51	226K
 Auto	\$8.09M	\$5.05M	6.24	92K
 Bike	\$7.99M	\$4.97M	15.53	228K
 E-Bike	\$8.18M	\$5.05M	15.58	231K



Overall



Vehicle Type



Revenue

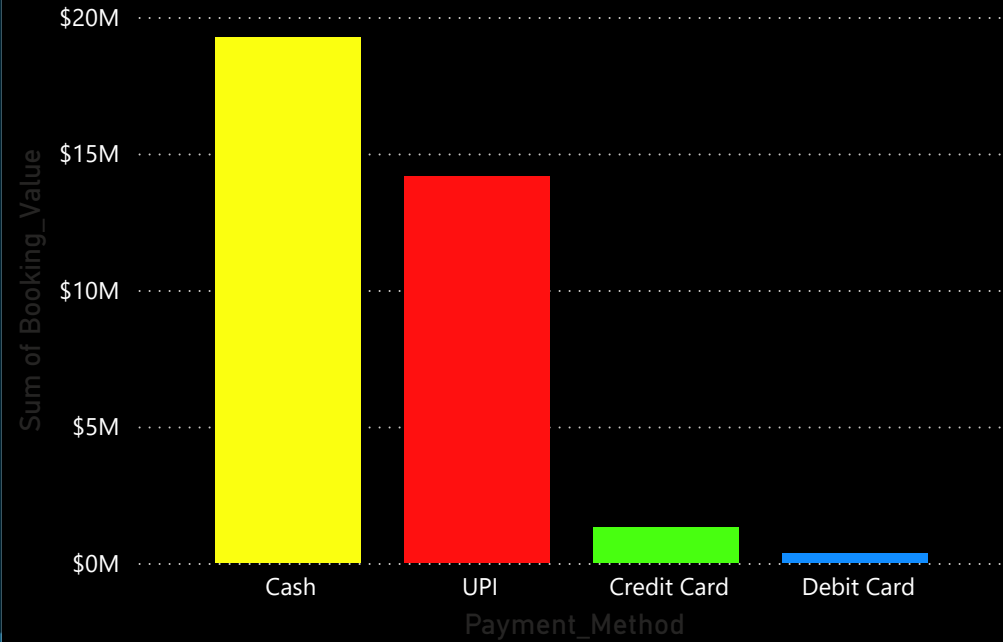


Cancellation



Ratings

## Revenue by Payment Method



Date

7/1/2024



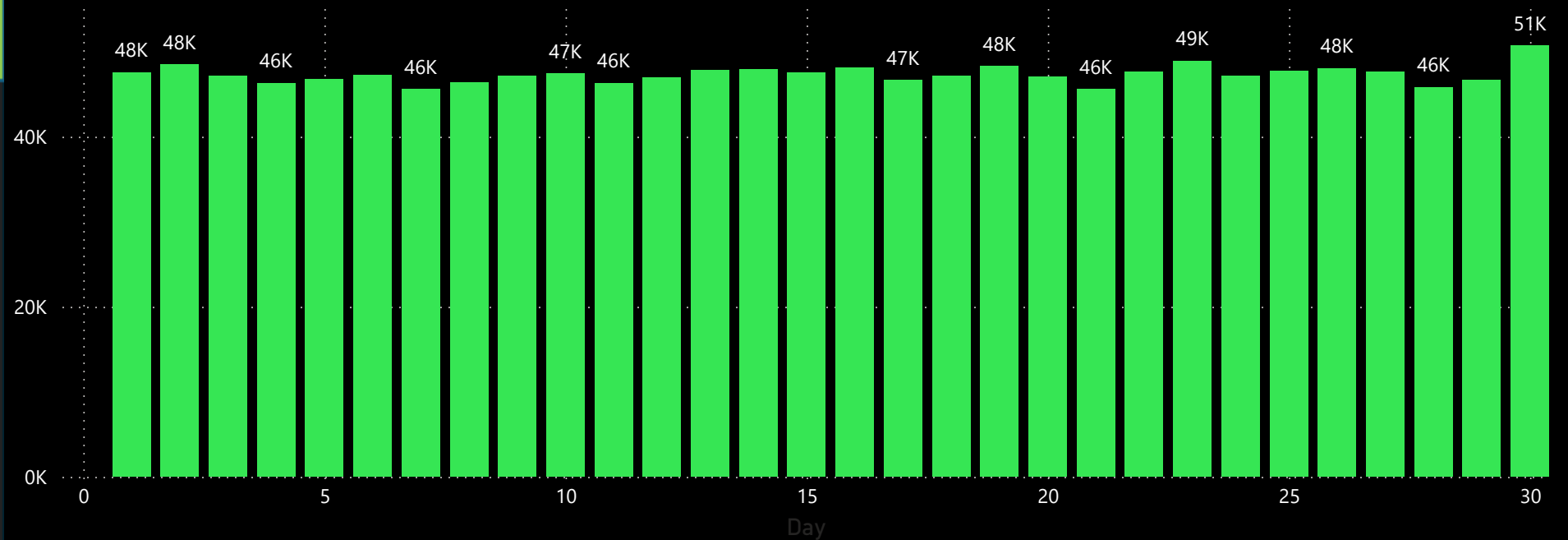
7/31/2024



## Top 5 Customers by Total Booking Value

Customer_ID	Sum of Booking_Value
CID836942	\$6,019
CID353074	\$6,110
CID734557	\$6,177
CID308763	\$6,281
CID785112	\$8,025
Total	\$32,612

## Ride Distance Distribution Per Day





OLA



Overall



Vehicle Type



Revenue



Cancellation



Ratings

Date

7/1/2024



7/31/2024



Total Bookings

103.024K

Succeeded Bookings

63.967K

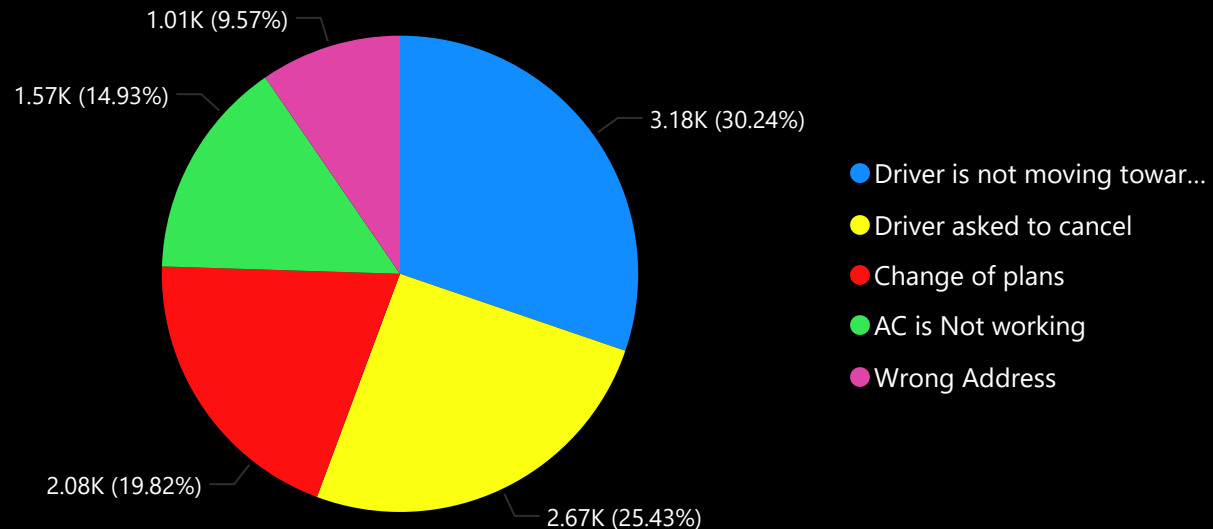
Cancelled Bookings

28.933K

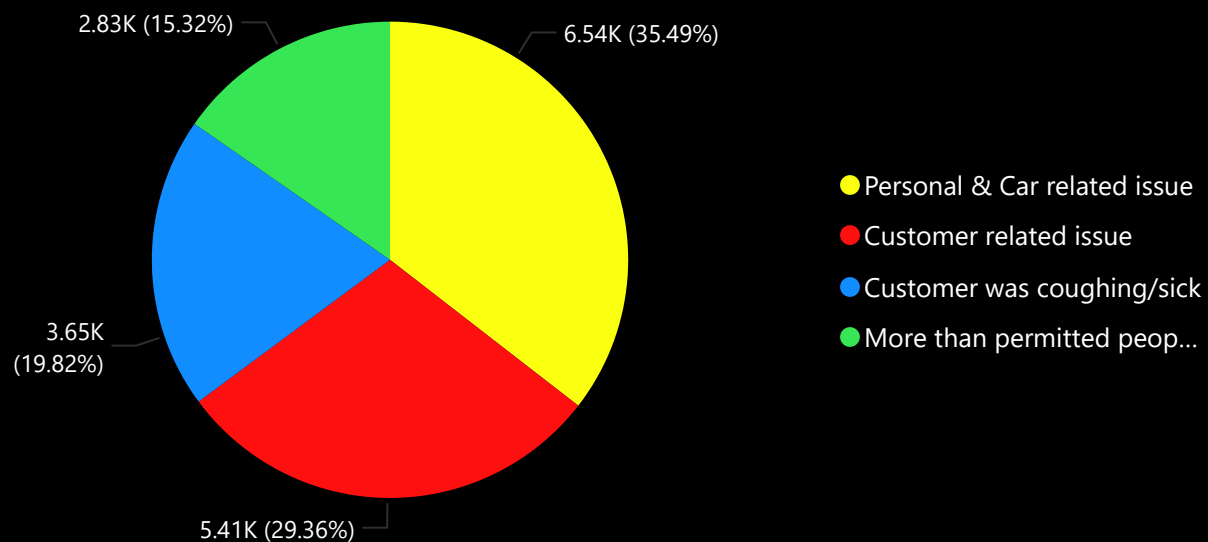
Cancellation Percent

28.08

Cancelled Rides By Driver



Cancelled Rides By Driver



Overall

Vehicle Type

Revenue

Cancellation

Ratings

Date

7/1/2024

7/31/2024

Driver Ratings

Prime Sedan	Prime SUV	Prime Plus	Mini	Auto	Bike	E-Bike	
3.99	4.01	4.00	3.99	4.00	3.98	4.01	

Customer Ratings

Prime Sedan	Prime SUV	Prime Plus	Mini	Auto	Bike	E-Bike	
4.00	4.00	4.01	4.00	4.00	3.99	3.99	