

ELECTRIC VEHICLE DATA ANALYSIS

Download PDF



EV Type

All

State

All

Model

All

CAFV Eligibility

All


Total Vehicle  
1,50,422

Avg Electric Range  
67.83 Miles

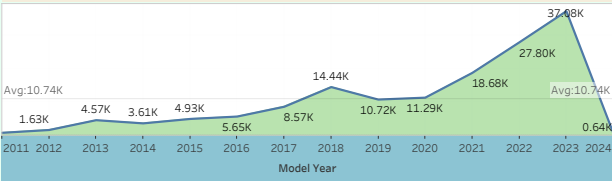
Total BEV Vehicle  
1,16,750  
% of total 77.61%

Total PHEV Vehicle  
33,672  
% of total 22.39%

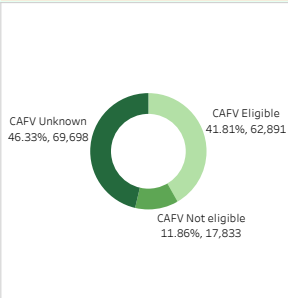
Top 10 vehicle by make



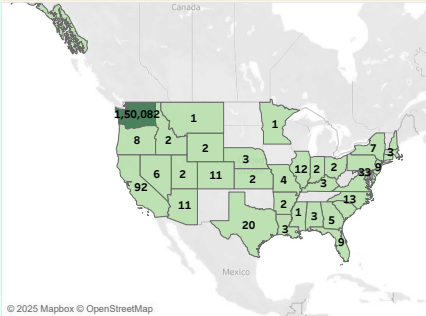
Total vehicle by model year



Total vehicle by CAFV eligibility



Total vehicle by state



Total vehicle by model

Model	Make	EV Type	Total V	% of Total Total V...
MODEL Y	TESLA	BEV	28,502	18.95%
MODEL 3	TESLA	BEV	27,709	18.42%
LEAF	NISSAN	BEV	15,167	8.77%
MODEL S	TESLA	BEV	7,611	5.06%
BOLT EV	CHEVROLET	BEV	5,733	3.81%
MODEL X	TESLA	BEV	5,114	3.40%
VOLT	CHEVROLET	PHEV	4,890	3.25%
ID.4	VOLKSWAGEN	BEV	2,999	1.99%
NIRO	KIA	PHEV	1,022	0.68%
		BEV	1,854	1.23%
PACIFICA	CHRYSLER	PHEV	2,642	1.76%
WRANGLER	JEEP	PHEV	2,629	1.75%
MUSTANG MACH-E	FORD	BEV	2,619	1.74%
PRIUS PRIME	TOYOTA	PHEV	2,527	1.68%
X5	BMW	PHEV	2,068	1.37%
I3	BMW	PHEV	1,325	0.88%
		BEV	592	0.39%
FUSION	FORD	PHEV	1,829	1.22%
EV6	KIA	BEV	1,644	1.09%
IONIQ 5	HYUNDAI	BEV	1,638	1.09%