

Credit Card Transaction Report

» Quick measure

Revenue

55M

Interest

7.84M

Transaction Amount

45M

Count

656K

Date

All

Gender

F

M

Income Group

Medium

Low

High

Card Category

Silver

Blue

Gold

Pla...

Quarter

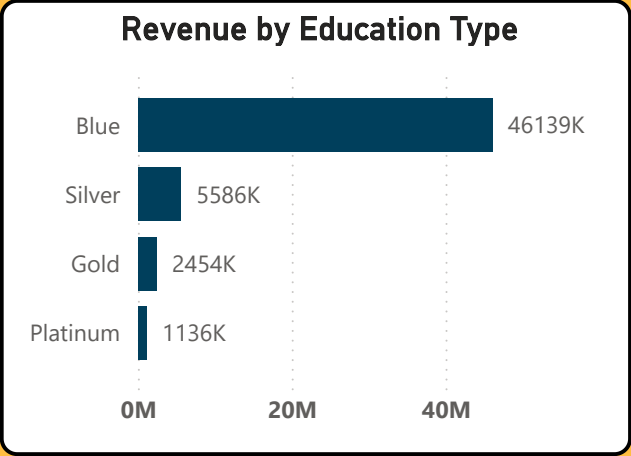
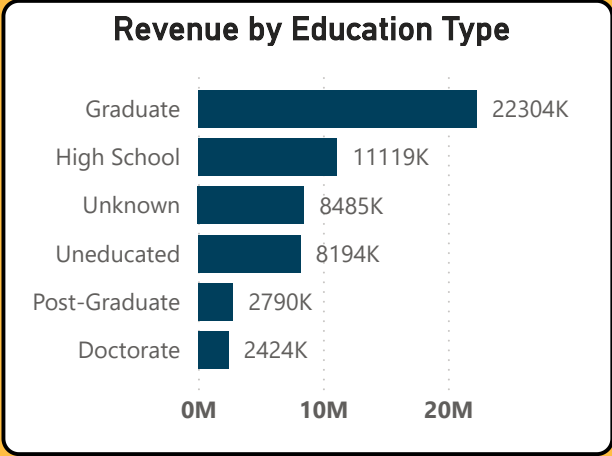
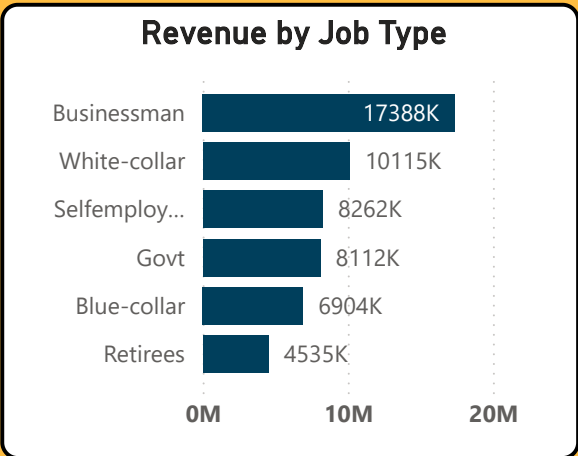
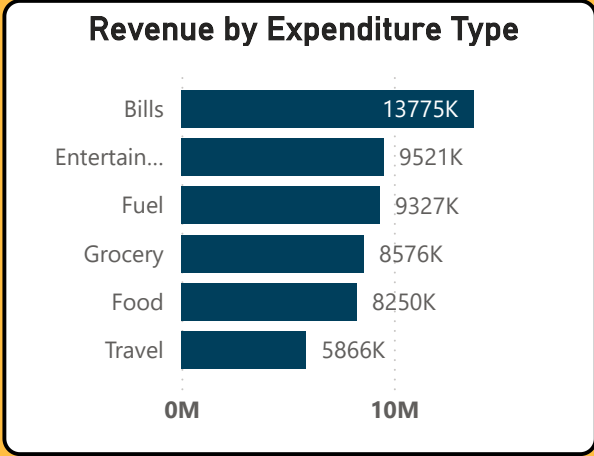
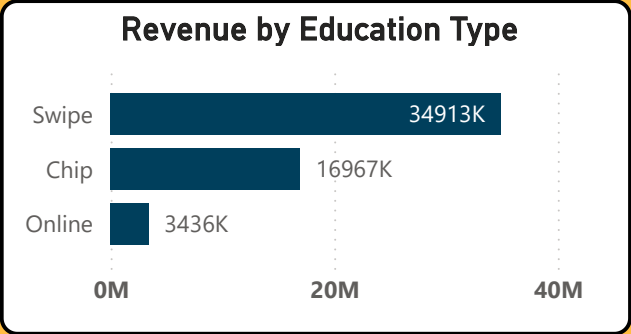
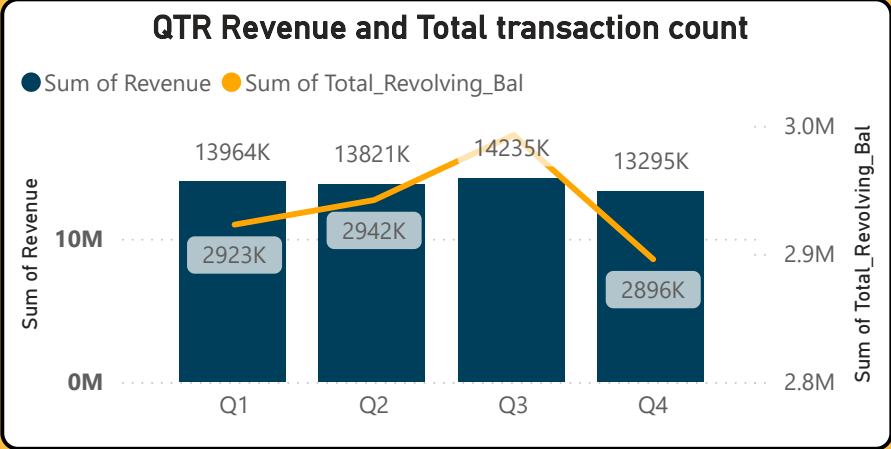
Q4

Q3

Q2

Q1

Card Category	Revenue	Transaction Amount	Interest Earned
Blue	46139398	36957875	6,495,887.74
Silver	5586332	4586746	812,081.28
Gold	2454072	2024078	373,784.16
Platinum	1135608	953314	161,629.05
Total	55315410	44522013	7,843,382.23



Credit Card Customer Report

Income Group

Swipe

Online

Chip

Quarter

Q4

Q3

Q2

Q1

Revenue

55M

Interest

7.84M

Income

576M

CSS

3.19

Gender

F

M

Card Category

Silver

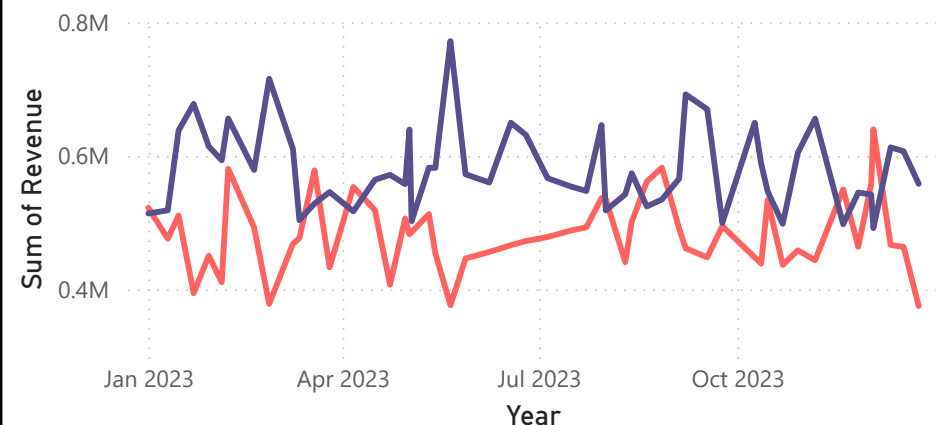
Blue

Gold

Platinum

Revenue by week

Gender ● F ● M

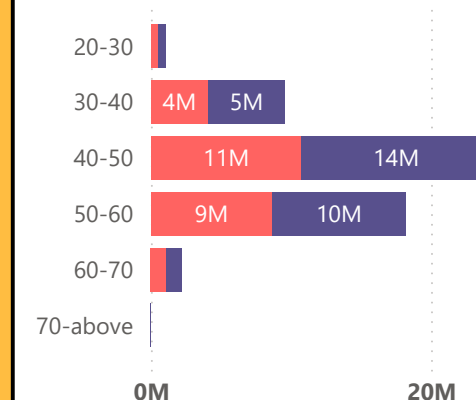


Job	Revenue	Sum of Income
-----	---------	---------------

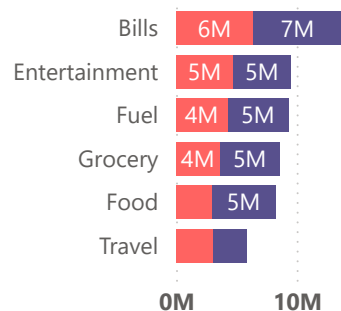
Blue-collar	6904279	72262158
Businessman	17387832	186959919
Govt	8111701	88773989
Retirees	4535184	48675030
Selfemployeed	8261758	75313288
White-collar	10114656	103930055
Total	55315410	575914439

Revenue by Age Group

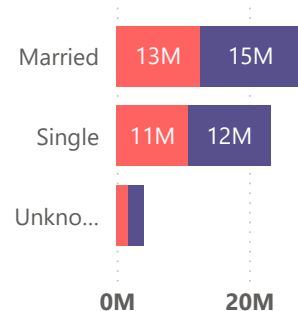
Gender ● F ● M



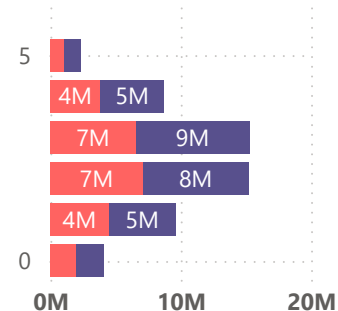
Revenue by Expenditure Type



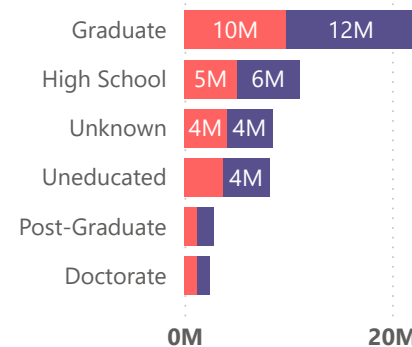
Revenue by Marital Status



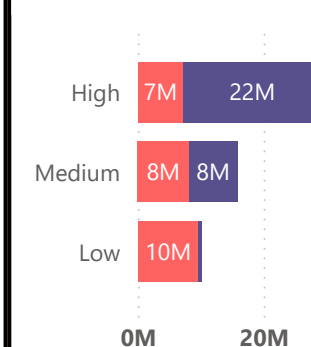
Revenue by Dependent count



Revenue by Education Level



Revenue by Education Levele



Top 5 States

