

# SUPER STORE SALES DASHBOARD

Region

Central

East

South

West

SALES

1.57M

Sum of Sales

PROFIT

175.26K

Sum of Profit

QUANTITY

22K

Sum of Quantity

Sales by  
Sub-Category

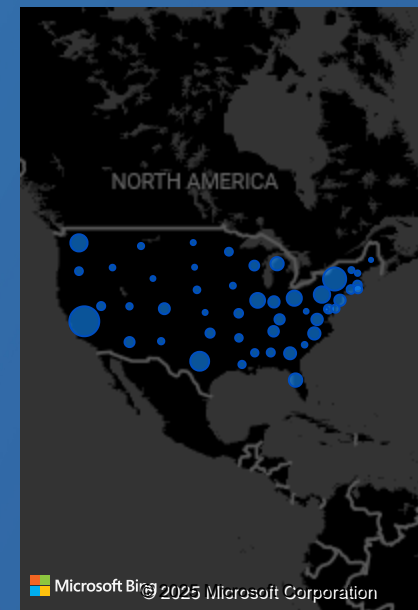
Phones

Chairs

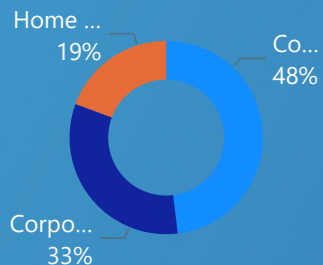
Binders

0.0M 0.1M 0.2M

Sum of Sales and Sum of  
Profit by State

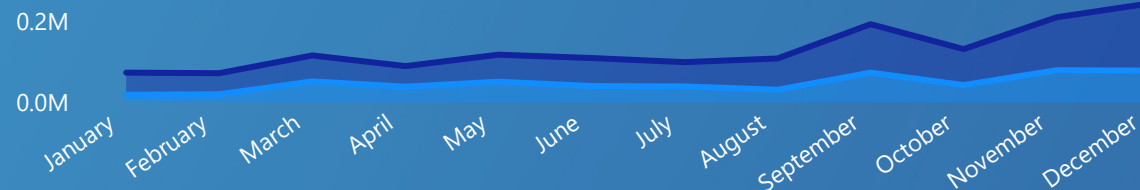


Sum of Sales by  
Segment

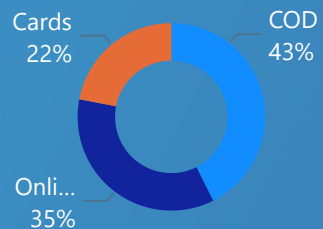


Monthly Sales by YoY

Year ● 2019 ● 2020

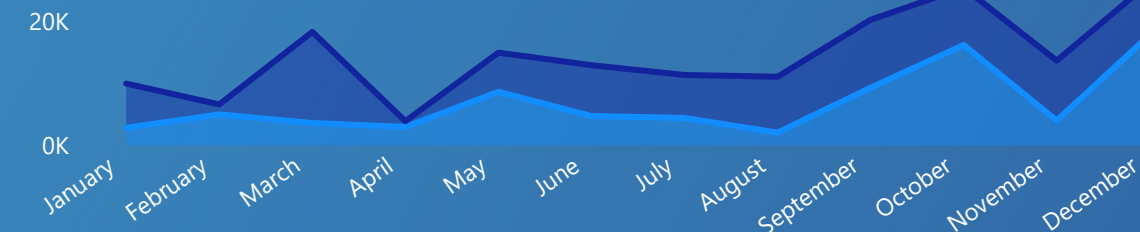


Sum of Sales by  
Payment Mode



Monthly Profit by YoY

Year ● 2019 ● 2020



Sales by Category

Office S...

Technol...

Furniture

0.0M 0.5M

Sales by Ship Mode

Standard ...

Second Cl...

First Class

Same Day

0.0M 0.2M 0.4M

Sum of Sales by Order Date

