

# Credit Card Transaction Report

Revenue

55M

Total Interest

45M

Trans Amount

8M

Trans Count

656K

card_category	Sum of Revenue	Sum of total_trans_amt	Sum of interest_earned
Blue	46139398	36957875	64,95,887.74
Silver	5586332	4586746	8,12,081.28
Gold	2454072	2024078	3,73,784.16
Platinum	1135608	953314	1,61,629.05
Total	55315410	44522013	78,43,382.23

Q2

2.54K

Q3

2.54K

Q1

2.53K

Q4

2.50K

F

5.88K

M

4.23K

week\_start\_date

01 Jan...

08 Jan...

15 Jan...

22 Jan...

29 Jan...

05 Feb...

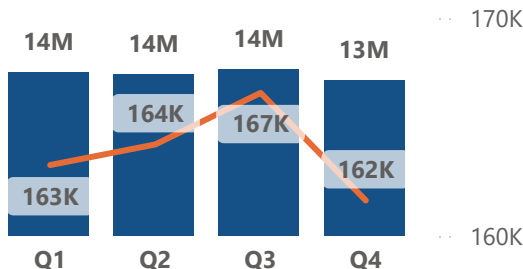
12 Feb...

19 Feb...

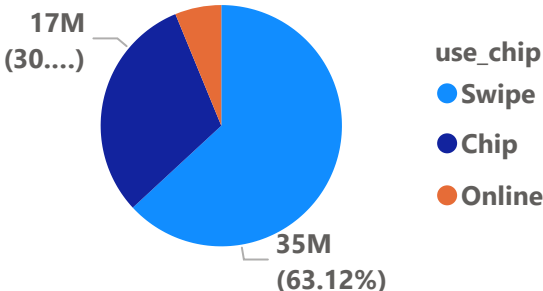
26 Feb...

## QTR Rev and total trans count

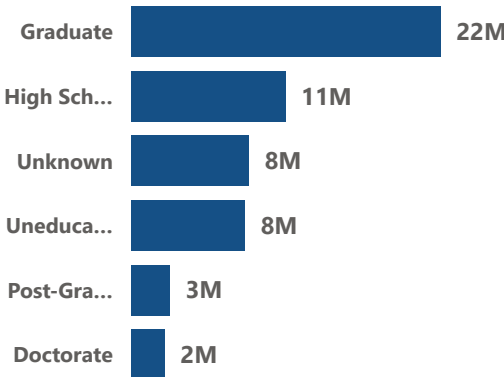
Sum of Revenue Sum of total\_trans\_ct



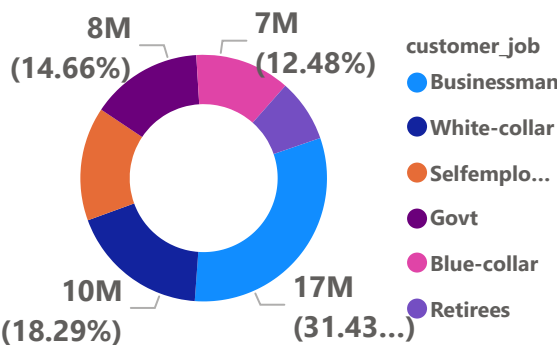
## Revenue by Chip



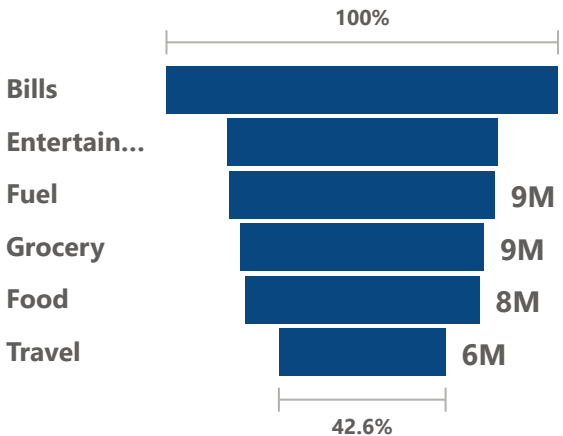
## Revenue by Education level



## Revenue by Customer job



## Revenue by Expenditure type



## Revenue by Card category

