

Credit Card Transaction Report

Q2

Q3

Q1

Q4

Week_Start_Date

All

Revenue

Transasction Count

Total Interest

Transaction Amount

55M

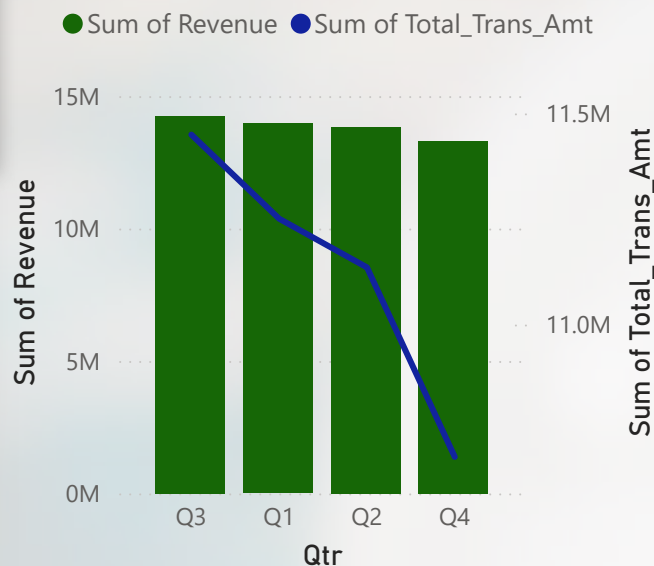
656K

7.84M

45M

Card_Category	Sum of Revenue	Sum of Total_Trans_Amt	Sum of Interest_Earned
Blue	46139398	36957875	64,95,887.74
Silver	5586332	4586746	8,12,081.28
Gold	2454072	2024078	3,73,784.16
Platinum	1135608	953314	1,61,629.05
Total	55315410	44522013	78,43,382.23

Revenue by Total Trans Amt per Qtr



F

M

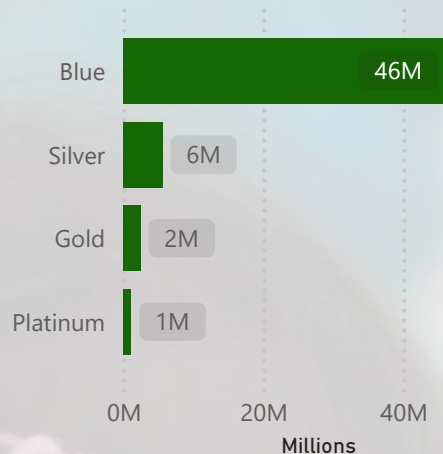
Blue

High

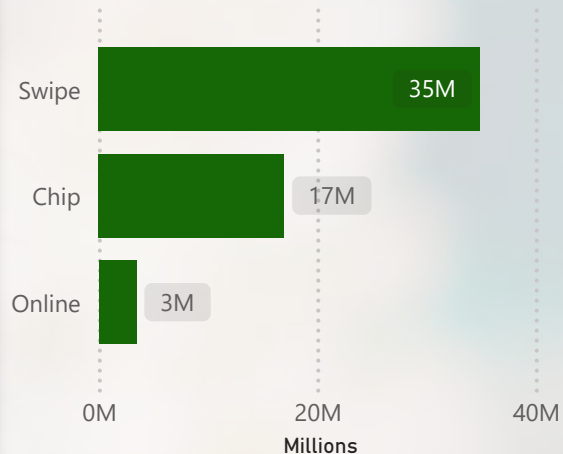
Low

Me...

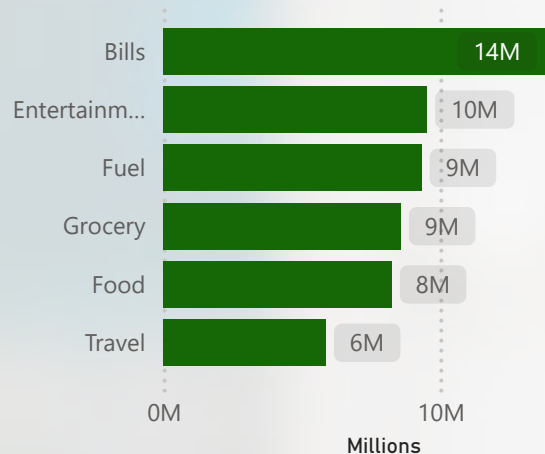
Revenue by Card Category



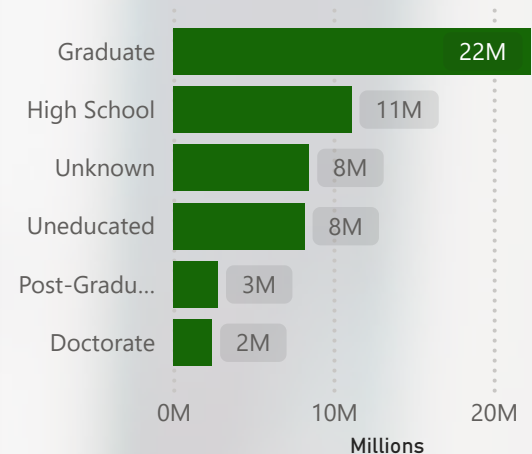
Revenue by Use Type



Revenue by Exp Type



Revenue by Education Lvl



Credit Card Customer Report

Q2

Q3

Q1

Q4

Week_Start_Date

All

Revenue

Income

Total Interest

CSS

55M

576M

7.84M

3.19

Customer_Job Sum of Revenue Sum of Income Sum of Interest_Earned

Businessman 17387832 186959919 25,39,390.31

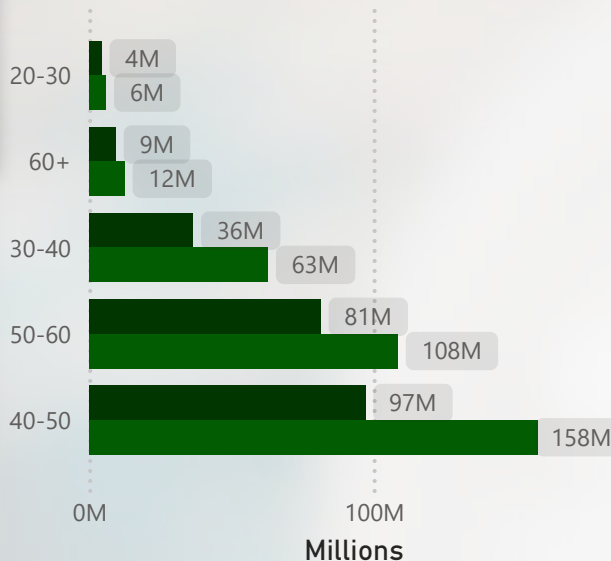
White-collar 10114656 103930055 14,41,073.93

Selfemployeed 8261758 75313288 11,19,741.81

Govt 8111701 88773989 11,60,016.37

Total 55315410 575914439 78,43,382.23

Revenue by Age Group



F

M

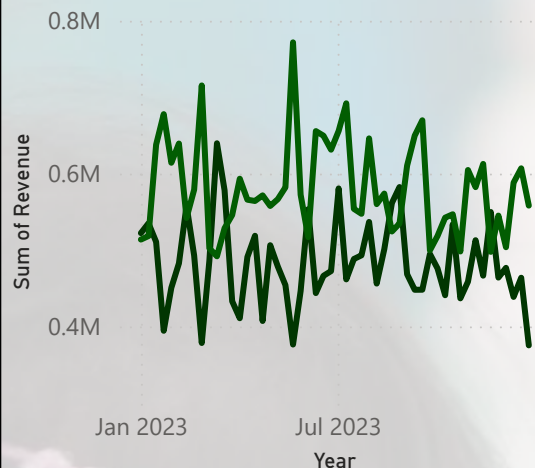
Blue

High

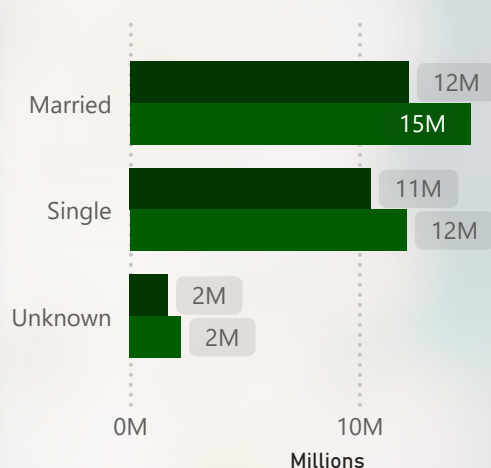
Low

Me...

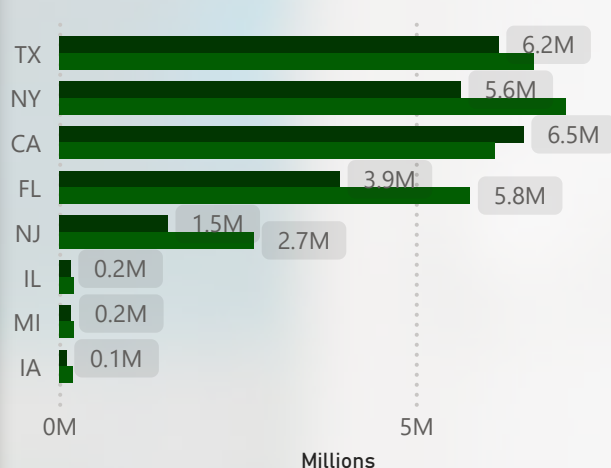
Revenue by Date



Revenue by Marital Status



Revenue by State



Revenue by Dependant

