

BlinkIt

India's Last Minute App

Outlet Location Type

All

Outlet Size

All

Item Type

All

\$1.20M

TOTAL SALES



\$141

AVERAGE SALES



8,523

NO. OF ITEMS



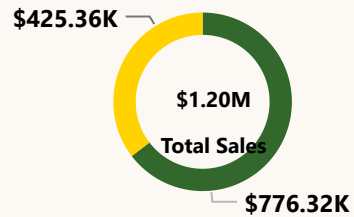
3.9

AVERAGE RATING



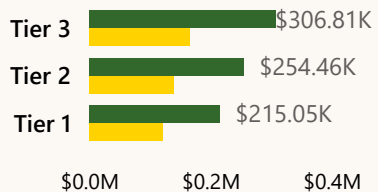
Fat Content

Low Fat Regular



Fat Content by outlet

Low Fat Regular



Total Sales by Item Type



Total Sales by Outlet Establishment

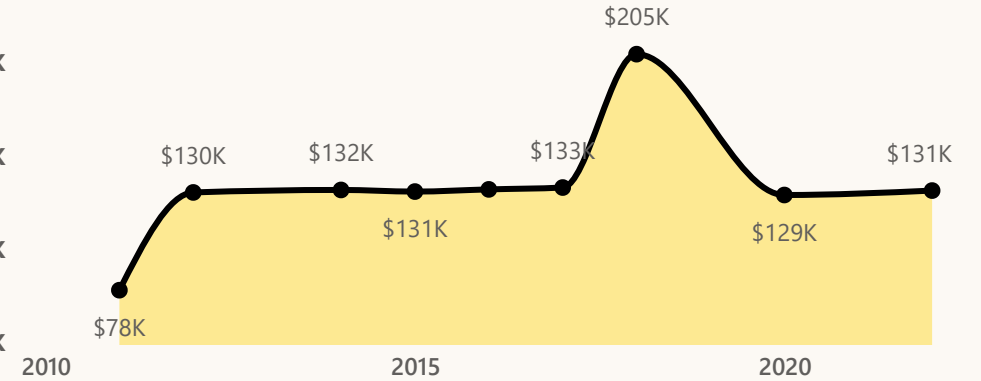
\$250K

\$200K

\$150K

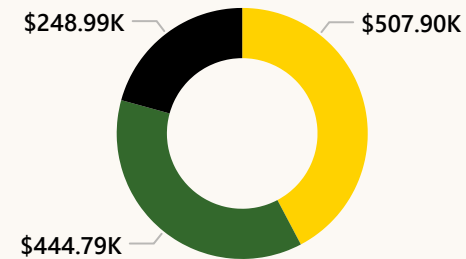
\$100K

\$50K

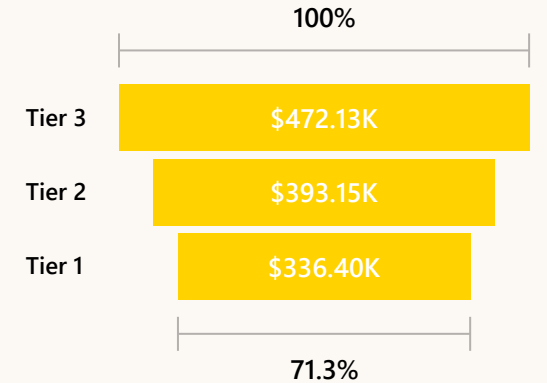


Outlet Size

Medium Small High



Outlet Location Type



Outlet Type	Total Sales	Average Sales	Number Of Items	Average Rating	Item Visibility
Grocery Store	\$1,51,939.15	\$140	1083	3.9	0.10
Supermarket Type1	\$7,87,549.89	\$141	5577	3.9	0.06
Supermarket Type2	\$1,31,477.78	\$142	928	3.9	0.06
Supermarket Type3	\$1,30,714.67	\$140	935	3.9	0.06