



BANK LOAN REPORT | SUMMARY

- Summary
- Overview
- DETAILS

STATE

All

GRADE

G

PURPOSE

All

Total Loan Applications

313

MTD0.0K

MoM-7.9%

Total Funded Amount

\$6.3M

MTD\$735.6K

MoM-13.5%

Total Amount Received

\$7.3M

MTD\$800.8K

MoM-10.0%

Avg Interest Rate

21.4%

MTD21.8%

MoM1.9%

Avg DTI

14.1%

MTD14.5%

MoM1.8%

GOOD LOAN ISSUED

68.7%

Good Loan Applications

215.0

Good Loan Funded Amount

\$4.5M

Good Loan Received Amount

\$6.3M

BAD LOAN ISSUED

31.3%

Bad Loan Applications

98.0

Bad Loan Funded Amount

\$1.8M

Bad Loan Received Amount

\$983.2K

LOAN STATUS								
Loan Status	Total Loan Applications	Total Funded Amount	Total Amount Received	MTD Loan Applications	MTD Funded Application	MTD Total Amount Received	AVG Intrest Rate	Avg DTI
Charged Off	98	\$1,829,225	\$983,165	10	\$232,575	\$134,248	21.50%	13.95%
Current	17	\$336,025	\$511,365	3	\$46,250	\$69,437	22.96%	13.59%
Fully Paid	198	\$4,182,825	\$5,771,527	22	\$456,750	\$597,085	21.22%	14.15%
Grand Total	313	\$6,348,075	\$7,266,057	35	\$735,575	\$800,770	21.40%	14.06%



BANK LOAN REPORT | OVERVIEW

Summary

Overview

DETAILS

Select Measure

Total Amount Received

STATE

All

GRADE

All

GOOD VS BAD LOAN

Good Loan

Total Loan Applications

33.2K

MTD

3.7K

MoM

5.5%

Total Funded Amount

\$370.2M

MTD

\$45.2M

MoM

12.4%

Total Amount Received

\$435.8M

MTD

\$52.8M

MoM

14.3%

Avg Interest Rate

11.8%

MTD

12.0%

MoM

4.0%

Avg DTI

13.2%

MTD

13.5%

MoM

2.3%

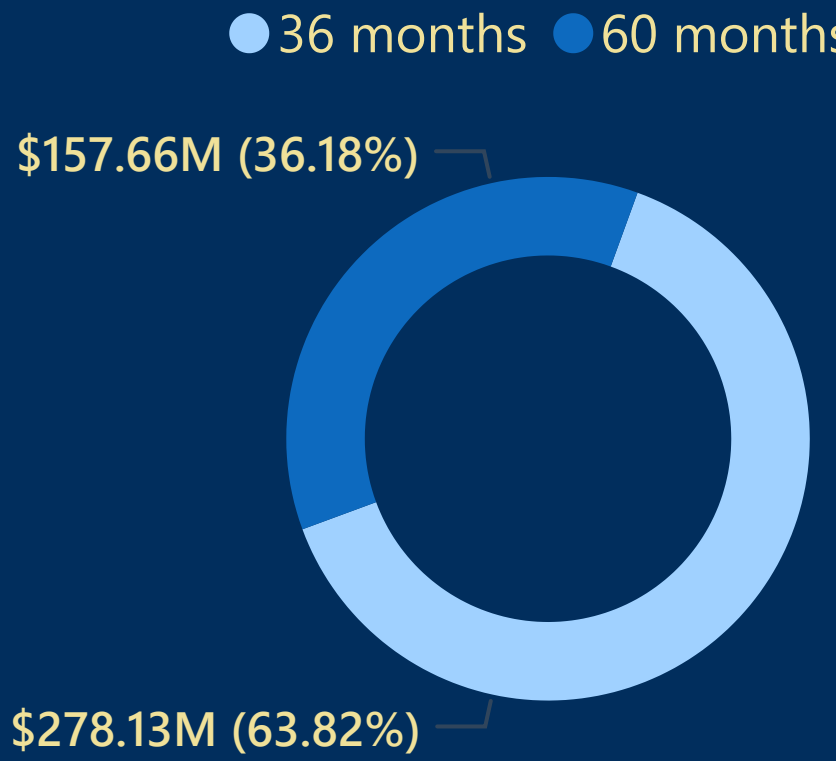
Total Amount Received by Month



address_state Total Amount Received

AK	\$972,360
AL	\$5,042,531
AR	\$2,633,132
AZ	\$9,304,205
CA	\$76,670,608
CO	\$9,191,121
CT	\$8,781,382
DC	\$2,820,808
DE	\$1,888,786
Total	\$435,786,170

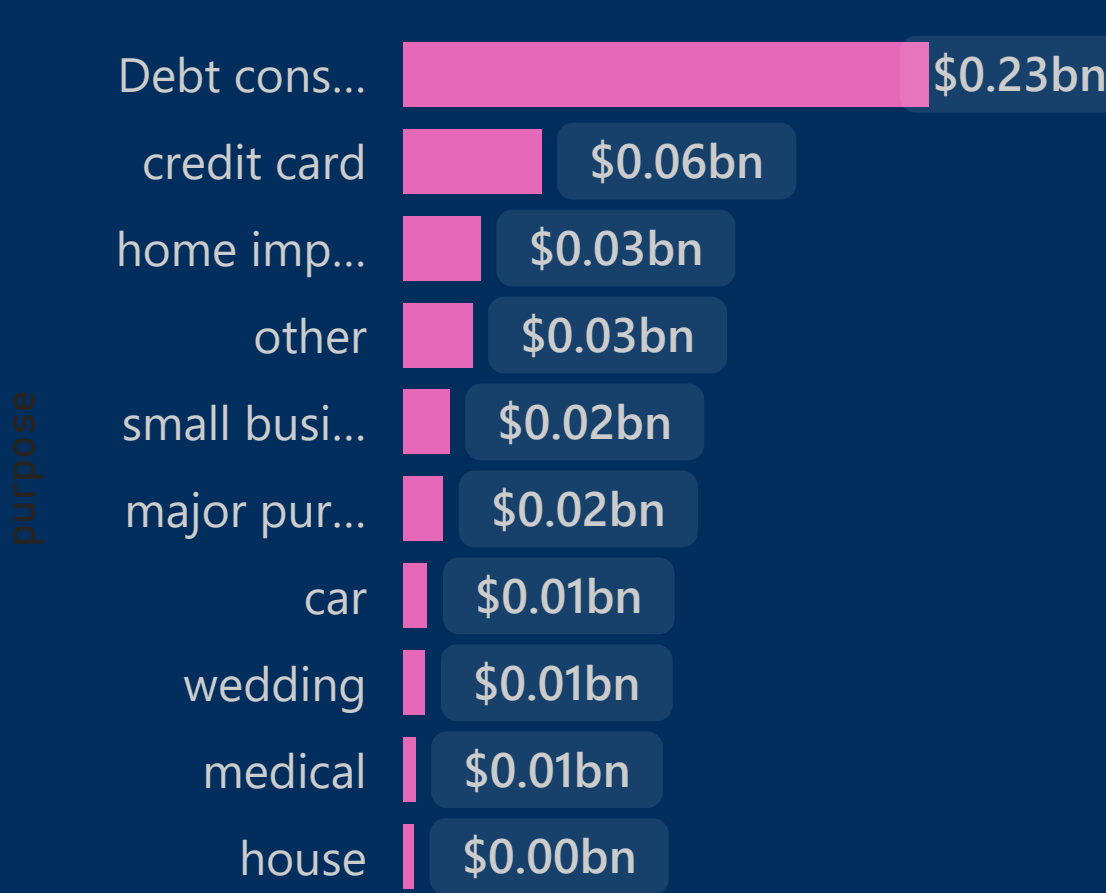
Total Amount Received by term




Total Amount Received by Emp length



Total Amount Received by purpose



Total Amount Received by home_ownership





1001

38.6K

4.3K

6.9%

\$435.8M

\$54.0M

13.0%

\$473.1M

\$58.1M

15.8%

12.0%

12.4%

3.5%

13.3%

13.7%

2.7%

Overview

DETAILS

Select Measure

Total Funded Amo... ▾

STATE

All

GRADE

All

PURPOSE

All

id	purpose	home_ownership	grade	issue_date	Total Funded Amount	Sum of int_rate	Sum of installment	Total Amount Received
632417	small business	OWN	F	Tuesday, May 11, 2021	\$35,000	0.20	932.17	\$10,430
653921	renewable_energy	MORTGAGE	D	Thursday, March 11, 2021	\$35,000	0.16	851.51	\$39,846
668166	credit card	MORTGAGE	G	Thursday, February 11, 2021	\$35,000	0.20	936.66	\$53,494
670409	Debt consolidation	RENT	F	Thursday, February 11, 2021	\$35,000	0.19	907.73	\$49,122
672549	credit card	MORTGAGE	E	Thursday, February 11, 2021	\$35,000	0.17	872.48	\$52,349
672680	Debt consolidation	OWN	E	Thursday, February 11, 2021	\$35,000	0.16	858.59	\$35,479
673070	Debt consolidation	MORTGAGE	E	Thursday, February 11, 2021	\$35,000	0.18	879.47	\$3,511
673667	credit card	MORTGAGE	D	Thursday, February 11, 2021	\$35,000	0.16	851.51	\$41,509
674426	Debt consolidation	MORTGAGE	F	Thursday, March 11, 2021	\$35,000	0.18	893.54	\$53,612
674448	Debt consolidation	MORTGAGE	G	Thursday, February 11, 2021	\$35,000	0.20	936.66	\$56,199
674846	home improvement	MORTGAGE	C	Thursday, February 11, 2021	\$35,000	0.14	1,192.83	\$41,819
674982	Debt consolidation	MORTGAGE	G	Thursday, February 11, 2021	\$35,000	0.21	951.21	\$14,374
Total					\$435,757,075	4,647.96	12,609,065.75	\$473,070,933