



Overall



Vehicle Type



Revenue



Cancellation




Ratings

Date

01-07-2024



29-07-2024



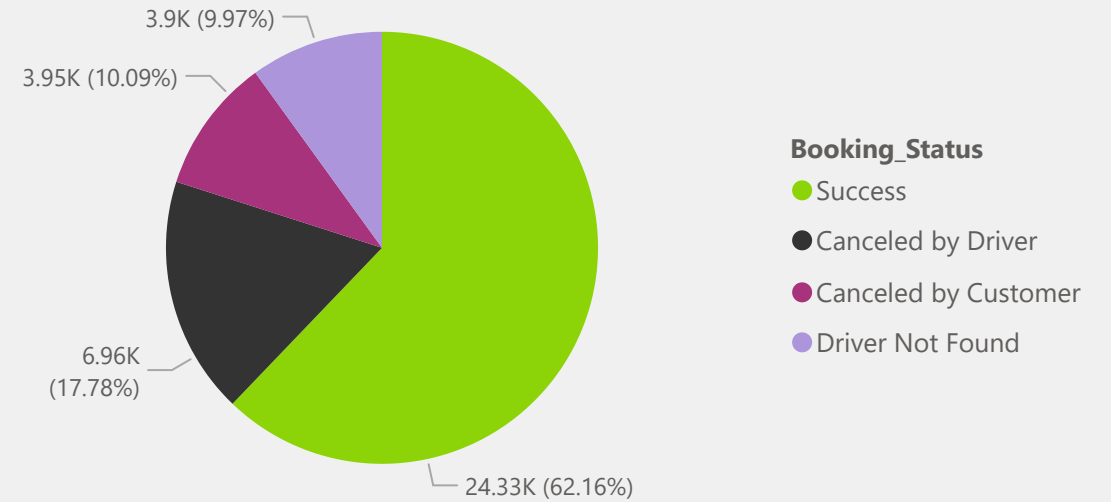
Total Bookings

39146

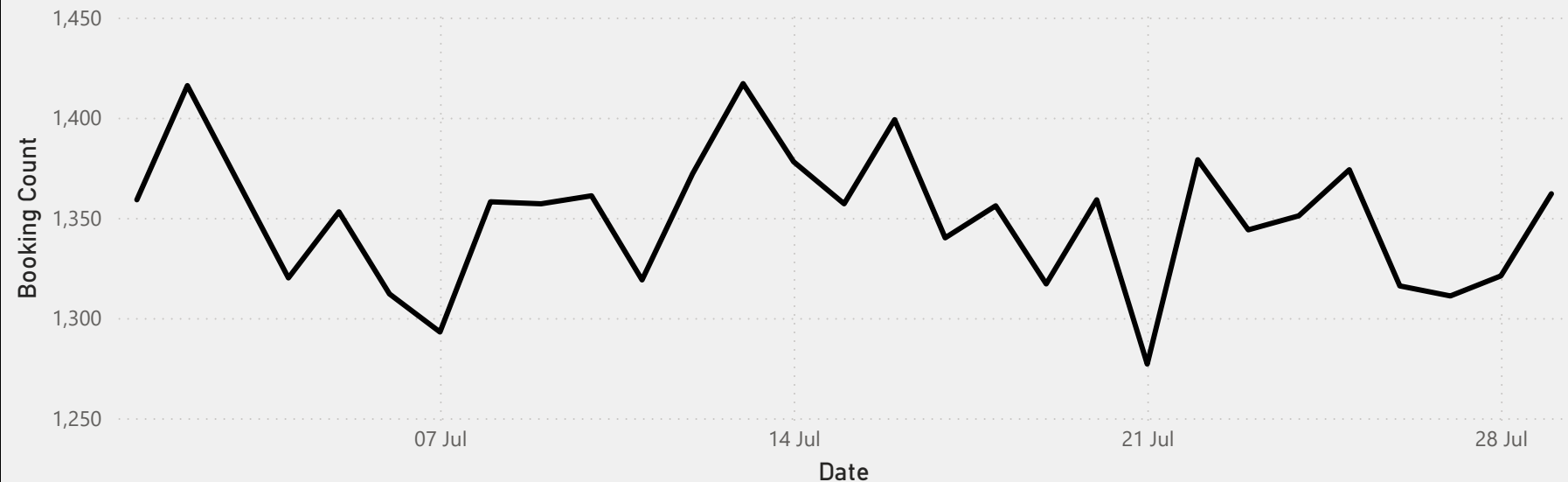
Total Booking Value

13M

Booking Status Breakdown



Ride Volume Over Time





Overall



Vehicle Type



Revenue



Cancellation



Ratings

01-07-2024 29-07-2024

Vehicle Type	Total Booking Value	Success Booking Value	Avg. Distance Travelled	Total Distance Travelled
 Prime Sedan	3.16M	1.97M	15.62	87K
 Prime SUV	3.05M	1.88M	15.36	87K
 Prime Plus	3.00M	1.84M	15.18	83K
 Mini	2.99M	1.85M	15.48	85K
 Auto	3.04M	1.91M	6.21	35K
 Bike	3.10M	1.92M	15.79	89K
 E-Bike	3.09M	1.89M	15.74	89K



Overall



Vehicle Type



Revenue

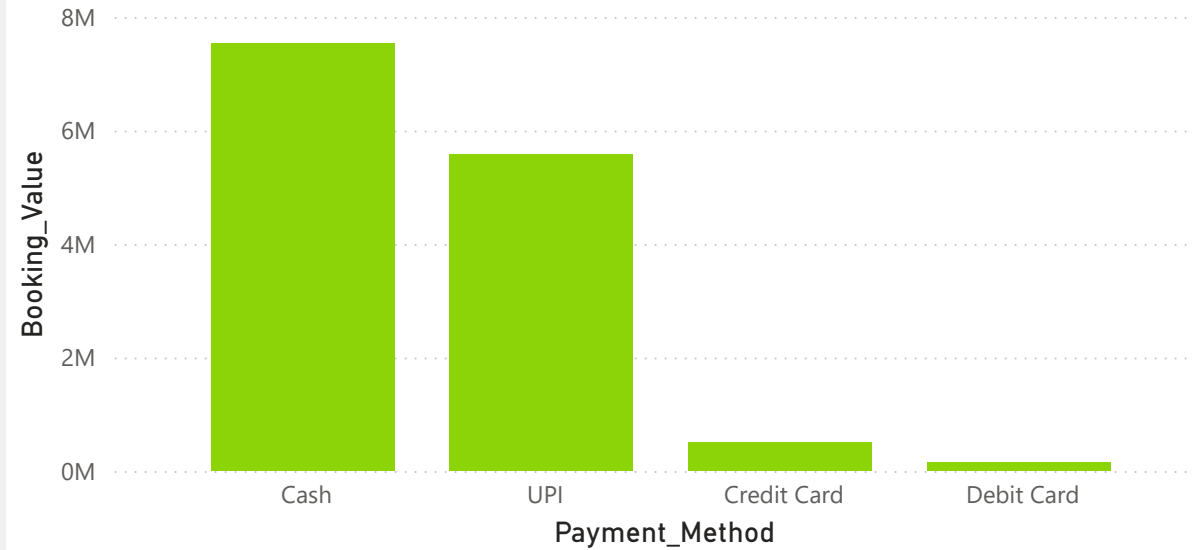


Cancellation



Ratings

Revenue by Payment Method




Date

01-07-2024



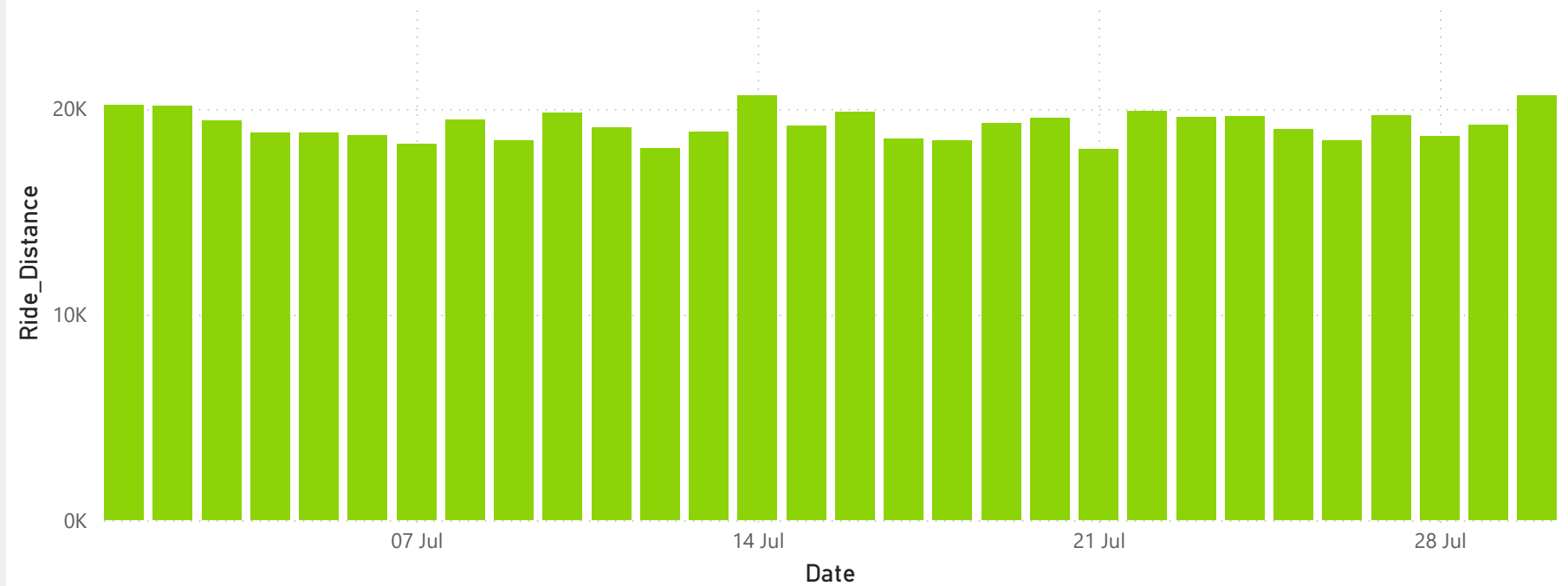
30-07-2024



Top 5 Customers

Customer_ID	Sum of Booking_Value
CID159493	3748
CID219102	3783
CID688426	3760
CID792698	4457
CID836942	3757
Total	19505

Revenue by Payment Method





Overall



Vehicle Type



Revenue



Cancellation



Ratings

Date

01-07-2024 30-07-2024

Total Bookings

40539

Succeeded Bookings

25207

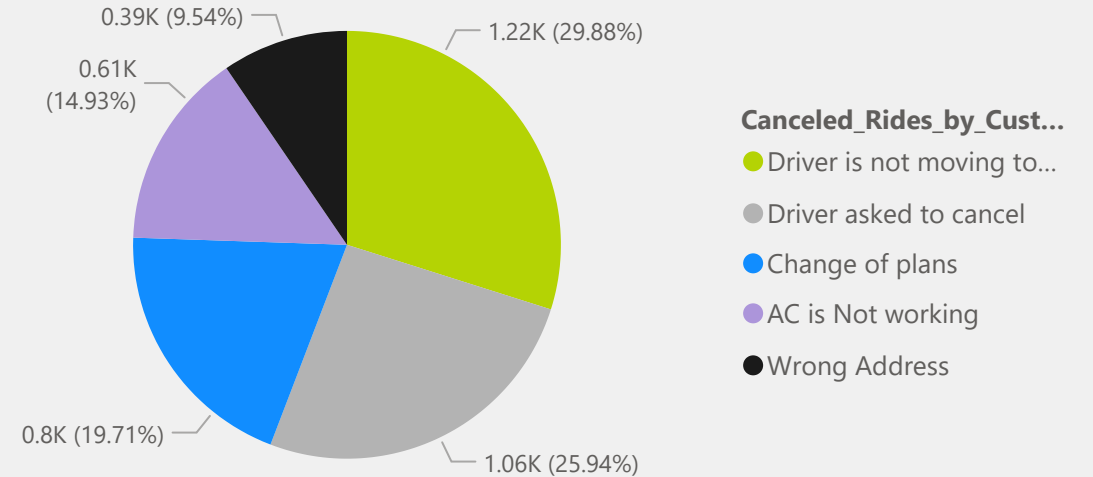
Cancelled Bookings

11291

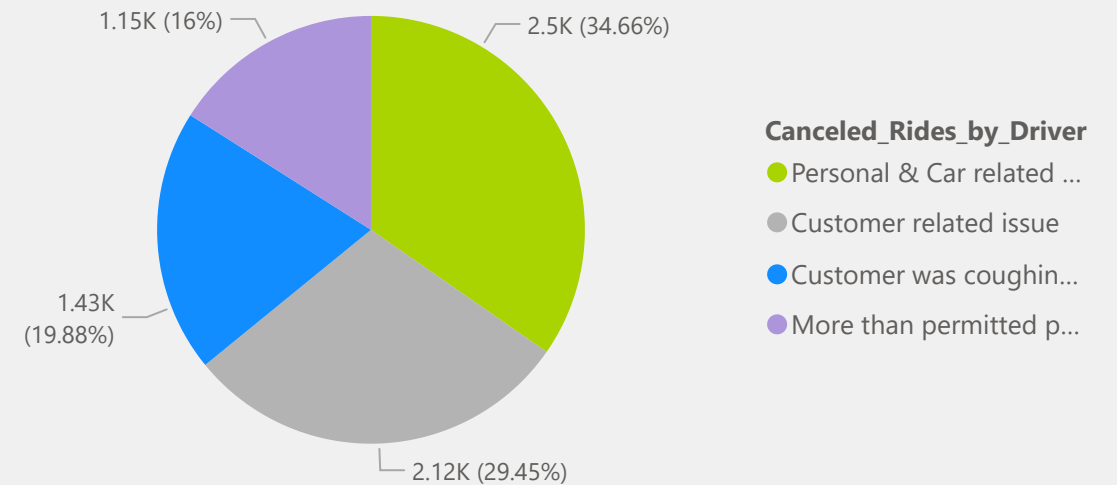
Cancellation Rate

27.85%

Cancelled Rides by Customers



Cancelled Rides by Drivers





Overall



Vehicle Type



Revenue



Cancellation




Ratings

Date

01-07-2024



30-07-2024



Driver Ratings

Prime Sedan	Prime SUV	Prime Plus	Mini	Auto	Bike	E-Bike
4.00	4.01	4.01	3.99	3.99	3.98	4.02

Customer Ratings

Prime Sedan	Prime SUV	Prime Plus	Mini	Auto	Bike	E-Bike
3.99	3.99	4.00	4.01	4.00	3.98	3.99