

# Super store Sales Dashboard

Region

Central

East

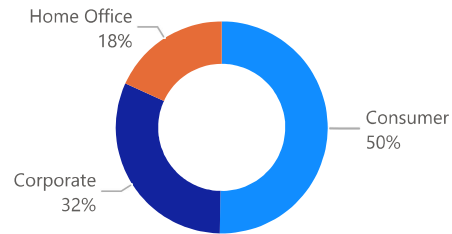
South

West

Profit

39.71K

### Sum of Sales by Segment

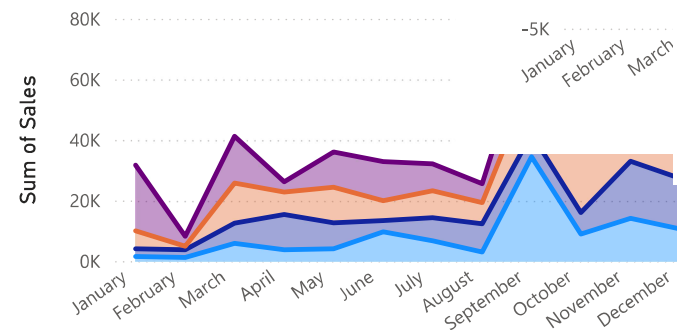


## Sales

501.24K

## Sum of Sales by Month and Year

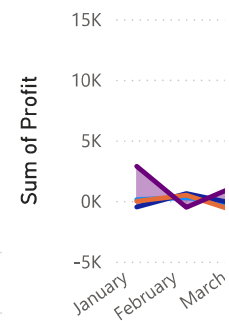
Year ● 2014 ● 2015 ● 2016 ● 2017



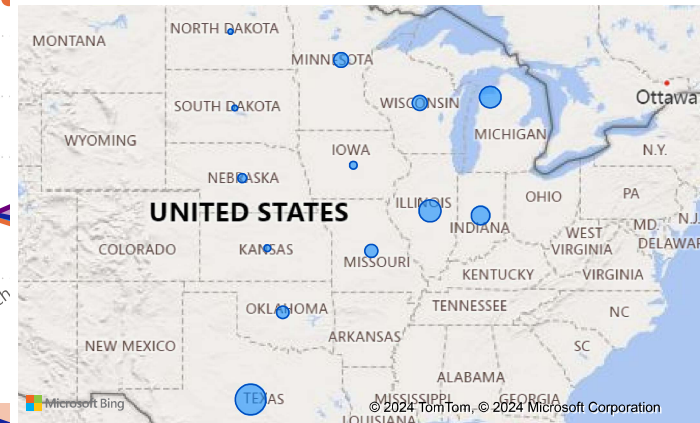
Month

### Sum of Profit by Month and Year

Year ● 2014 ● 2015 ●



### Sum of Sales and Sum of Profit by State



Sum of Sales by Category

