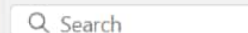




YearsSinceLastPromotion	YearsSinceLastPromotionGroup
0	Below 5 Years
1	Below 5 Years
2	Below 5 Years
3	Below 5 Years
4	Below 5 Years
5	5-10 Years
6	5-10 Years
7	5-10 Years
8	5-10 Years

### Data



- > Global\_Superstore2 (1)
- > Sheet1
- > Sheet2
- > tbl\_BusinessTravelLookUp
- > tbl\_DepartmentLookUp
- > tbl\_EducationFieldLookUp
- > tbl\_EducationLookUp
- > tbl\_EmployeeAttrition
- > tbl\_EnvironmentSatisfaction
- > tbl\_JobInvolvementLookUp
- > tbl\_JobRoleLookUp
- > tbl\_JobSatisfactionLookUp
- > tbl\_MaritalStatusLookUp
- > tbl\_PerformanceRating
- > tbl\_RelationshipSatisfaction
- > tbl\_WorkLifeBalanceLookUp

Add data fields here

Drill through

### Cross-report

Keep all filters

Add drill-through fields here

Cut

Copy

Format painter

Clipboard

Get data

Excel workbook data hub

OneLake data

SQL Server data

Enter data

Dataverse

Recent sources

Transform data

Refresh data

Queries

New visual

Text box

More visuals

Insert

New measure

Quick measure

Calculations

Sensitivity

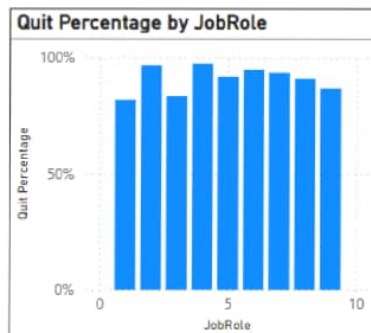
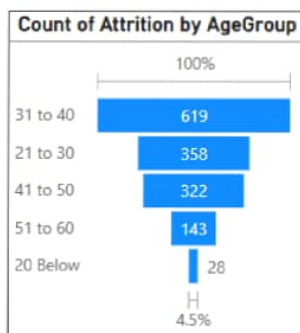
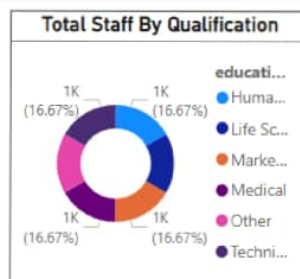
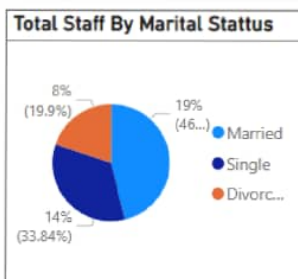

Sensitivity

Publish

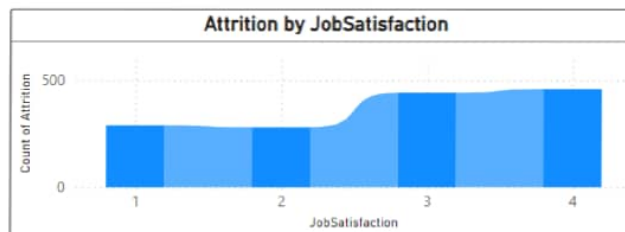
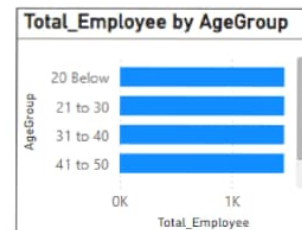
Share

Copilot

Copilot



worklifebalance_desc	Total_Employee
Bad	1470
Best	1470
Better	1470
Good	1470
<b>Total</b>	<b>1470</b>



Visualizations

Build visual

Global\_Superstore2 (1)

Sheet1

Sheet2

tbl\_BusinessTravelLo...

tbl\_DepartmentLookUp...

tbl\_EducationFieldLo...

tbl\_EducationLookUp...

tbl\_EmployeeAttrition

tbl\_EnvironmentSatisf...

tbl\_JobInvolvementLo...

tbl\_JobRoleLookUp...

tbl\_JobSatisfactionLo...

tbl\_MaritalStatusLook...

tbl\_PerformanceRatin...

tbl\_RelationshipSatisf...

tbl\_WorkLifeBalanceLo...

Values

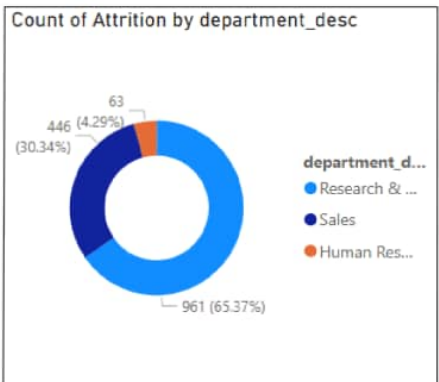
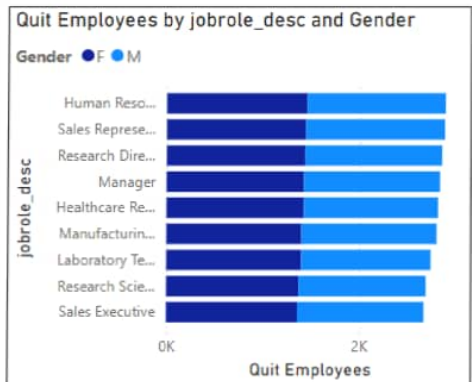
Add data fields here

Drill through

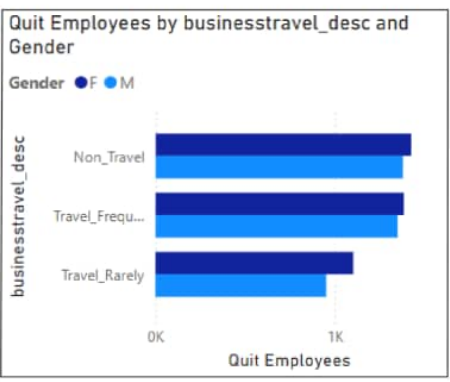
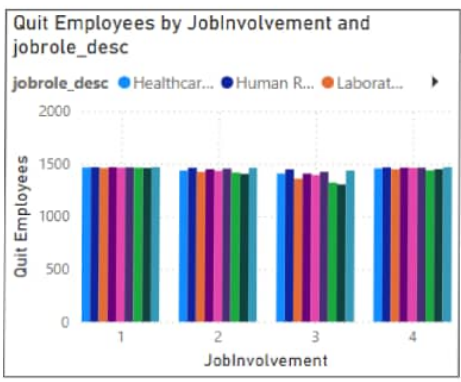
Cross-report

Keep all filters

Add drill-through fields here



jobrole_desc	Quit Employees
Healthcare Representative	1348
Human Resources	1430
Laboratory Technician	1273
Manager	1373
Manufacturing Director	1335
Research Director	1392
Research Scientist	1225
Sales Executive	1201
Sales Representative	1420
Total	237



Visualizations

Build visual

Values

Add data fields here

Drill through

Cross-report ☐

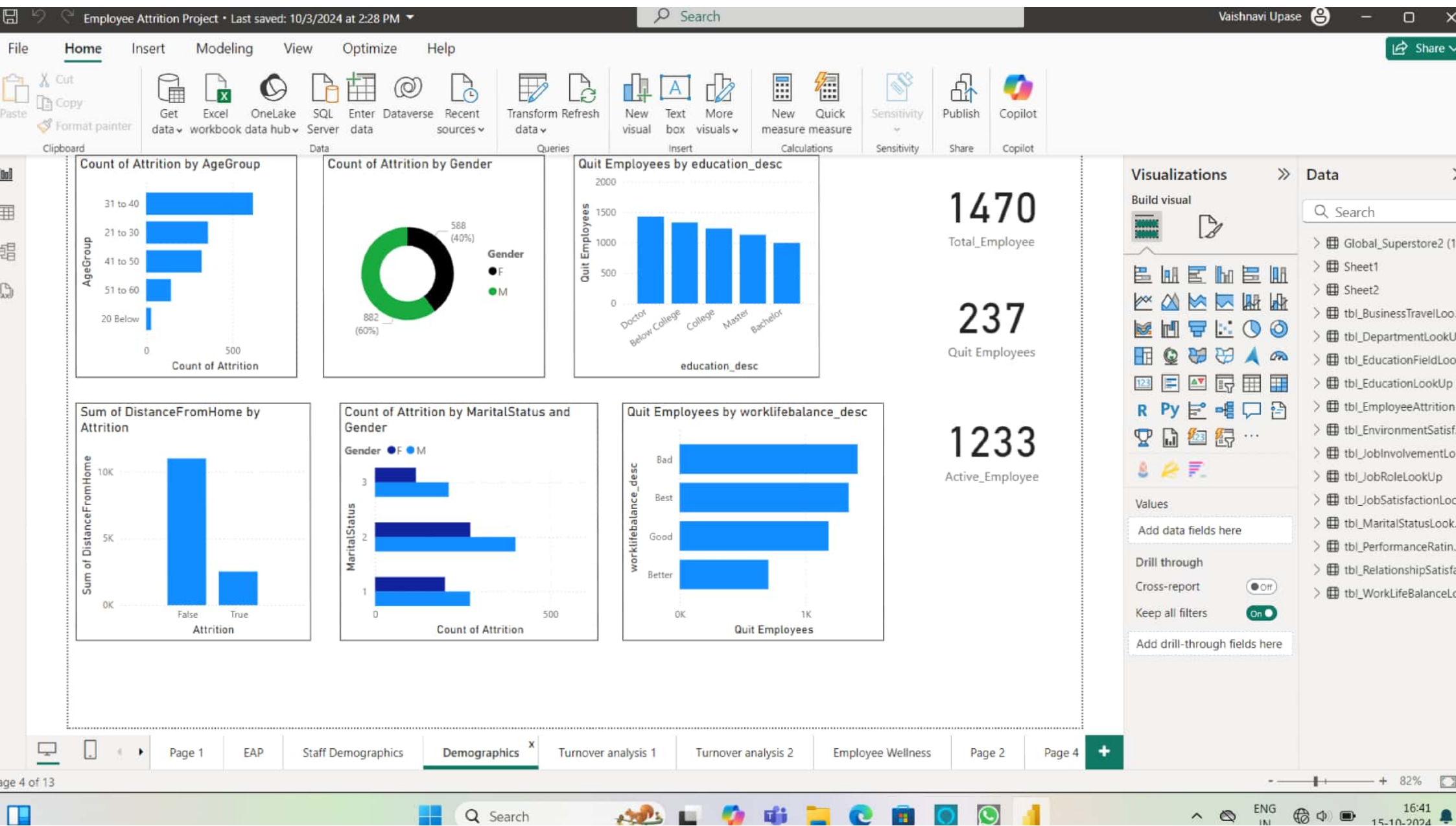
Keep all filters ☒

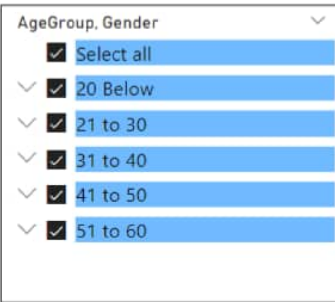
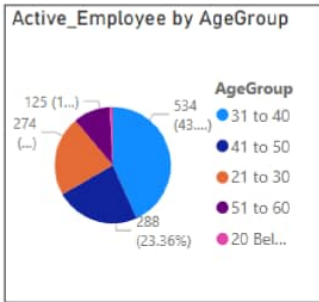
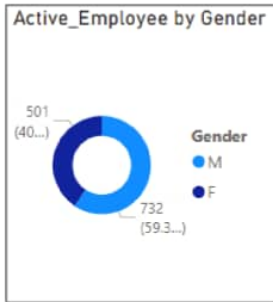
Add drill-through fields here

Data

- Search
- Global\_Superstore2 (1)
  - Sheet1
  - Sheet2
  - tbl\_BusinessTravelLookUp
  - tbl\_DepartmentLookUp
  - tbl\_EducationFieldLookUp
  - tbl\_EducationLookUp
  - tbl\_EmployeeAttrition
  - tbl\_EnvironmentSatisfaction
  - tbl\_JobInvolvementLookUp
  - tbl\_JobRoleLookUp
  - tbl\_JobSatisfactionLookUp
  - tbl\_MaritalStatusLookUp
  - tbl\_PerformanceRating
  - tbl\_RelationshipSatisfaction
  - tbl\_WorkLifeBalanceLookUp





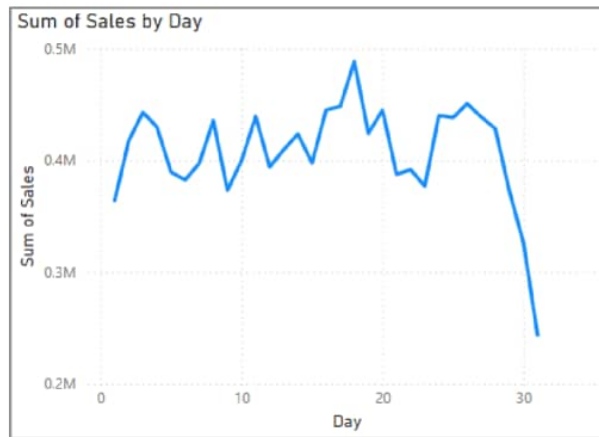


Ask a question about your data

Try one of these to get started

- top TWY groups by total employee
- top year since last promotion group by total employee

Show all suggestions



**Visualizations** >> **Data**

Build visual

Search

- Global\_Superstore2 (1)
- Sheet1
- Sheet2
- tbl\_BusinessTravelLo...
- tbl\_DepartmentLookU...
- tbl\_EducationFieldLo...
- tbl\_EducationLookUp
- tbl\_EmployeeAttritio...
- tbl\_EnvironmentSatis...
- tbl\_JobInvolvementLo...
- tbl\_JobRoleLookUp
- tbl\_JobSatisfactionLo...
- tbl\_MaritalStatusLook...
- tbl\_PerformanceRatin...
- tbl\_RelationshipSatis...
- tbl\_WorkLifeBalanceLo...

Values

Add data fields here

Drill through

Cross-report ☐ Off

Keep all filters ☒ On

Add drill-through fields here

Cut

Copy

Format painter

Clipboard

Get data

Excel workbook data hub

OneLake Server Data

Enter data

Dataverse

Recent sources

Transform data

Refresh data

Queries

New visual

Text box

More visuals

Insert

New measure

Quick measure

Calculations

Sensitivity

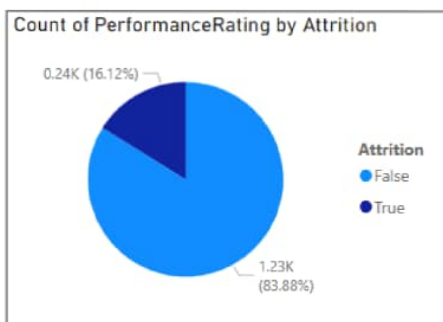
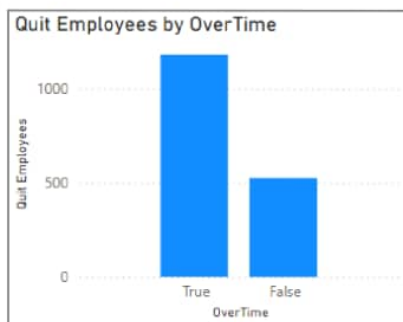
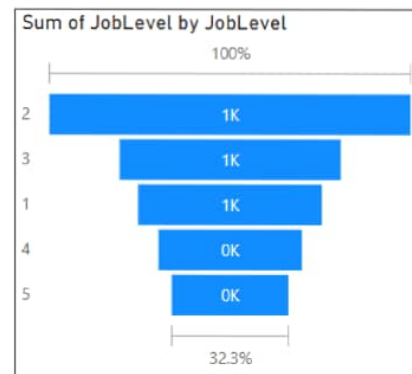
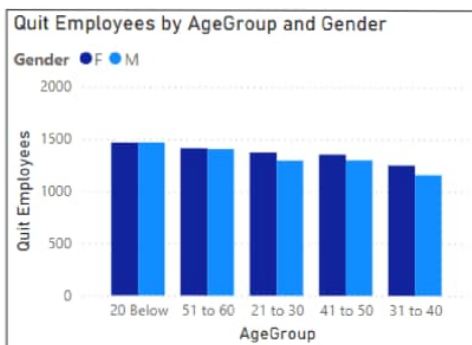
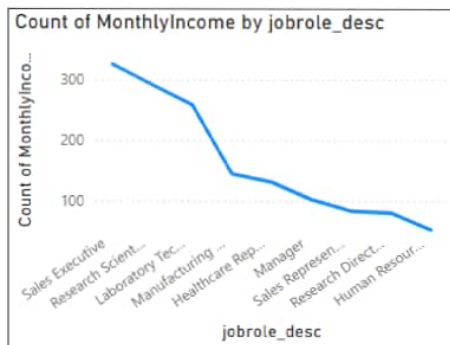
Sensitivity

Publish

Share

Copilot

Copilot



Visualizations

Build visual

Values

Add data fields here

Drill through

Cross-report ☐

Keep all filters ☒

Add drill-through fields here

Data

Search

Global\_Superstore2 (1)

Sheet1

Sheet2

tbl\_BusinessTravelLo...

tbl\_DepartmentLookUp...

tbl\_EducationFieldLo...

tbl\_EducationLookUp...

tbl\_EmployeeAttrition...

tbl\_EnvironmentSatisf...

tbl\_JobInvolvementLo...

tbl\_JobRoleLookUp...

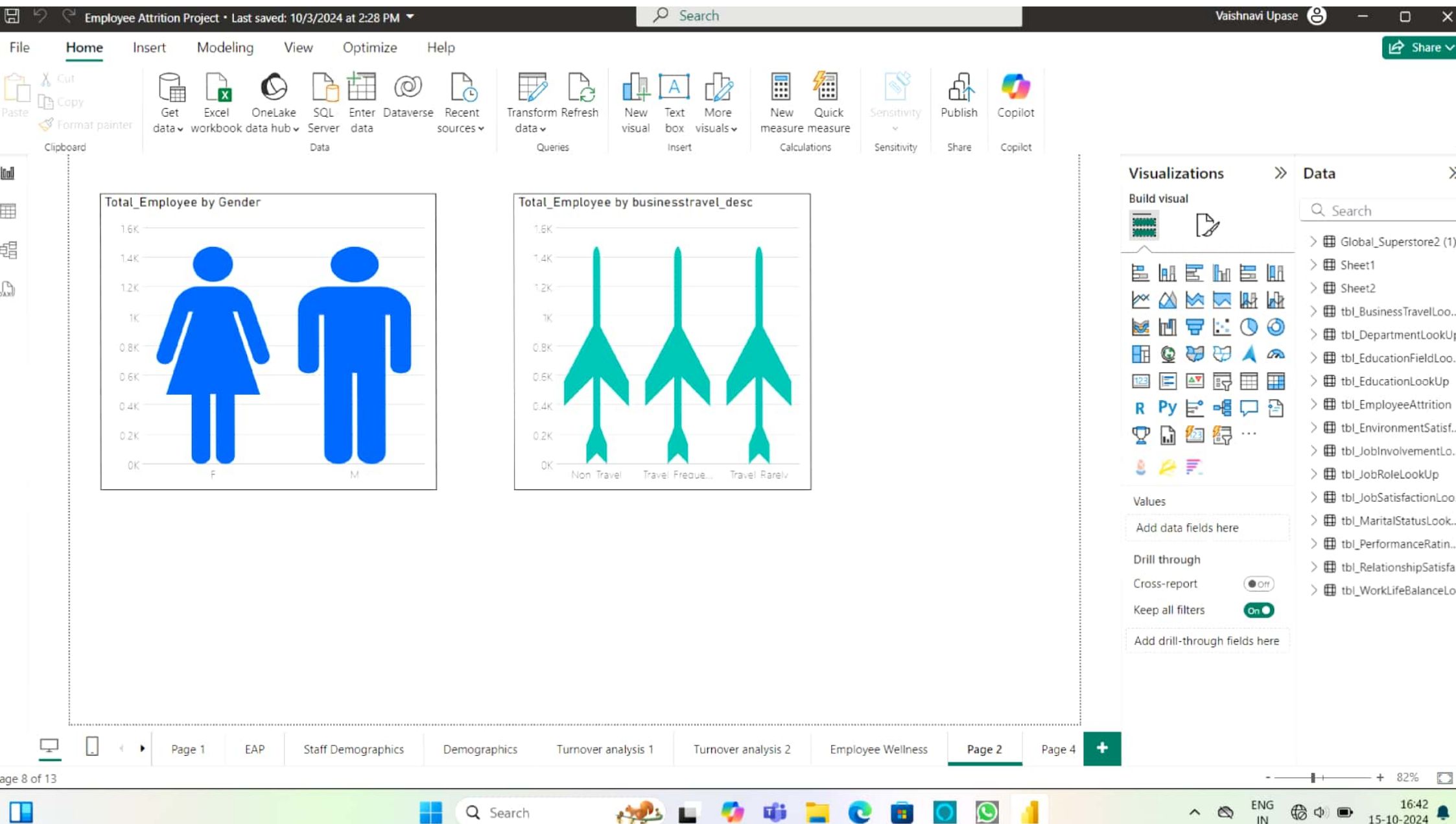
tbl\_JobSatisfactionLo...

tbl\_MaritalStatusLook...

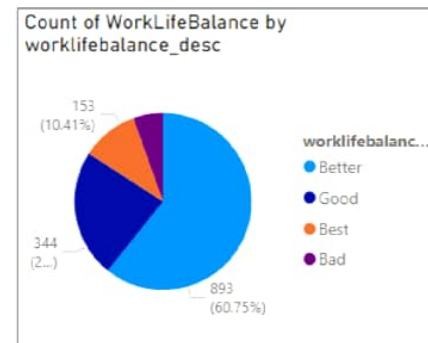
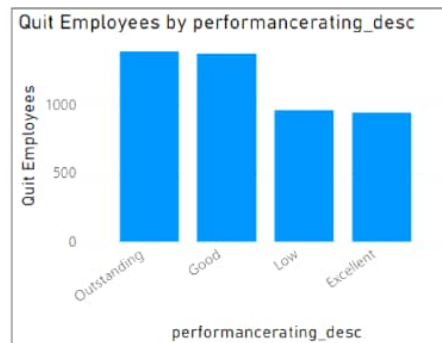
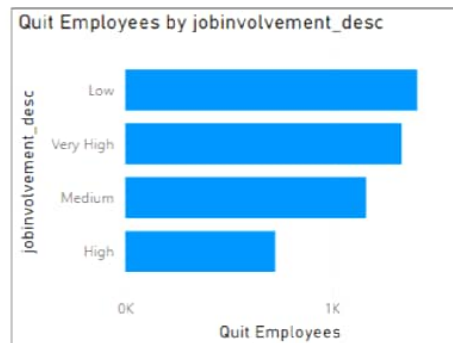
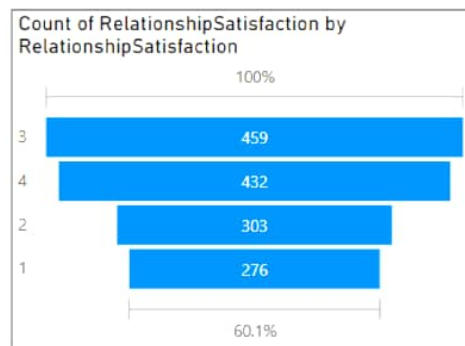
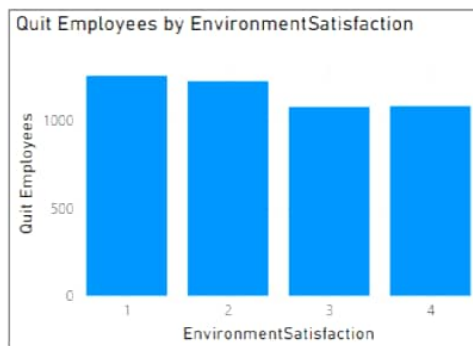
tbl\_PerformanceRatin...

tbl\_RelationshipSatisf...

tbl\_WorkLifeBalanceLo...

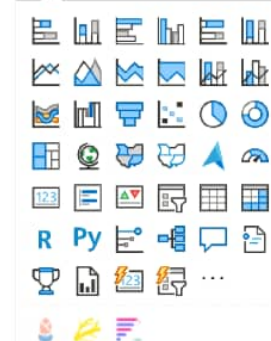






## Visualizations

Build visual



Values

Add data fields here

Drill through

Cross-report

Off

Keep all filters

On

Add drill-through fields here

## Data

Search

- Global\_Superstore2 (1)
- Sheet1
- Sheet2
- tbl\_BusinessTravelLo...
- tbl\_DepartmentLookU...
- tbl\_EducationFieldLo...
- tbl\_EducationLookUp...
- tbl\_EmployeeAttrition
- tbl\_EnvironmentSatisf...
- tbl\_JobInvolvementLo...
- tbl\_JobRoleLookUp
- tbl\_JobSatisfactionLo...
- tbl\_MaritalStatusLook...
- tbl\_PerformanceRatin...
- tbl\_RelationshipSatisf...
- tbl\_WorkLifeBalanceLo...



Employee Attrition Project • Last saved: 10/3/2024 at 2:28 PM

Search

Vaishnavi Upase

Share

FileHomeInsertModelingViewOptimizeHelp

Get dataExcelOneLakeSQL ServerEnter dataDataverseRecent sources

Transform dataRefresh data

New visualText box insertMore visuals

New measureQuick measure

SensitivitySensitivity

PublishShare

CopilotCopilot

Customer Name	Sum of Sales
Christopher Conant	35,187.08
Greg Tran	35,550.95
Sean Miller	35,170.93
Tamara Chand	37,457.33
Tom Ashbrook	40,488.07
<b>Total</b>	<b>1,83,854.37</b>

Sum of Sales

12.64M

0.00M25.29M

Year
2011
2012
2013
2014
2015

Sum of Sales by Country and Year

02,0004,0006,000

United States7,362

France5,326

Germany4,698

Brazil4,205

Australia3,591

Indonesia3,183

Jordan2,967

2,388

United Kingdom2,225

Philippines2,170

2015

Visualizations

Build visual

Values

Add data fields here

Drill through

Cross-reportOff

Keep all filtersOn

Add drill-through fields here

Data

Search

Global\_Superstore2 (1)

Sheet1

Sheet2

tbl\_BusinessTravelLoo...

tbl\_DepartmentLookUp...

tbl\_EducationFieldLoo...

tbl\_EducationLookUp...

tbl\_EmployeeAttrition...

tbl\_EnvironmentSatisf...

tbl\_JobInvolvementLo...

tbl\_JobRoleLookUp...

tbl\_JobSatisfactionLo...

tbl\_MaritalStatusLook...

tbl\_PerformanceRatin...

tbl\_RelationshipSatisf...

tbl\_WorkLifeBalanceLo...

Demographics

Turnover analysis 1

Turnover analysis 2

Employee Wellness

Page 2

Page 4

Filters

Page 3

Page 5x

Page 6

+

Page 12 of 13

Search

ENG IN

16:42

15-10-2024