



CryptoSafe

2FA

Username

\*\*\*\*\*

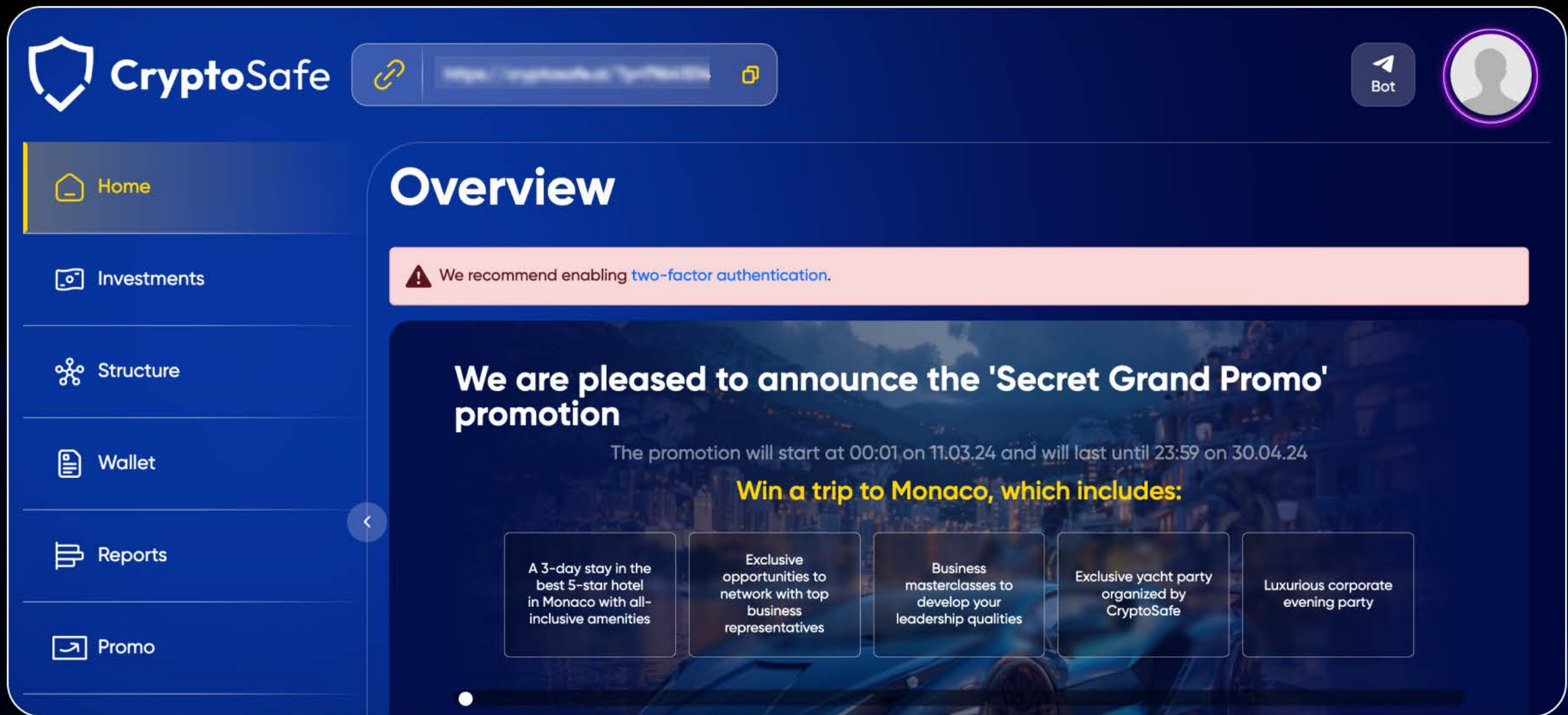
☐ Remember Me [Forgot Password?](#)

LOGIN

REGISTER



# How to install 2FA

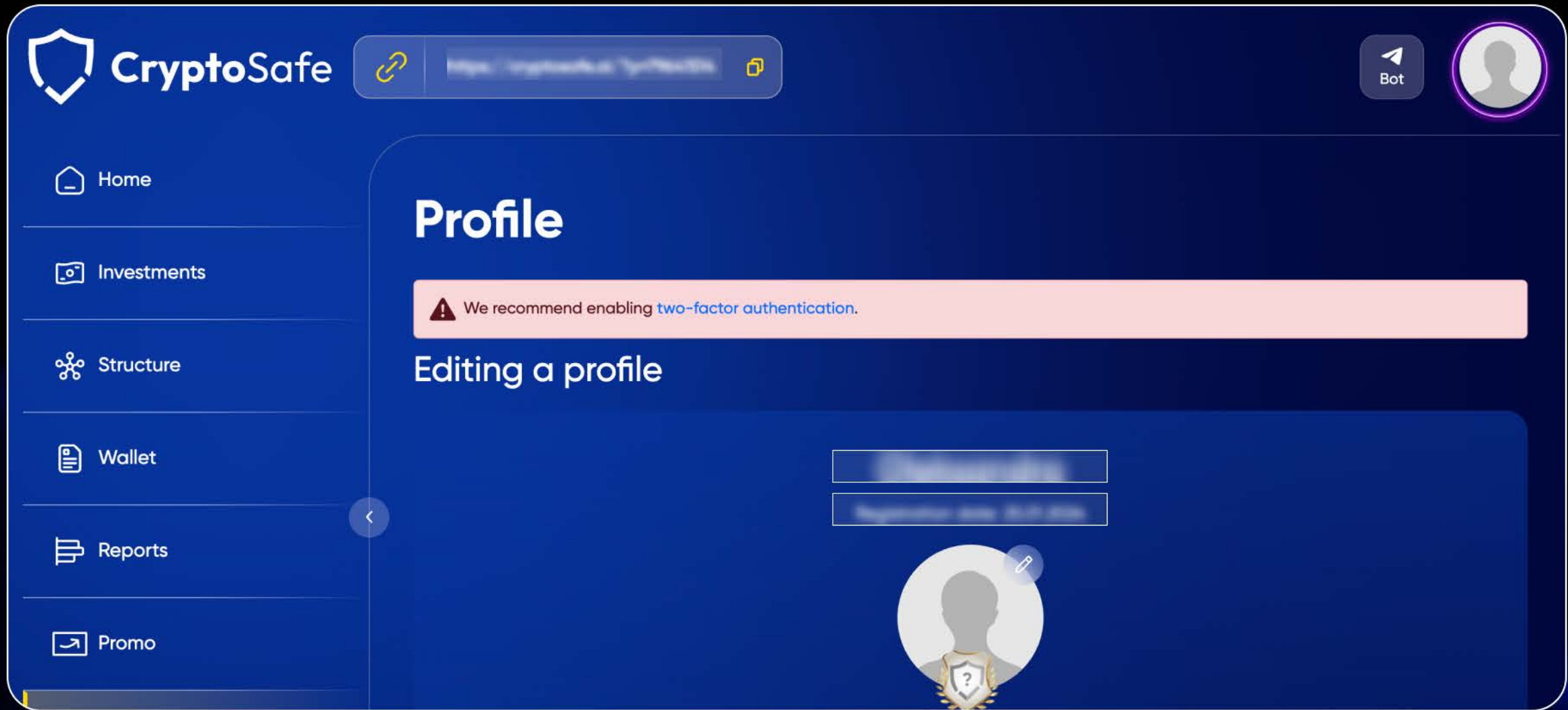


1.

Log in to your personal account on the CryptoSafe platform.

**Click on the alert to enable 2FA.**





**2.** Navigate to your personal profile.

Log Out

## Security and notifications

Profile

Passwords and security

Verification

Name\*

Jan

Surname\*

Hofmann

Country

Польша

### Social media

Facebook



Facebook

Telegram



Telegram

Whatsapp



Whatsapp

Linkedin



Linkedin

Instagram



Instagram

Twitter



Twitter

# 3.

Scroll down and select "**Passwords and Security**"

Log Out

Security and notifications

ProfilePasswords and securityVerification

Change password

Password

.....

Enter a new password

.....

Repeat new password

.....

Change

Change financial password

Financial password

.....

Enter your new financial password

.....

Repeat new financial password

.....

Change

4. Scroll down to **Two-Factor Authentication.**



## Two-factor authentication



To increase the level of protection for your account, enable two-factor authentication. Select one of the two-step verification methods provided



Scan the QR code or enter manually. Save this backup code. It can be used to restore access

Code

23LXJ7XVDTLLCT2RXAZASYN6KZAJWAUX



Code from the 2FA application

Enter the code from the application

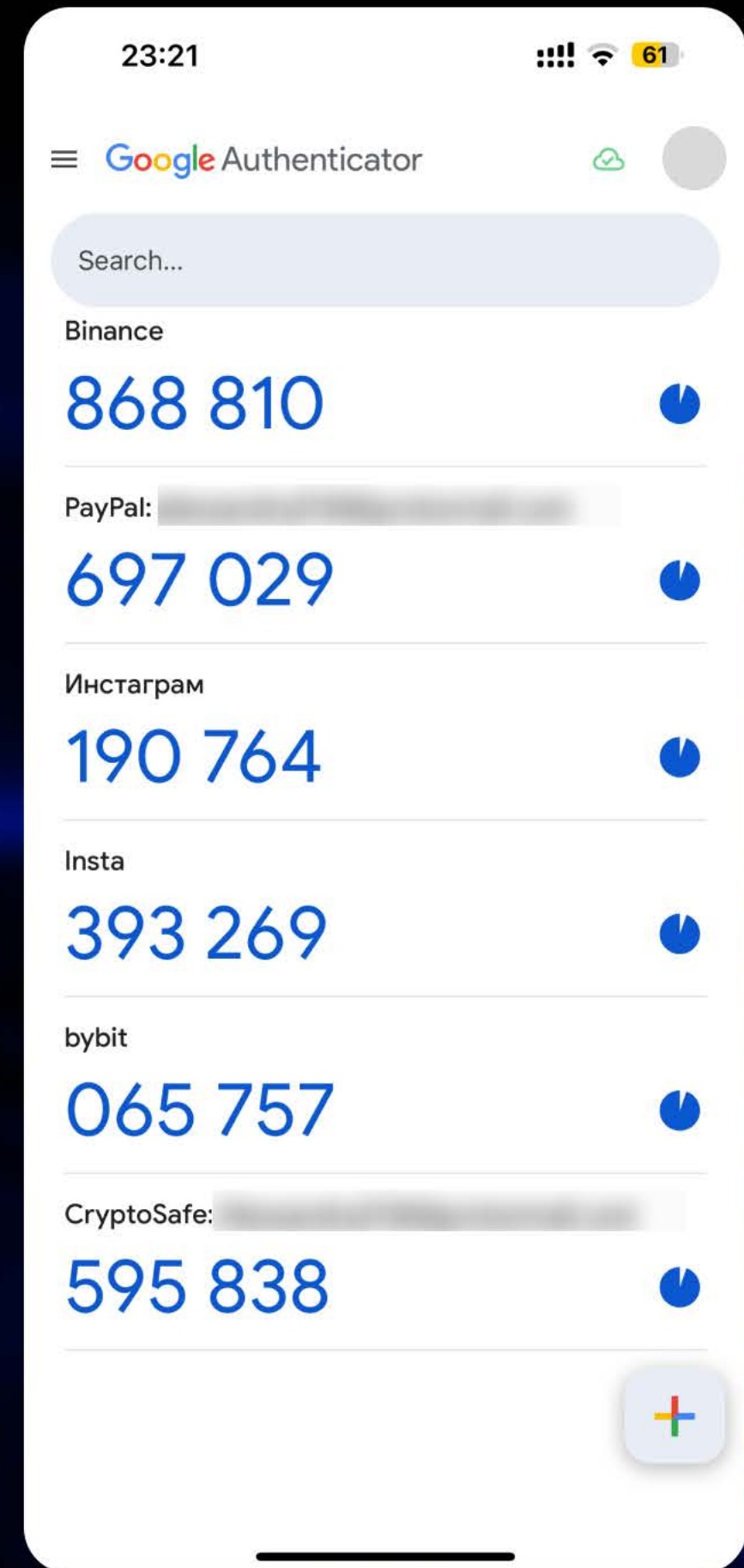
**Enable 2FA**

5.

# 6.

Then, go to Google Authenticator, press the **"+" button**, and choose a convenient method of adding: either "Enter a setup key" or "Scan a QR code."

**Take the code or scan from the page above.**





## Two-factor authentication



To increase the level of protection for your account, enable two-factor authentication. Select one of the two-step verification methods provided



Scan the QR code or enter manually. Save this backup code. It can be used to restore access

Code

23LXJ7XVDTLLCT2RXAZASYN6KZAJWAUX



Code from the 2FA application

Enter the code from the application

Enable 2FA

**7.** Paste it into the "Code from the 2FA application" field and click **"Enable 2FA"**.

**2FA has been successfully set up.**