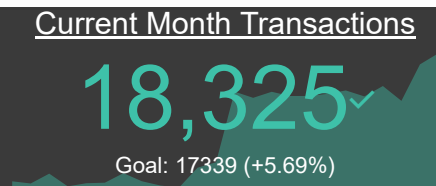




Product Brand	Total Transaction	Total Profit	Profit Margin	Return Rate
Hermanos	8,071	\$33,167	58.54%	1.1%
Tell Tale	7,694	\$29,926	58.04%	1.0%
Ebony	7,685	\$29,749	59.82%	0.9%
Tri-State	7,438	\$29,065	58.90%	1.0%
High Top	7,153	\$28,503	60.39%	1.0%
Nationeel	6,499	\$27,446	60.47%	1.1%
Fast	6,188	\$24,747	61.05%	1.1%
Fort West	6,175	\$23,951	59.79%	0.9%
Horatio	6,121	\$25,589	58.44%	1.2%
Best Choice	6,000	\$25,901	60.60%	0.8%
Sunset	5,856	\$20,803	60.49%	1.0%
Red Wing	5,806	\$23,624	59.37%	1.1%
Big Time	5,797	\$23,710	60.26%	1.0%
Carrington	5,622	\$21,468	59.52%	0.9%
Cormorant	5,382	\$22,502	61.52%	0.9%
High Quality	5,323	\$24,008	60.00%	1.0%
BBB Best	5,254	\$19,375	62.10%	0.9%
Imagine	5,225	\$21,742	61.51%	1.0%
Denny	5,223	\$23,050	58.07%	0.9%
Golden	5,218	\$19,403	58.71%	0.9%
PigTail	5,180	\$17,338	60.68%	1.0%
Super	5,120	\$19,600	60.66%	0.9%
Landslide	4,951	\$15,987	58.63%	1.0%
Plato	4,912	\$18,503	63.55%	1.0%
CDR	4,574	\$18,008	59.03%	1.0%
Better	4,073	\$13,193	61.14%	1.0%
Just Right	3,906	\$14,249	59.54%	0.9%
Pleasant	3,757	\$14,966	60.19%	1.0%
Carlson	3,724	\$15,266	61.09%	1.1%
Total	269,720	\$1,052,819	59.67%	1.0%



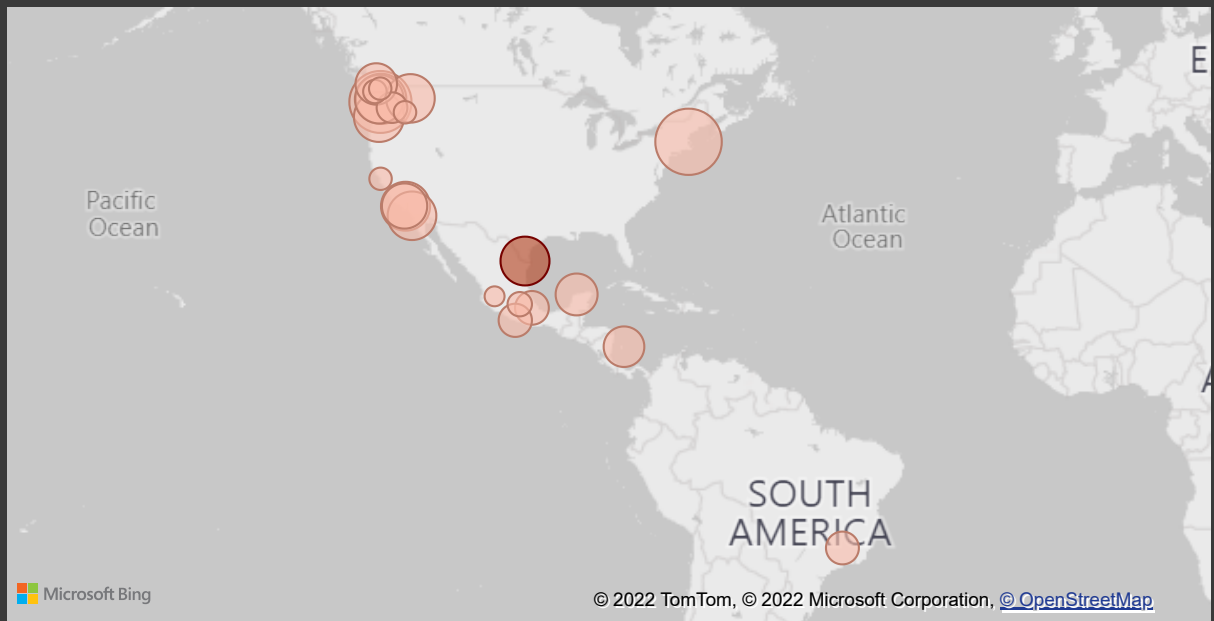
Select all

Canada

Mexico

USA

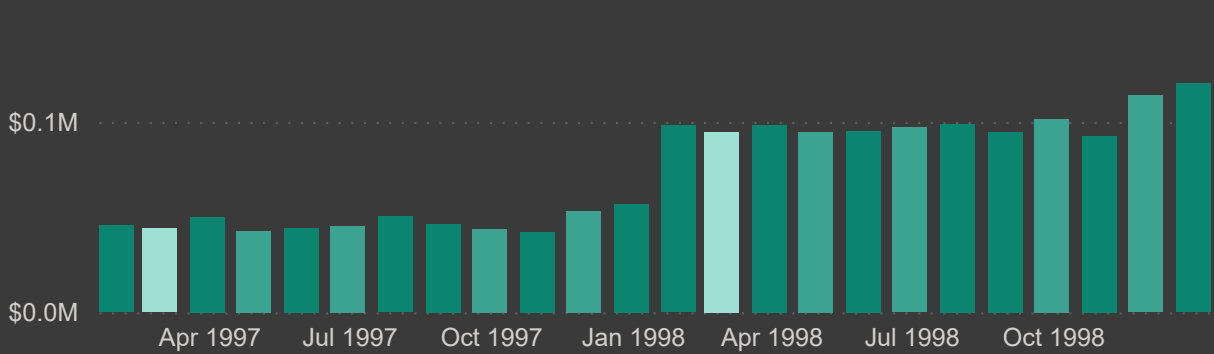
Total Transactions by City



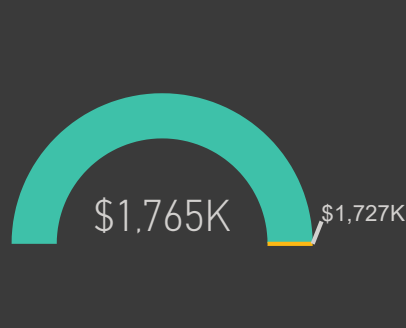
Total Transactions by State



Total Revenue by End of Month



Total Revenue vs Target



Total Transactions by Country, State and City

Select all

Canada

Mexico

USA

Select all

BC

CA

DF

Guerrero

Jalisco

OR

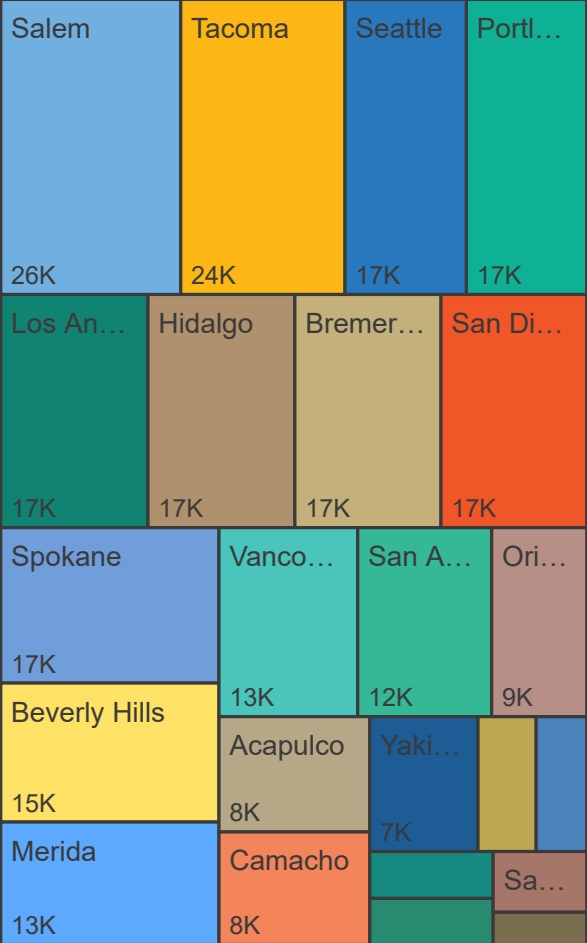
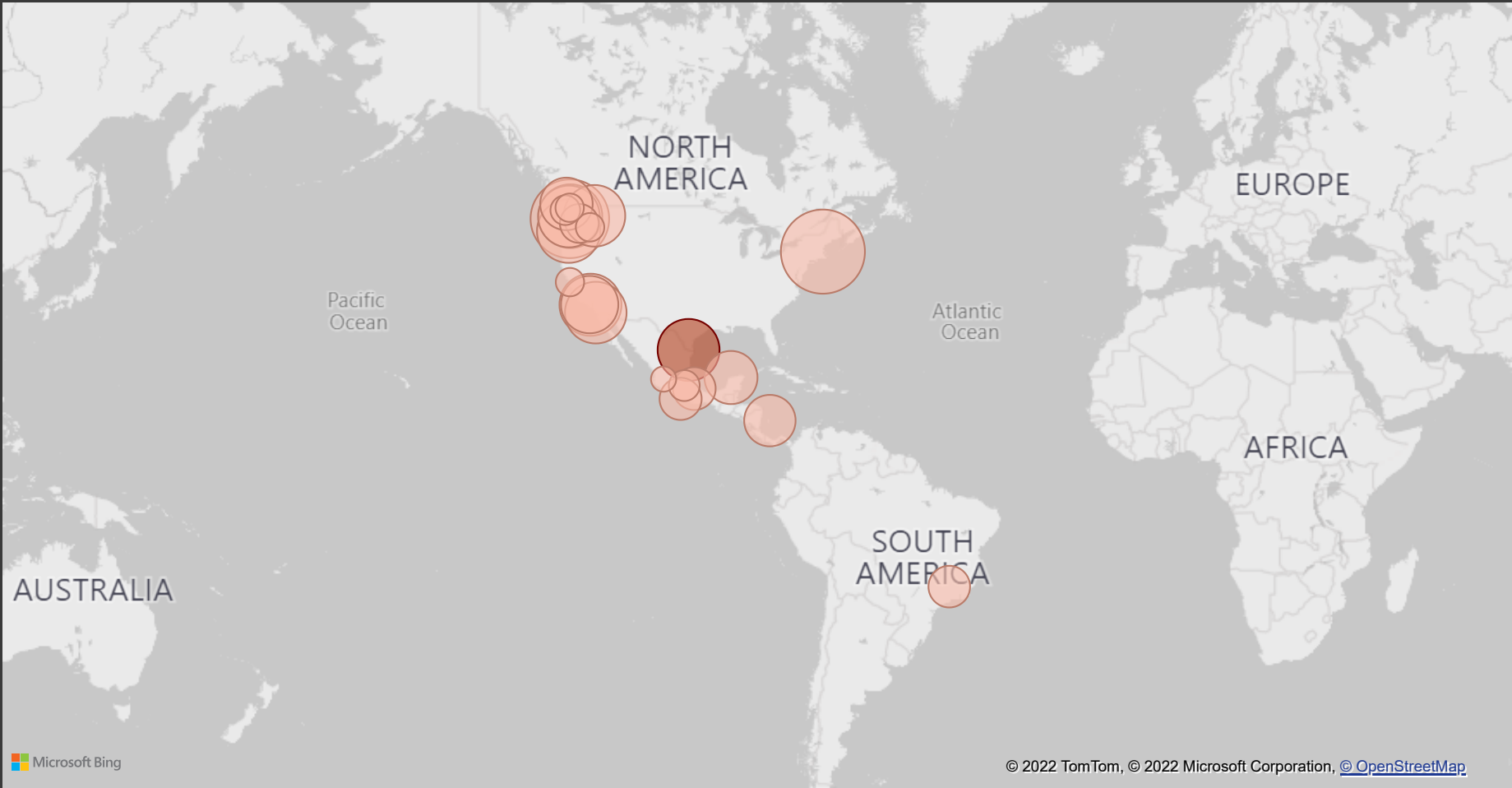
Veracruz

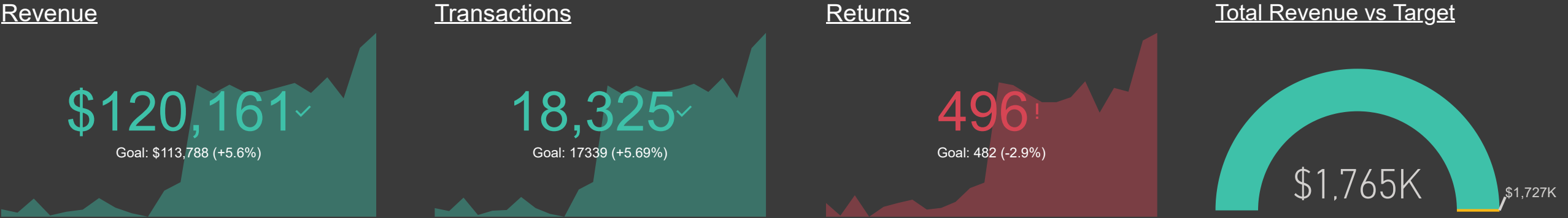
WA

Yucatan

Zacatecas

Total Transactions by City





Total Revenue by End of Month

